

Original Land Rover Technical Publications

OWNERS

INSTRUCTION MANUAL



The most comprehensive compulation of Land Rover factory information available by vehicle model ever released to the public.

Compiled on easy-to-use DVDs for fast and accurate technical referencing. Each DVD includes; parts publications, service publications, owner's handbook and all relative published information by Land Rover for each vehicle.

When applicable the DVDs will also include; audio and navigational handbooks, special service tool manuals, labor times, Testbook user manual, T4 diagnostic system user manual, on-board diagnostic handbook, electrical troubleshooting guide, pre-delivery inspection, sales brochure, accessories brochure and fitting instructions. All combined in one easy-to-use DVD set for your Land Rover.

LAND ROVER DISCOVERY STRIES II 1990 ORIGINAL TECHNICAL PUBLICAT

www.roversnorth.com/Land-Rover-Parts/56 for more information.

See

CUSTOM DESIGN YOUR DREAM INTERIOR



NEW DEFENDER ELITE MKII SEATS, SEE PAGE 55.

AVAILABLE THROUGH AUTHORISED FITTING CENTRES www.exmoortrimusa.com-

ROVER



About the cover: Off-Piste 1994, climbing the summit of Mt. Washington on glare ice.

Photo: Phil Berg

of Rovers North, Inc. Publisher: Mark Letorney Editor: Jeffrey Aronson Art Director: Thompson Smith Photography: Zack Griswold, Kevin Thomas King Websites/Branding: Graham Letorney Contributing Editor: Tiffany Pfeiffer ©2015 Rovers North, Inc. This publication is written for the enjoyment of Rovers North customers and may not be reproduced without the express written permission of Rovers North Inc. While we at Rovers North make every effort to ensure accuracy within these pages, we are not to be held liable for typos and or omissions.

Rovers Magazine is a publication

Please be advised that all prices are subject to change without notice.

Rovers North Inc.

1319 VT Route 128, Westford, Vermont 05494-9601, USA Sales: 1-800-403-7591 Tech Line: (802) 879-0032 Website: www.roversnorth.com Hours: Mon-Fri: 8:00 - 6:00 Sat: 8:30 - 12:30 EST Sightings submissions may be sent to our above address or email to sightings@roversnorth.com



the desert or gallivanting on a beach this winter, your Land Rover will get you there.

In February 1994, a 9-person Rovers North team with two Range Rover Classics and a Land Rover 110 completed the first and only unassisted winter ascent of Mt. Washington,



North America Market. Photo: Land Rover Media Centre

a 6,288 ft. peak with infamously severe weather and 200-mile view on a sunny day. To celebrate we contacted each of the team members to share their memories of this historic expedition.

Is New Hampshire too cold for you? Sean Reagan and Mittie Babette Roger took La Poderosa, their '95 NAS Defender 90, 2,600 miles round trip from Mexico to Guatemala. At times their paths crossed the route of the famous 1995 Camel Trophy Mundo Maya.

Photojournalist Nicholas Bratton competed in the famous Pacific Northwest Land Rover Club's Northwest Challenge last fall and shares the wonders of central Washington with us. This year's Challenge took competitors through dense evergreen forests, along windswept ridges and over 4,000-foot passes, over broken basalt moonscapes, and through the dusty steppe of central Washington-as he notes, "a paradise for Land Rover enthusiasts."

We drove an LR2 to this year's Mid Atlantic Rally, the long-running event of the Rovers Owners of Virginia, and basked in humid warmth, froze in snow flurries and enjoyed the spectacular farm and forest trails of western Virginia's Giles County. The autumn foliage colors and mountaintop views just added to the delight of the weekend.

This issue's regular columns will, we hope, give you some entertaining moments in between your Land Rover drives. Bill Burke has once again shared his off-road expertise in many parts of North America. We also wanted to celebrate Fabulously British activities in South Africa and Canada.

You don't have to tackle a mountain like Mt. Washington, with its record-setting 231 mph wind gusts, to enjoy adventures in your Land Rover. Parents will appreciate Kim Conolly's experiences camping with her two kids in Oregon in their Discovery's roof top tent.

These are exciting times for Land Rover, with the introduction of the new Discovery Sport this spring and the addition of the Td6 diesel engine for Range Rover and Range Rover Sport for the Fall 2015. Rovers Magazine will continue our coverage in our next issue.

Many enthusiasts have access to a heated garage-or a knowledgeable mechanic-and find the winter a perfect time to tackle those maintenance and/or upgrade jobs. As always, Rovers North presents many products to

help you get the most out of your Land Rover. We thank you for reading Rovers Magazine and for letting Rovers North be a part of your Land Rover experience.

Jeff Aronson Editor, Rovers Magazine



Our mission is to support all original Land Rover models that are no longer supported

by your local Land Rover franchise. We offer the entire range of Land Rover Genuine Parts direct from Land Rover UK, providing the highest quality parts and accessories at the best prices. In addition we offer our own line of parts called ProLine. Sourced from a variety of manufacturers, ProLine is our alternative when a Genuine Part is no longer available or a lower cost replacement is preferred. Visit our website www.roversnorth.com for a more complete view of our selection, or call us. All new parts and accessories sold by Rovers North are covered by our one year unlimited mileage warranty. We invite you to experience our knowledge, products and friendly service. Thank you for choosing Rovers North.



FABULOUSLY BRITISH



By Jeffrey Aronson Photography by Rickert Cloete

and Rovers serve many roles, but one of their most engaging is as wedding carriages. Dr. Marna Du Plessis married accountant Edward Turner in September 2014, in Lambert's Bay, South Africa, about 2.5 hours from Capetown. Her '78 Series III brought them to the Muisbosskerm, a most unique open air restaurant, for their special day. "The petrol cable did break, but it was fixed the day before and she behaved brilliantly on the wedding day," reported Marna. Congratulations to the Turners for their Fabulously British celebration!

Benoit Kirouac, Calgary, AL, has spent the best times of his 22 years with his father, Francois, in their Land Rovers. He wrote, "My most beloved memories are set in the noisiest environment mankind can endure. I can remember every single 4X4 trip I went on with my father and his old 1964 black Land Rover Series II-A. Just the two of us, trying to find our way through the uncharted lands of North America, in a vehicle that seemed to barely hold together. Fighting against the bottomless mud pits, the thick forests, the deceiving rivers and never ending swamps, with only pre-historic tools to save the day.

I can even remember once where we were knee deep in dirt and a big piece of wood used as a lever at the right place got us out of trouble. The name of his Land Rover was "Lucky" and there was a reason for it. Whatever circle of hell we seemed to be lost in, my father's best friend would always keep running and moving forward. It is a living legend known from the coast of Nova Scotia all the way to North Carolina. Never would it be torn apart by a raging stream or be crushed by doing a barrelroll on a rocky hill. His frame seemed to be built from titanium and his parts cemented together so nothing could bring them apart.

Baie geluk to Marna and Edward.

Now, once the trail was over and we were safe back home, you could be certain Lucky would break down on the way to the convenience store, but the mission was accomplished and he deserved his rest. He

could be tracked anywhere just by following the oil stains he left behind him after a tremendous victory over nature. Nowadays, my father's health does not allow him to go off on adventures anymore, but he made sure the legend would be kept alive. He passed Lucky to my step-brother so he would remain in the family. One day, I will have my own Land Rover, and hopefully I will be able to create a new legend with my son."

In both English and French, this is Fabulously British.

Product Features Articles

34-35	Hella Optilux LED Work Lights, Wiper Blades Defender Body Armor, Mud Flaps
36-37	Defender Front Trim, Windscreens, KBX
38-41	Chassis and Replacement Parts
42-43	Bulkhead, Floorboard, Waxoyl, Bonnet Blackout Kits, Tire Covers
44-46	Wheels, Lug Nuts, Hub Caps
47	Side and Folding Steps
48-49	Seat Belts
50-51	Safety Devices, Front Runner
52-61	Exmoor Trim Series Interior, Defender Interior, Rear Seats, Headliners, Defender AC Kits, Molded Mats, Carpet Sets, Floor Mats
62-63	Discovery II Front Seats, Seat Covers
64-65	Land Rover Accessories, Cubby Boxes
66-67	Engine Belts, Tools
68-69	Discovery II Trim, Window Regulators
70–71	Rock Sliders, Diff Guards, Front and Rear Bumpers, Extreme Off–Road Gear
72-76	Suspension, Shocks, Springs
77-80	Towing, Replacement Lights, Lamps

Technical Info & Parts Listings

81	Mirrors, Lighters, Speedo Cables
82-83	Clutch, Drum Brakes, Master Cylinder
84-85	Dise Brakes, Brake Lines
87-93	Maintenance Parts
96-97	Raised Air Intakes, Recovery Gear, Lamp Guards, Rear Access Ladders

2Fabulously British28Letters to the Editor30Behind The Steering Wheel
Jeffrey Aronson32Burke's Corner
Bill Burke94–95Sightings









Mundo Maya `14 Story by: Mittie Babette Roger Photos: Sean Reagan and Mittie Babette Roger

First & Only *Text: Jeffrey Aronson Photos: Phil Berg*

4

10

18

ent Tri

Tent Triumphant Text & photos: Kim Conolly


MAR-Dirty Dancing Text & Photos: Jeffrey Aronson

20

25 Years of NW Challenge Text and photos by Nicholas Bratton

24

Background: First & Only to Winter Summit of Mt. Washington Auto Road, story on page 10. Photo: Phil Berg



[Mittie Babette Roger left her native Louisiana for San Miguel de Allende, Mexico, where she chronicles her creative life through her blog and website. Sean Reagan explores life in Latin America from multiple perspectives, ranging from Washington, DC, to his home in Mexico. –ed.]

11BDF

URBO INTERCOCLE

ur friends in San Miguel de Allende, our home in south-central Mexico, named our '95 NAS Defender 90, "La Poderosa," or, "The Powerful." The rather stock Land Rover remains beautifully simple, with a no-nonsense approach to getting there. It became the perfect vehicle for our thousands of miles of travel to Guatemala.

DIESEL

It took 870 miles to reach the border at Taisman, Chiapas, Mexico and cross into Guatemala at San Marcos. The no-man's land between the two nations, where we complete our paperwork, feels chaotic. Engulfed first by paperwork facilitators and then by torrential rains, Guatemala issues us a 90-day tourist pass. Exhilarated, we drive for the coast to catch the sunset in playa Tilapita.

Next came a 7,500-foot climb from sea level, winding into the foggy western highlands. Epic views appear around every hairpin turn we take in first and second gear. The crops around us change from plantains to corn and beans.

We pass through Quetzaltenango (the indigenous capital), Lake Atitlan, Antigua (the Guatemalan capital during Spanish colonization), and Chichicastenango—a gorgeous cradle of Mayan culture. We relish



TULUL Q'EQCHI

HISEG

C928BC



in the mountain villages and farmlands between towns. We give rides to several farmers and their families over the three weeks—the women dressed in colorful huipils, traditional embroidered blouses. Sean especially enjoyed giving a ride to Mr. Camilo Garcia, a Mayan farmer who climbed aboard in the rain, scythe in hand.

Leaving the misty mountains, we took RN15 to Uspantán, where we met Werner. While I explored the hot cocoa and atole (warm rice milk) in the central market area, Werner tells us he has "a couple of these vehicles," just around the corner. To our surprise, he showed us a '53 Series I and a highly modified '73 Series III, which he uses for competition in off-road meets. From Werner, we learn of a mechanic in the nearby city of Cobán, who specializes in Land Rovers. The road is not completely paved, so the last slow and careful kilometers drag on as we wind through the mountains on a landslide-prone dirt road. In Cobán, we find the Los Chepes garage, a third-generation Land Rover garage run by Lotario Viduarre and his son. A source of know-how and parts for Central American Rover owners, his garage became the resting place of many a Series—a treasure trove of hard-to-find parts.

From Cobán, we take the road less traveled toward the northern jungles of Petén and the Tikal biosphere. The route had some surprises in store for us. An hour beyond Chisec, Verpaz, we find ourselves





pinned between two barricades of farmers protesting Guatemala's recent laws requiring farmers to certify their corn seeds with the government.

We spend the first day simply observing the peaceful protest. No traffic has been allowed through and a long line of vehicles, including 16-wheelers and local merchants carrying milk and other perishables, waits for permission to pass. Despite this, the situation remains calm until the evening. Noticing the crowd getting rowdier in preparation for a long night of protest, we seek refuge in an area where we camp and make use of a camp stove after a long day without food. We could hear the protesters yelling and chanting through the night.

The next morning, with dwindling resources and no access to a bank or store, we decide to negotiate with the protesters; we'll docu-

ment their battle in exchange for safe passage. We met the leaders at the blockade, made our pitch and received an affirmative vote. The "Five Village Leaders" signed and stamped a document requesting fellow protesters to let us continue north between Raxruha to Sayaxche. At the next roadblock the leaders read the document aloud in Spanish and in Quechi, the local dialect; a representative jumped in the back to escort us through the final roadblock of branches, rocks and burning tires.

We arrive in Tikal exhausted, but the archaeological site restores our energy. Spectacular temples that peek above the jungle canopy serve to remind us that this rainforest metropolis was once one of the most powerful city-states of the Mayan empire. Six large pyramids dominate the site; the most notable of these is the Temple of the Great Jaguar, a 154-foot high funerary dedicated to the city's last ruler.

AMEL AROPHY O

MM95

The 1995 Camel Trophy Mundo Maya traveled through here in its efforts to maintain this heritage.

From there, the road home cuts through northwestern Belize toward Chetumal, Mexico. We cross the Guatemala-Belizean border around 5pm. It's an easy crossing-no papers, just a stamp in Sean's passport granting us 24 hours to reach Mexico. We drive through

the night, smelling the salty air as we near the coast. Climbing back up to 6,300 feet, the clutch fluid begins to leak fairly heavily onto Sean's left shoe-posing a problem when we realize the hood release cable is broken. As the shifting felt tighter, Sean created an alternate hood-popping procedure to top off the clutch and get us home.

GT

La Poderosa covered the 2,641 miles with grace, but having motor oil and clutch fluid was the key to her success. In San Miguel,



[Mittie Roger loved her trip to Guatemala, but here are excerpts from her "7 Things Not to Do in Guatemala" blog post -ed.]

1.Don't use hustlers at the border to change money or complete paperwork.

It's tempting as a border approaches to want to ask for help,

especially in developing nations. However, the folks poised at the border to help you make the transition often have an agenda of their own. Taking advantage of bewildered border-crossers is what they do.

2. Just don't go to

Guatemala City. Guatemala City, the country's capital, is notoriously violent and dangerous. If nothing more, petty theft lies around every corner.

TZULUL O'EQCH

CHISED.

We suggest avoiding it altogether...

3. Avoid the middleman in commerce.

Currently, one of Guatemala's social problems stems from vendors price-gouging the farmers, fisherman and creators of artisanal goods. We recommend going to the source-choosing to buy directly from markets where fishermen, farmers and workers can sell their own goods.

4. Don't fear the police.

Guatemala has a wonderful police department dedicated to tourists, called Politur. They were kind, helpful and went out of their way to direct and assist us, without ever asking for anything in return.

5. Don't assume there is a bank on every corner (or in every town).

Banks are only in larger towns, and while ATMs are readily accessible, they are old... We were pleasantly surprised by how many medium-sized towns had a Banco Azteca (also called Elektra), which changes dollars, euros or pesos.

6. Don't expect good coffee (despite the region being one of the best in the world for it).

Despite being one of the greatest regions in the world for coffee, most of it is exported. Most people drink instant coffee. Gourmet coffee houses are around, but will be advertised as such and (generally) cater to foreigners.

7. Don't drive at night.

Start and end early, especially when overlanding. There is less risk for crime during daylight hours-besides, dangerous road conditions only become more dangerous after dark.

[To see the complete blog post, visit: https://mittie-roger.squarespace.com]



[Mark] aired down the tires very low, and showed the deft use of the throttle and clutch, all through the sensations he got through his hands, eyes and the seat of his pants. Today's electronics would not have worked as well as those drivers did.

-Phil Berg

FIRST & ONLY

By Jeffrey Aronson Photography by Phil Berg



wenty-one years ago on February 1, 1994, a Rovers North team of two Range Rover Classics and a Defender 110 successfully drove up New Hampshire's fabled Mt. Washington. It took seven hours to ascend the narrow 8-mile road in temperatures well below zero, with -70 degree wind chills.

It remains the first and only. No other team has completed a winter ascent without assistance from a Snow Cat. *Car and Driver* chronicled it in May 1994, and the story also appeared in *Land Rover Owner International*, as well as in the then *Rovers North News*.

Unlike promotional events in new vehicles, these Land Rovers had served as daily workhorses at Rovers North's Driving School. The event vehicles consisted of two 1988 3.5L V8 Range Rovers, each having over 100,000 miles and a 1985 3.5L V8 Land Rover 110 Station Wagon.

The team consisted of Rovers North's Mark and Andrea Letorney and then-staff members Lanny Clark, Mike Hopwood, Charlie Haigh and Randy Botala. Rounding out the group were journalists Phil Berg, Jim Allen and Harald Pietschmann. This twenty-first anniversary seemed a good time to interview each of them and share their recollections. Lanny Clark Lanny Clark Restorations, Colchester, VT



"Why did we choose Mt Washington? I knew the person who ran the Mt. Washington Hill Climb for sports cars, and through him, got

the ok to try the winter climb. The idea had the aspect of extreme sports that I liked and it was only a few hours away.

Mike [Hopwood] and I really researched and planned for this. We knew we had to be ready for anything, from a car fire to accidents. We made several scouting trips to determine weather patterns. One time we drove up in a fog so thick that we couldn't see the weather observatory at the top, which was directly in front of us. We had to drive with the windows down just to see the road. The weather would determine everything. The winds on Mt. Washington are so strong they could blow a car door of its hinges!

We tried out techniques on Vermont's Smugglers Notch [a road closed every winter due to 10-15 ft snow drifts –ed.], experimenting with sand ladders and ground anchors like the Pull Pal. In the end, we determined the best method would be to ride on top of the snow pack—which would range from 20 feet to bare ground where the winds blew off the snow.

We realized the whole idea would be to go against gravity and the restrictions of the snow. We'd need to get enough power to the wheels to get traction, but not so much that spinning tires would break through the snow. Worse yet, if the Rover did break through in that cold, it would freeze in place. When we did break through we'd have to winch quickly and drive carefully to return to the top of the snow pack.

The entire day was very hard. What I remember most was sweating my ass off! Then, at a lunch break, I took my coat off and got an ice cream headache from the cold. I could have taken a nap."

Mike Hopwood The 4x4 Center, Williston, VT

I must have gone over to Mt Washington four

times before the actual climb, testing out techniques and conditions. One time I remember sinking up to the axles, breaking a winch line in the cold, dark and wet conditions. On



another trip I rode to the top with the Weather Observatory's Snow Cat checking snow depths along the way. I actually had more difficulty with the pre-running and testing than with the actual event!

Riding on top of the snow crust was a technique we were all aware of, and it became pretty clear that was the only way to get up the mountain. The most dramatic, if not the most difficult, was the final 100 yards. Because of the ice we had to chain up and trust in their traction. If the vehicle started to slide you'd be pitched into oblivion.

While it took 7 hours to get up, it took just over an hour to get down. We followed our tracks back down and the packed snow helped us get decent traction. We needed to pay attention to stay in our tracks.

I'm ready to do this again. Maybe in the coming year or two there might be an opportunity."







It was my first time being so friggin cold! Because my camera gear had to be kept at the same temperature as the outdoors, we had to keep the windows down in the Range Rover all day.

-Harald Pietschmann



Howie Wemyss General Manager, Mt Washington Auto Road

"I was here when Rovers North undertook their winter drive up the mountain. No one else had tried it until last winter, when we received a request from the Top Gear crew who wanted to drive up in a Subaru. We told them the car wouldn't make it once it left the groomed part of the road; sure enough, once they hit deep snow they were doomed. They didn't make

it all the way up and their trip was completed with "a fair amount of smoke and mirrors," as they said. Someone had told the Top Gear crew of the Rovers North success. To date no one else has accomplished it."



Charlie Haigh

Asst. Parts Manager, Berglund Luxury Auto, Roanoke, VA

"I had been on the pre-runs with Mike and Lanny and I rode with Lanny in one Range Rover. I spent a lot of time outside of the car pushing away snow, hauling winch cable and resetting the Pull

Pal. The first vehicle would set the ground anchor and the last one would bring it with them for the next run. We spent a lot of time walking back and forth. We were dressed for it, so even though the air temperatures fell to -20 F, it wasn't that bad.

We had no mechanical breakdowns. Once we started off we didn't turn off the Range Rovers all day; they don't burn that much fuel when idling or off-road. And we ran the original style and brand tires—BF Goodrich and Michelins, reduced to 12 psi. They were great all-purpose tires and had a great surface grip."

Phil Berg

Former editor of AutoWeek, senior editor, Car and Driver, now a journalist and author in S. Lyon, MI



"I remember with fondness the trip I took with the crew. That trip came about after I had participated in a winter trek through Canada's North-

west Territories. While in the Canadian Arctic, we drove mostly on snow covered roads in -50 F conditions. But driving through snowdrifts on Mt. Washington was an entirely new experience for me. It felt the same as trying to drive up a ski slope.

You must remember that this came before electronic aids; it was all driver skill. Mark [Letorney] was in a Land Rover 110. He aired down the tires very low, and showed the deft use of the throttle and clutch, all through the sensations he got through his hands, eyes and the seat of his pants. Today's electronics would not have worked as well as those drivers did.

I've been to the engineering centers of GM and Ford. When engineers are in a wind tunnel, they still use their fingers to determine airflow, rather than electronic sensors. I think the same thing held true on two feet of snow with ice underneath. The sensitivity of the fingers surely outstripped anything that electronic sensors might have—the team drivers could do all that with their fingers and feet.

I'm pretty sure today's vehicles would break through the ice and snow! No matter how far vehicles have advanced today, I'm not certain they could match what the Range Rover Classics and Land Rover 110 did. This was way beyond what test drives in new Land Rovers have done for me. It still boggles my mind that we could drive up there with tires, without chains until we got to the last ice-covered 100 feet. At the summit, I slipped and fell down towards a cliff and I could not stop the slide! Once you walked around up there, you realized how dangerous it might be. I don't think we could top that drive today!"

Harald Pietschmann

Trail leader now in La Paz, Baja Mexico, former US correspondent for the German magazine Off Road



"I had met Mike Hopwood at a Rubicon Run; he was the best driver I had ever seen there. When he called me about this adventure, I knew I would be

in good hands. I flew in from Los Angeles to find my luggage had not arrived, so I had to borrow and buy winter clothing.



Phil Berg has chronicled the fabulous buildings erected by car collectors in Ultimate Garages book series.











It was my first time being so friggin cold! Because my camera gear had to be kept at the same temperature as the outdoors, we had to keep the windows down in the Range Rover all day. The angles of the ascent were quite scary and everything was slippery. Most of the time we drove with a light foot, or winched really carefully to keep us on top of the snow. I was impressed as to how the Weather Observatory building at the summit had to be chained down!"

Jim Allen

Journalist for LROI, Four-Wheeler, JP Magazine, author, now living in Cloverdale, OH

"I remember it was butt-frickin' cold! My camera's batteries kept dying because of the cold and I'd have to switch them out constantly. The motor drive kept tearing up the film because of the cold.



1 had to take my gloves off and 1 remember that in a minute 1 could feel frostbite coming on!

I'd never driven anything over 8 feet of snow. Frankly, I hadn't thought it was possible. Mark was insistent upon doing it with as stock a vehicle as possible. We made several abortive attempts, but on the actual day we went we had few problems. We couldn't drive through the same tracks as the preceding Rover, but sometimes the trails was too narrow and we had no choice.

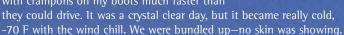
The view was so spectacular that I can close my eyes and still see it. There have been times off-roading in the Rockies I've experienced amazing scenes, but because Mt. Washington is the tallest peak in the region, the view was overwhelming!





Andrea Letorney Co-founder, Rovers North

"I remember it was incredibly well orchestrated, like a choreographed dance. We had very skilled drivers, going about a mile an hour, so it was fun to watch. I was walking with crampons on my boots much faster than



I walked up because I loved to hike; I wanted to watch rather than sit and be enclosed. And the driving was quite different than the mud and flat ground at Solihull where I earned my Land Rover Instructor certification. I had wanted to hike down, too, but as it got colder and dark, Mike instructed me to get into the Range Rover; the conditions were getting worse and that made time very important.

We had to trust and work with each other—no arguing, no second guessing. There was genuine danger. The conditions were brutal even our water bottles were freezing—and we needed to work together to accomplish this. As a company, we had done standard team building; this was team building on steroids." One assumed we would be traveling up a snow covered mountain road. However, the fierce winds had sculpted the snow to the contour of the mountain side, in many

places completely eliminating any trace of a road. The snow was so deep it was hard to tell if there was actually a road beneath us or just snow carved flat onto the side of the mountain by the snow cat.



View additional photos and original articles of the Mt. Washington Expedition.

ROVER

www.roversnorth.com/info/16



an an an Alexandra and a substantial and a substantial sector of the sector

Mark Letorney Co-founder, Rovers North

Looking back, I remember the possibility of a winter summit was Lanny's idea. Lanny, Randy, Michael, Andrea and myself had recently been trained and certified as driving instructors by the masters at Land Rover UK. Andrea being the first ever Land



Rover certified woman instructor. We wanted to create national attention for our driving school. Lanny was convinced that if the weather got really warm, then suddenly dropped below zero it would create a hard layer of frozen snow (piste) that could make it possible to drive on top of the snow without breaking through.

Michael jumped at the challenge and worked tirelessly at preparing our equipment and Range Rovers for the event. From the start we all agreed it was important to keep all the vehicles as stock as possible.

We spent countless hours training mired in deep snow. We practiced on Mt. Mansfield, Vermont's highest peak, where the steep "Smuggler's Notch" road is left unplowed all winter. We developed and perfected some very unintuitive, yet very effective, driving and winching techniques for deep snow.

Michael was big on everything being tested to its limits and pushed our sponsors particularly Warn and Pull-Pal to improve their products. Warn fitted extra heavy clutches

> and brakes to our winches. We ran 4 modified Warn winches;

one on the front of each vehicle and one rear mounted unit on the lead Range Rover. Winching long distances in deep snow proved very challenging. It was such a strain on the Pull-Pals we had to reinforce their shafts with heavy angle iron to prevent their destruction.

Another winching challenge we faced was when the vehicle briefly gain traction it would foul the slack cable in the drum. This would require us to immediately stop winching, or risk crimping the cable as it came back under load. So we developed these buddy lines. We attached a length of nylon rope at a point along the winch cable. This was managed by someone well off to the side but ahead of the vehicle. As soon as the winch cable went slack they would pull it tight again using this line. This allowed vehicle to progress uninterrupted. I remember it taking a lot of effort to dig out the Pull-Pal after the third vehicle used it.

I was the third vehicle, the support 110 with the extra weight. We started our accent very early at first light to take advantage of the snow texture at dawn. Plus we were concerned about being able to complete the entire climb in one day.

The Mountain Road Company was also very concerned and having second thoughts. Our first planned attempt was scrubbed because of rescue efforts to recover a climber who had perished on the mountain the day before. No one gave us much chance for success so they were not excited about dealing with two disasters in a row. But we were ready.

The Range Rovers' Michelins were aired down to 10-12 psi and both vehicles got up on the piste almost immediately in the early light, but I could not get the 110, with its extra weight, to run atop the crust. Fortunately Harald Pietschmann had a lot of experience in

> desert expeditions and convinced me to drop the big Michelins down to 8 psi and up on the piste 1 went.

All was well for the first mile until we rounded the mountain into the full effect of a glowing sunny morning. The sun's effect on the snow's surface was instantaneous. We sank immediately and began the long periods of winch recovery.

We were fortunate to have a young Vermont start up clothing company Denali as a sponsor. They built us excellent inner and outer wear pants, fleeces and jackets that that ventilated and stayed warm in sub zero weather. We could not rely on our vehicles for comfort as their windows were usually down and we were constantly in and out of them. This was really grueling work, fortunately we were all in top physical condition. I kept our drinking water in an insulated cooler to prevent it from freezing.

The only time I had concern for our safety was when I saw the last steep stretch to the summit. I clearly remember seeing myself in the smooth black ice the wind had polished. Pewag was our [Driving School's] chain sponsor and had supplied the Range Rovers with their latest snow and ice chains, but had none for the 110. All I had was a set Randy lent me that he used for snowplowing with his 109. Fortunately my borrowed chains performed flawlessly.

The weather crew was relieved to see us arrive. They gave us a hearty welcome and a tour of their facility they man in two week shifts. The weather station was more like a bunker than a building built into the side of the mountaintop. We arrived on one of the few sunny days they experience during the year. The view from the observation window was clear all the way over the White Mountains of New Hampshire, over the Green Mountains of Vermont, across Lake Champlain and finally ending with a panoramic view of the Adirondack Mountains of New York. It was exhilarating to be there, to have

actually made it to the top.

GGINNE

BAN

L-R: Randy Botala, Mark Letorney, Charlie Haigh, Andrea Letorney, Lanny Clark and Mike Hopwood. hen camping with little people, we have found adding a roof top tent to our '98 Discovery has made us very loved parents. We reasoned that a tent would save us space, set up time and increase our comfort on the trail. In the Pacific Northwest, protection from predators of the African savannah seemed less likely. After months of planning and several scheduling bumps, 1 drove to Bend, Oregon and bought my husband, Jason, a rooftop tent for his 40th birthday. We would enter summer adventures in our Land Rover with cushier accommodations.

For our first camping trip over Memorial Day weekend we traveled 1/16th of a mile to the meadow below the house, thus avoiding the Memorial Weekend crowds expected at our regional parks. Jason and Colin spent the weekend tinkering with the tent. Colin brought out his

inner Tarzan, swinging from the Baja rack into the tent through its various doors and windows. Caroline and I enjoyed hot showers and food at the house and the nice campfire outside. That evening we all piled into our new roof top digs. On Monday morning we began to disassemble the tent—that's when the first complications arose.

The Disco no longer fit in the garage with the tent installed on top of the roof rack (and the OME 2" suspension lift to handle the extra weight). With its suspension lift installed, it had just squeaked in on first arrival home. What's happened? Folded down with bedding inside, the tent has suddenly become 2" too high to roll into the garage—and at 172 lbs, the tent also proved too heavy to lift off the Disco! Rover Girl knows her limits, and help or no, she's not lifting that tent. Thus the two engineers, one little and one big, commenced designing and

0

Triumphant

building a rolling frame for the tent to rest on. The new frame and jack bolt arrangement slides out of the garage, encircling the Discovery. The tent is then jacked up off the roof rack, and after the rig pulls out from under it, lowered down to fit through the garage door. Voilà! And drat, my garage parking space has disappeared. Some family members declare the tent has taken its rightful place, but I will miss my "out of the rain" place this winter.

Our next test came over Father's Day weekend when we headed east over the Cascade Mountains to Clear Lake. Shortly after we set up camp, the neighbors from youknow-where took over the adjacent site. Fortunately, we had dropped our erect/take down time from 40 to 10 minutes. Later that summer we headed for the Metolius River, famous for its fly fishing. We scored a prime riverfront spot and enjoyed a restful week-

end watching other people fish while we hiked to the local hatchery and fed the juvenile trout. Trekking home we entered the tiny western-style town of Sisters, Oregon and hit the bakery for one of their famous pine cone donuts. The kids eyed the donuts; the men of Sisters ogled the roof top tent. Continued on page 86





[Kim and Jason Conolly live in the foothills of the Oregon Coast mountain range with their two children. Faith, family, nature, books, coffee, chocolate, and dirt (in her garden) are some of her favorite things. After stints with a major publisher and the US Forest Service she's working on book projects for children -ed.]





small ax, water filter, rope, dishes, etc. Coolant and oil 5 gallon tote filled with dry goods and food Coleman Extreme Cooler filled with 5 days of food (utilizing ice frozen in blocks in quart milk cartons) Two 5 gallon water jugs 2 REI hiker chairs (for kids) 2 adult camp chairs 90% Sun shade cloth

On the Deck:

4 duffel bags/3 pillows (Colin leaves his pillow home, as he likes to rough it.) ALPS fold-up camp table

In the Rear Door Glass:

Emergency First Aid Kit, stowed for visibility and immediate access

Kim Conolly's Packing List for one 5-7 day excursion with kids



On the BAJA Rack:

4 Person Roof Top Tent 5 Gallon Milspec Gas (reserve fuel) 5 Gallon Milspec Water Jug (reserve water) Black Rubbermaid Bin for Garbage/Dirty Clothes

Inside the Rig:

2 adults and 2 kids VHF Ham Radio Books on CD Navigation/communication computer (with complete electronic copies of the Disco service manuals) DeLorme Gazeteer Map Book under the passenger floor mat

OBDC Diagnostic tool and electrical meter Hand Tools, including mechanical and electrical tools and small parts

Water bottles for each passenger (most with "sippy" type lids for convenience on rough trail)

At the Kids Feet:

2 Outdoor Emergency Survival Kits Portable HF Ham Radio and wire antennas

for evening recreation and emergency communication Pulaski

- Shovel
- 2 Leveling blocks
- Fire extinguisher
- Journals and writing supplies

Below the Deck:


5 gallon tote filled with gas stove, fuel,











Text and photography by Jeffrey Aronson

wenty-eight years ago, the song "The Time of Your Life" closed out the movie Dirty Dancing. That song (along with all the hits that ran through the movie) kept running through my head during the October weekend of the Mid-Atlantic Rally, organized annually by the Rovers Owners of Virginia (ROAV). The MAR took place at the Wheatland Farm, just a few miles from The Mountain Lake Lodge, the locale for much of the film. Indeed, the 2014 edition of this iconic event provided me with the time of my life and plenty of moves by Land Rovers on the trails.

Wheatland Farm covers 700 acres on either side of Route 460; 100 acres that served as the campground and MAR headquarters and 600 acres that abut the Jefferson National Forest. Sam Moore's father bought the property in 1966. Since then he's continued it as a working farm [General Jeb Stuart's family once owned the farmhouse], with a portion set aside as the Wheatland EcoPark, a public-private partnership to encourage sustainable business development to Giles County. Sam said, "I'm very pleased that ROAV has brought MAR to the farm. It has such a wide range of opportunities for off-roading. It's really gone quite well!"

I joined enthusiasts from several states, gawking at the mountain views from the adjacent hillside that served as the event headquarters and campground. John Esser, Clifton, VA, drove his '97 Defender 90 SW [plaque #53] 6 hours and enjoyed, "The beauty of mountains we saw across the road, which changed every sunrise and sunset with the mist and foliage." The MAR organizing crew-Bob Steele, David Short, Chuck Yarborough, Mike and Nancy McCaig, Mike and Cyndy Boggs ("and Michael T. Boggs and his chainsaw")-worked many weekends to carve new trails out of the muddy paths, steep rocky hillsides, fields and forests of Wheatland Farm. David Short noted, "Our greatest challenge for MAR had been to find a longer-term home for the event, and we're thrilled that the hard work of creating trails will pay off for future MARs." The hard-fought charting and clearing of trails paid off in a thoroughly-entertaining weekend. MAR offered off-roading from green lanes around the cattle fields, to forest glades, to hilly, rock-strewn paths that sent winches whirring out cable and line.

As I didn't have the time to drive my Series II-A the requisite 1,000 miles from Maine to Virginia, I flew into Richmond, VA, where Jon Norton of Land Rover Richmond met me at the airport with a loaner LR2. The drive from the coastal plains to the hills by Charlottesville, through the Blue Ridge and Alleghany Mountains, offered spectacular scenes,



even from an interstate. Plugging the address of my chain motel into the LR2's navigation system, it brought me flawlessly to the entrance, 235 miles from Richmond. It worked much better than the system utilized by United Airlines, which lost my bag filled with the warm clothing required by the 40 degree mornings. United claimed it "could not locate" the motel—actually telling the motel clerk, "There's no such address." (She urged United to give it the old Virginia Tech Hokies try and they found it 24 hours later.)

As I approached Wheatland Farms, the navigation system warned me that it could offer no assistance, but the "MAR" signs on Rte. 460 caught my eye. You entered a dirt path that headed up a steep hill, with several terraced areas offering campsites, each with a spectacular view. A large tent served as the event headquarters, the dining area for Saturday night's dinner and most entertaining auction; should MC David Short decide to leave his career as an emergency systems adviser and firefighter, television should come calling him as a game show host.

While the LR2 clambered up the slippery grassy hillsides with aplomb, I had promised Land Rover Richmond not to take it out on the trails. (I did, however, run up and down the hills gleefully!) So I hitched a ride with ROAV president Bob Steele in his '95 Range Rover Classic, complete with lockers and purpose-mounted laptop with trail maps. Friday's weather had turned cold and rainy, so the forest trails that ran between the cattle fields were exceptionally slippery; it took his lockers to move us back off a steeply crowned trail.

The first morning I arrived in the LR2 to find that an RV had slid on the slippery, hilly path when trying to leave the campsite. Randy McMullan, Robensonia, PA, had driven it down, while his son Lyle followed in his bare-bones Series II-A. As the RV blocked the one access path, several Land Rovers had sprung into action to first pull the RV gently out of the woods, and then forward out of the field and onto the main road. The range of trailers, "Tent Mahals," and pop-ups that housed the 100 attendees ran the gamut from bespoke to elementary. I shamelessly cadged breakfasts each morning, just by performing my best "starving writer" routine.

The weekend included a trek up some 4,000 feet of fire road tracks that took the convoy past a fall foliage palette of stunning colors and eventually, to an abandoned forest fire watch tower with a spectacular view of 30-40 miles of the Virginia-West Virginia border. By the time we reached the summit, we ran into snow flurries. A second trek of a few hours, this time in Mike and Cyndy Boggs' '93 NAS Defender 110, took me up narrow forest trails that eventually led across the state line into West Virginia. To pop out of the woods, seeing only old growth trees, and suddenly come across rural homes, to a paved road, and find yourself about 35 miles from the MAR campsite, was rather impressive.

The weather alternated between drizzle and sunshine; that assured some nice water crossing and mud holes that kept the winch kits open and active. It also meant that once you ascended up the mountainsides, you got to descend down rock-strewn trails carved through the forests. I jumped in and

> CAUTION COWS HAVE RIGHT-OF-WAY




out of a wide variety of Land Rovers. Their range ran from Series II-A's to Defenders, Discoverys to Range Rovers; it was equaled only by the generational range of participants. The little kids running around the fields had as much fun as the older kids driving their Land Rovers throughout the mountains.

Mike McCaig offered his Penlan Farm in Crozier, VA, for the first MARs from 1994-98. When the event attendance exploded to 400, it moved to larger venues in eastern Virginia. After 20 years, it's a smaller event, but the Wheatland Farm site promises a healthy future for this veteran rally. Bob Steele remembered, "I saw my first Defender in person at the '96 MAR. We're seeking to grow this event so that we can appeal to enthusiasts of all the Land Rover models."

Fueling up the LR2 for its trip back to Richmond, I stepped inside the local convenience store to pay. The clerk looked at my Rovers North shirt and said, "Are you with the Land Rover group? We saw them everywhere. Y'all come back now." Maybe Virginia's marketing slogan needs to change to "Virginia is for Rovers." Set aside the first weekend in October for this spectacular locale. Trust me, you'll have the time of your life.

For more information on Wheatland EcoPark, see http://www.wheatlandecopark.com. For travel information on Giles County, see http://www.gilescountry.org.





Land Rover Richmond

By Jeffrey Aronson



Matt Bigelow, the General Manager of Land Rover Richmond, proudly proclaimed he's a "Buffalo native and a huge Bills and Sabres fan." Still, with 6 feet of snow falling last November, he might be happy that he made the move to Virginia.

After graduating from Canisius College with a degree in political science, Matt spent a decade as a fundraiser for nonprofits. In 2002, he bought a '98 Discovery and later gave it to his daughter as her college vehicle. By February 2003, he changed careers and began working at Land Rover Richmond. And yes, the Discovery is still in the family.

Matt evinces a genuine enthusiasm for the marque. "I have a real love of Land Rovers," he said, "which is why I decided to change paths and start working here. I really love the history, the heritage and tradition of Land Rover. It was fun to start here and is still fun to work here." He's enjoyed his contacts with the Rover Owners of Virginia and the dealership supports the club and the Mid-Atlantic Rally.

LAND-



It doesn't take long in conversation with Matt to understand why he says, "I really have a great crew." I couldn't meet everyone, but Parts Manager Herb Bailey, Sales Guide Johnny Cates and Detail Manager Jon Norton demonstrated they really know and like their Land Rovers. As

Matt noted, "Land Rover is quite unique. It's a 'story' brand that transcends all socio-economic boundaries."

Land Rover Richmond recently underwent renovations that moved it away from the '90s L.L. Bean/Orvis hunting lodge look to a more contemporary design. In becoming more urban and sleek it has not forgotten its roots—an "adventure center" wall still features off-roading DVDs, and a "heritage wall" visually outlines the family history all enthusiasts love to see and know by heart. Another wall houses a full range of outdoor Green Oval clothing, and outside the modest-sized sales building, the first-ever Land Rover Centre off-road course still stands ready to thrill new Land Rover customers and entertain veteran owners.

A plaque on the wall from Land Rover North America celebrates the awarding of the franchise in October 1988; that's just a year after the first national dealer event. Twenty-seven years later, it's evidently still enjoyable to be a big part of the Land Rover community in Virginia.



Text and photography by Nicholas Bratton

anting from the scramble up a steep hill, I pause to catch my breath and take stock. Winch rope in one hand, tree strap in the other, three pounds of cloying mud glommed to each shoe, and a couple of stuck Rovers below-the Northwest Challenge had lived up to its name. As teammate Lar Malleis crested the hill, his smile mirrored my own. This was what we had come for.

A gathering of Land Rover enthusiasts from British Columbia to

Oregon, the 25th year of the Northwest Challenge combined off-road driving, navigation, problem solving, mechanical knowledge

and special tasks. As usual, this edition featured varied terrain, demanding tasks, and sunny skies over the three days of competition. Given the organizational complexities, hosting alternates between the Pacific Coast Rover Club and Rover Landers of British Columbia; the venue changes among BC, WA and OR. The PCRC's Mike Bach ran this year's event. Assisted by a team of dedicated volunteers, he ensured that the Challenge was demanding, creative and required a broad range of skills to succeed.

The entrants shared the organizers' enthusiasm. Hailing from Portland, Vancouver, and places between, the twelve teams drove Landies of many flavors: two Defender 110s, three Defender 90s, two Discoverys, four Range Rover Classics and a Series II-A hybrid. They ranged from stock to heavily modified for off-road; the Challenge would put them all to the test.

Washington is blessed with spectacular terrain accessible by public trails. This year's Challenge took competitors through dense evergreen forests, along windswept ridges, over 4,000-foot passes, around the base of Mt. Rainier, over broken basalt moonscapes, and through the dusty steppe of central Washington-a paradise for Land Rover enthusiasts.

[Nicholas Bratton, Seattle, WA, developed a passion for Land Rovers at age 6, crossing the Kalahari with his family in a Series II-A 109". His travels include 5 years in Africa, a year in Europe and expeditions to Greenland. He pursues writing and photography with his wife Jenna, their dog Bastien and a '95 Discovery LSE -ed.]

25 Years of NW Challenge

Competition commenced en route to base camp on Friday. Teams had to navigate to coordinates where they would find information about the history and geography of the area. This provided clues to solve problems, whose answers revealed the locations of hidden caches that teams needed to find over the weekend. As the sun sank into the trees the teams gathered for a briefing from Mike, who welcomed everyone, explaining the competition and evening's activity.

Teams paired into groups of two vehicles and set off with a list of coordinates. Near each waypoint a painted marker was hidden, assigned a point value based on how well it was concealed and how difficult it was to reach by Rover. The central task of the Challenge was to score points by finding concealed markers. Lar and I partnered with Gord'n Perrot (one of the original organizers and owner of Seattle's Lamorna Garage) and his navigator, Cary Wright. Over the next few hours we drove the length of the historic Naches Pass trail in darkness, pausing frequently to scamper into the undergrowth in search of markers and occasionally encountering other teams. We also found the hidden cache at the pass containing more clues for the next day's tasks.





OWNER OF TAXABLE PARTY.



Gord'n Perrot negotiating the trials course.

Background: Magnificent view from the top.





L-R: Gord'n Perrot clearing the trail, slightly modifed Land Rover for Challenge Events.

A misty morning greeted everyone on Saturday. Upon receiving several more pages of coordinates, the competitors learned of four mandatory tasks we would have to find and complete during the day. Fortunately, the first two of these were near camp. In one, teams had five minutes to sort through a pile of parts and identify which model Land Rover they belonged to. The second was orienteering, which required determining the azimuth of a known point using a magnetic compass and estimating the distance to it.

Having reviewed the coordinates, we realized they were grouped in clusters many miles apart. There was no way we could find them all in the 12 hours allotted, so we prioritized quality over quantity and went for the highest value waypoints. This meant negotiating the most difficult terrain. Off we set and soon found ourselves bouncing up Kaner Hill, winching up Aardvark Hill, and crossing rickety log bridges near Lilly Pond in our quest for points.

By midday we reached the next group of tasks. First was a trials course in which the driver had to pluck tennis balls from stands and match the unknown time of the driver who set the course. Second was a medical scenario in which teams had to treat a member with a simulated broken leg. The afternoon took us further afield through stunning landscapes in search of a mandatory checkpoint. We faced a conundrum: should we go for the checykpoint, or seek out high-value markers? We went for both and raced against time to return to camp as the sun set.

A cast-iron pot of hearty chili steaming on a fire awaited the teams as they rolled into camp plastered with mud, exhausted and smiling broadly. It felt great to sit still, not bouncing or running, and share tales of the day's adventures around the fire with fellow Rover enthusiasts. Some vehicles had not made it through the day unscathed, but with enterprising spirit teams made field repairs.

Sunday morning brought the final task. In a nearby rock quarry the volunteers had marked out a trials course. The catch? Drivers had to negotiate it in pairs of trucks connected by rope or tow strap. Points would be deducted for stopping, reversing, striking cones, or if the Right: Drivers negotiating in pairs around the trials course.

Background: Sunday morning trials course with a catch!

A MORNA

connecting line touched the ground. Some teams took creative license in configuring their connecting line, but only one team drove the course cleanly. After a group photo, everyone returned to camp for lunch and closing ceremonies.

Teams received awards based on winning individual tasks and overall scores. Thanks to their intensity, skill, and persistence, Gord'n and Cary earned first place in their "ORange Rover". The array of prizes was impressive. Sponsors and donors had furnished a valuable array of accessories and tools for the winners. Special thanks are due to Rovers North for their generosity, as every team went home with something useful. Recognition is also due to Mike Bach and his fellow volunteers from Pacific Coast Rover Club, who put together a superb competition to celebrate the 25th anniversary of the Northwest Challenge. I'm already looking forward to next year.

[For more information on Nicholas Bratton's work, visit www.nicholasbratton.com.]



Above: One of the more challenging hillclimbs.

Letters to the Editor

Dear Rovers North,

I have been a Rovers North customer since 1985, when I bought my first Land Rover, a 1965 109" Dormobile (aka "Reggiebwanna"). Reggie is/was the beautiful siren that infected me with "greenovalitis"; appar-



ently I contracted the incurable form of the disease. I still drive, camp in and just stare at it regularly.

I bought a 1988 Range Rover in 1990, (it wasn't called a Classic at that time). I drove it for 12 years before letting it go to a friend,

who

still has it. No, 1 did not encounter a single "Prince of Darkness" issue my whole time with the car. My son drove it to high school for the last four years we owned the car. Sometime during that phase, I noticed that the lettering across the back no longer read "RANGE ROVER", but instead "HANG OVER". While 1 appreciated his genius with the lettering, I was more appreciative that the local police kept a closer eye on my truck after that.

Around 1992, 1 found a desolate 88" Il-A ragtop tied by a rope to the telephone pole behind my office. Murphy (the only name he would answer to), stayed with our family until my son left for college. Realizing that my son and I would never team up on a concours rebuild, Murphy helped to pay for a bit of college expenses.

In '97, I bought a twoyear-old Coniston Green Defender 90 SW. I drove it for nine years, and then had one of the worst lapses in judgment in my entire life—I sold







it. I guess I always wanted to say that I sold something for more than I paid for it, and suppose that was prominent in my feeble mind at the time. The fact that I can now say I made money on a vehicle DOES NOT make me feel any better, but buying a 110 as a replacement did. Thanks for all the advice, fellowship and Genuine Parts.

Richard Poole, DMD Madison, MS

[Land Rovers are just what the doctor ordered. Thanks for sharing your experiences with our readers –ed.]

Dear Rovers North, I've been a customer of Rovers North for 10 years now and you guys have supported my Rover habit all the while. The first photo was taken in 2005, when 1 first purchased the 1963 Series II-A. My kids were ages 3 and 4. The second photo was taken a week ago. As you can see my kids have grown up with that little truck! It's a little bittersweet, but 1 just sold the II-A and have replaced



it with a 110 named "Tithonus". The new truck

arrived about two weeks ago from the UK. Of course, I am still purchasing the majority of my parts from my trusted friends at Rovers North. Thanks to all your helpful staff; you folks do a wonderful job!

Jonathan Sayer Austin, TX

[How fortunate for your family to grow up with Land Rovers! Thanks for sharing the photos -ed.]

Dear Rovers North, We would like to thank all of you at Rovers North for your past sponsorship and generous support of the Arkansas Rover So-



ciety. We appreciate you helping make our rallies a success! We really enjoyed having Les Parker at last year's rally.

We're looking to confirm October 2015 for the next Arkansas Rover Rally at Hot Springs ORV Park. We invite you to once again be a part of our exciting Land Rover venue through rally sponsorship. Have a wonderful week.

Nigel & Kimberly Jebb Arkansas Rover Society Jacksonville, AR

[We wish you every success with the 2015 edition of this great event! – ed.]

Dear Rovers North,

I have been a proud Rovers North customer for over a decade. Your customer care, dedicated and prompt service, Genuine and ProLine Land Rover parts availability and outstanding Rovers Magazine make Rovers North the #1 choice for me and all Classic Land Rover and Range Rover owners. I currently own a beautiful 2004 Land Rover Discovery SE, with a mere 9,000 original miles, and a wonderful 2012 Land Rover LR2. The Land Rover LR2 amazes me with its versatility, reliability and overall quality.

I have been collecting your fine publications since your newsletter was called Rovers North News. The latest and greatest Rovers Magazine is one of the few publications I receive that I truly look forward to reading from cover to cover! I enjoy your enthusiast profiles, such as the article on High Meadow Farm, and your vehicle road tests, like the article comparing the 2013 and 2014 Land Rover

LR4. It's also nice to have a selection of your parts and accessories included in each issue of the magazine. Keep up the great work on this treasure for all Land Rover/Range Rover enthusiasts! Thanks to the Rovers North Team for everything you do to keep our Land Rovers and Range Rovers running smoothly.

CPT Sean J. Donohue Lake George, NY

[Thanks for letting Rovers North be a part of your Land Rover Experience and for your compliments on Rovers Magazine –ed.]

Dear Rovers North,

I just wanted to say hello and thank you for the efforts of your editorial work and beyond with Rovers Magazine. I have been a fan of these cars since seeing the movie Born Free and seeing Marlin Perkins ride around in them on Mutual of Omaha's Wild Kingdom. Okay—going back here a ways. I did obtain a 1963 109" II-A in New Hampshire a few years back and have been enjoying the car. It's in pretty good shape mechanically and looks decent as well. It has a safari top on, but I think it would be more fun with canvas.

Richard Ford Wakefield, NH

[Thanks for the compliments on the magazine and for letting Rovers North help you enjoy your 109" –ed.]

Dear Rovers North,

Yes, that be The Stonehenge in the background and an '84 Land Rover 90 in the foreground. The guards wouldn't let me drive it any closer, something about an American movie with Chevy Chase in it or something. Nice chaps, otherwise.

Eric Wolff Newport News, VA

[The movie might be the new Vacation -ed.]







Dear Rovers North, Considering almost every part on this rover came from you guys I thought I would share these photos. A buddy was married here on Nantucket and asked me to drive him and his bride out on the beach to the steps of the reception. It was amazing!

Mason Kennelly Nantucket, MA

[Yet another romance-turnedmarriage thanks to a Land Rover. Congratulations to the lucky couple! –ed.]







"We wanted an adventure." Eschewing common sense, they turned to Ebay and lost out on bids for a Ford Bronco II and a VW Super Beetle convertible. Then their MGB beckoned them in Syracuse, NY.

It looked like fun and the top bid sat at \$2,100. If you've trolled Ebay, you know the ads get a little hyperbolic. This seller merely claimed, "It runs, drives and stops," and that, "Most of the gauges work."

He'd owned the car for only a couple of months and had not added to its 91,000 miles. Felipe remembered that, "We must have asked 20 questions and he answered two." After "winning" the bid, they hopped on a bus to pick up their new cross country car.

Felipe and Briston had a limited travel budget and thus limited drive time. They stopped at Peter Cosmides' MotorCar Garage in New Jersey while on their way south. Between the online network of Land Rover and MG enthusiasts, minor foibles were handled easily and they en-





joyed their trip through Florida, and then west to California. Oh, and after

through Florida, and then west to California. Oh, and after they arrived in the Napa Valley, they decided to take a Labor Day weekend side trip to Vancouver, BC via Portland, Eugene and Seattle. The MGB has not had

any significant work since its purchase 5,000 miles ago, and now serves the poster child for their new business, Vineyard Tales

(www.vineyardtales.com). A couple with no automo-

tive experience whatsoever bought a hardscrabble, 91,000 mile,





45-year-old MGB with no service history and took it 5,000 miles cross country. So yes, you can—and should—take that new-to-you Land Rover anywhere.

ne Christmastime some members of the very informal Downeast Land Rover Club met at the Sebago Brewpub [surprise!] just outside of Portland, ME. I invited Dave Michaud and Shelby Johnson, who had just purchased a '97 Discovery, to join us. Dave and Shelby really loved the Discovery, purchased after local enthusiast Bob Vail had crawled all over it, but wondered about an upcoming trip to Keene, NH. "It has around 100,000 miles," said Dave." I'm nervous about taking it on such a long trip."

Heads turned around the table. I mean this is a group that has rebuilt a Series Land Rover over a couple all-nighters and then headed out hundreds of miles to off-road events. In terms of overall condition and mileage, Dave and Shelby's Discovery stood far above those driven to the pub. Any one of us would have taken that Discovery way beyond the 300 mile round trip to Keene.

Their question was a common one. If Santa brought you your first "new-to-you" Land Rover, it likely came with high mileage and a general air of "what might go wrong next?" Unless your mechanic's, or mechanical friend's examination [you did have someone knowledgeable look over the Rover first, right?] showed obvious flaws, the only way to find out is to drive it. Fearful of a breakdown? Think about this story first.

Last July 1 met Felipe McAlister and his girlfriend, Briston Sullivan, both 26, at Leyland British in Kennebunkport, ME. 1 watched them crawl out of a rough '70 MGB, stuffed with luggage, four new tires, and running New York license plates. Their MGB had wire wheels and proprietor Erick Van Sickle knew how to mount tires on them. Figuring the



Felipe and Briston

couple might be summer residents, l asked where they were headed. "Napa Valley, California," Felipe replied. That's cross country in "Penny," a 45-year-old, British Leyland-era MGB.

Since they lived in New York City, they'd never owned or worked on a car. Felipe had left his job as a proprietary bond trader and Bris-

ton had left hers in advertising and marketing. They spent four months traveling through Asia before deciding to start their new lives in California's wine industry. They decided to buy their first car together because,





Until recently, my Series II-A had suffered the slings and arrows of island wiseacres alone. Then, to my delight, a Series III 109" ex-military showed up with its owners, Ryan and Alyson Flemming, both chefs at a new restaurant. It also provided fodder for a new wiseacre, restaurant staffer and volunteer EMT Jessie Cochran. She spied the two Land Rovers in a parking lot and in a snarky voice pronounced, "they look cute together."

When not creating outstanding dishes, Ryan likes to work on his Land Rover. But a chef's schedule and Maine weather don't leave much leeway for basic maintenance. Of course, the moment I saw his Land Rover and found out about their move, I introduced myself and offered assistance.

Generally speaking, when I "offer assistance," experienced Land Rover enthusiasts run for the hills. For someone who thinks he knows a lot about Land Rovers, I've chronicled a lot of breakdowns and outdoor repairs. Ryan, however, did not know better when he called to see if I could assist him on changing out a brake line. I had visions of something simple, but since his Series III had the dual circuit brake system, replacing a front brake line—in a dirt parking lot —proved to be a bigger headache. Once uncoiled, the new brake line from the shuttle valve to the wheel cylinder could be shaped into the weird curves required, but for some reason his shuttle valve had a larger threaded hole than the screw-in fitting that came pre-installed on the Genuine Land Rover part. We would need to cut off the old fitting and have it flared onto the new brake line.

Here was a chance to introduce Ryan to the quirks of small island living. We have three auto mechanics, two full-time and one parttime. One had closed up for a medical appointment, one was out lobstering, but Jacob had the right sized flaring tools and did the job for \$10. I slid under the Land Rover and buttoned everything up. Happily, it did not take many pumps to bleed the system effectively.

While the Rover would stop quickly, a week later it would not start. The battery ran down churning the starter motor and did not seem to hold a charge. Along with the spark plugs, the battery had been replaced a year ago. A multimeter showed that the battery had 12.3 V, but that it quickly fell below 12 V with just a few turns of the key. What would drain the battery that quickly? A bad starter would, but fortunately, I discovered the battery simply had little water covering the plates. Now onto problem #2. When we hooked up jumper cables, it cranked but would not fire. So I pulled the cap and rotor [both looked ok] and had Ryan fire up the engine. The points never opened or closed—time to set the points. Using his hand crank, we turned the distributor shaft until the points rested on a cam lobe. After gapping them with a feeler gauge it fired right up—and sounded quite smooth. Ryan said it had never started that easily. I was just relieved that I didn't make anything worse. Two days later I breathed a sigh of relief when I saw his Land Rover in a different location—yes, it actually moved and for a change my repair had worked!

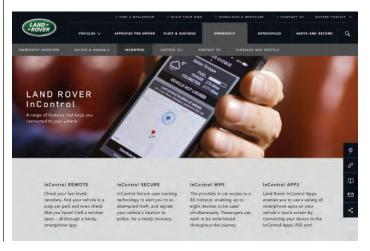
So now my brake lights stay on whenever the ignition is onhere's hoping that repair will be as simple.

Responding to an EMS call last winter, a friend's SUV slid into a ditch. As it was on a remote part of the island with no cellphone service, she appreciated the OnStar service that came with her car so much that she wound up appearing in an advertisement for General Motors. This incident popped back into my head as I read again of the increasing connectivity between contemporary vehicles and the internet. Consumers expect more than maps and music from their in-car hard drives they want the information and applications that arrive via the internet. They're spending more time in their vehicles than ever before and they're demanding greater connectivity. Then there's the other push from US government agencies that want to require vehicles to send messages to each other in an effort to reduce accidents. As one tech expert noted, when you enter your vehicle, "You're stepping into a rolling computer now."

Land Rover has come up with an interesting feature for contemporary motorists. Starting later this year with the Range Rover and Range Rover Sport (and later with all models except the LR2), you can order the *InControl Remote* and *InControl Protect* systems for your Land Rover. They run through built-in SIM cards and as an app available for Android or Apple phones. Inside the car you'll find a button for an "SOS Emergency" call, or the system will initiate it automatically in the event of an airbag deployment [dependent upon phone coverage]. And, "in the unlikely event of a breakdown," Land Rover has included a button on the overhead console (or directly from your phone app) that will provide "optimized roadside assistance." The GPS will let the system know of your location.

Among the remote features in the app will be the ability to determine whether the doors and tailgate are locked, the amount of fuel in the tank, the available range, directions to your car if you've parked in an unfamiliar area, low tire pressures or low washer fluid. The app can also track mileage for those pesky business expense accounts. For those who don't want to be tracked, the system does not transmit your location unless an accident occurs or you call roadside assistance.

My Series II-A becomes a "rolling computer" anytime I bring my laptop back with me. Marginal cellphone service leaves me with a "dumbphone" that identifies my location as "lost." I never lock the doors and you know when the tailgate is closed by the Jacob Marley-like rattling of the chains. As for tracking mileage, well, first I need an expense account. Lastly, if I wanted to remain anonymous, I wouldn't drive a Series Land Rover.





Bill Burke's 4-Wheeling America LLC Premier Training - Guided Back Country Trips & Expeditions

4-Wheel Drive Off-Road Safety Training for industry, government and recreation. Private training available Visit www.bb4wa.com for dates and locations of our trips, expeditions, adventures and training classes.

Burke's Corner

[Bill Burke, Grand Junction, CO, one of the foremost off-road instructors in North America, offers his advice on selection of cold weather supplies –ed.]

HALL VALLEY
 GIBSON LAKE TR
 HANDCART GULC
 WEBSTER PASS
 RED CONE

Cold Weather Awareness

hy, on the coldest days of the year, do we resolve to do anything except sit around the fire watching the wood burn? Some readers in Key West or similar locales will watch sail boats float by or polar bears cavort at the San Diego Zoo. The rest of us will prepare for the very real chance that the ice we see will not be floating in a cocktail glass but underneath the tires of our Land Rovers.

Cold weather demands changes in our off road rituals. I've got my tire snow chains all ready for use; my warm gloves, extra heavy duty long undies, over-pants and my Loki protective gear all sorted—and it's not just because the plastic windows don't fit the top of the Defender anymore. I've got my Bug-Out-Bag changed over for the winter season and the winter "survival can" packed into the back of each Land Rover.

Public Service Announcements often remind us of the simple things to keep us safe if that feared incident happens; for example, the slide into the ditch, the snow plow buries our car and we have to survive on our wits and whatever's inside in the Rover. Simple things like a sleeping bag/wool blanket, coat, gloves, socks, emergency radio, jumper cables, flares, spare fuel, shovel, those cool little hand warmer thingies will make all the difference. There's no such thing as bad weather—just insufficient gear and poor choices in clothing.

If hiking out immediately is not an option, survival can depend as much on the way in which we utilize the terrain as on the materials a

traveler has available. We can live three weeks without food, three days without water, but only a few hours without shelter. Shelter and water are more important than food—stay with the vehicle if possible. Think again before



you leave the shelter of your Rover. Don't forget to clear the snow from your tail pipe. Keep the radiator and engine compartment free of clogging snow, slush and debris. I have seen snow packed engines overheat in extreme low temps—yes, overheat.

A simple homemade survival kit can be packed into an empty 3 pound coffee can, or some nesting camping pot with a strong-sealing lid. The can, in addition to being a container for the survival supplies, could be an improvised kettle for melting snow and/or heating food! In an emergency, before you fill the can, punch three holes around the top edge of it in a triangular pattern. By fastening a cord, string or wire

(stored inside the can) through the punched hole, it can be used to melt snow, heat soups and water if stranded. You could, for example, hang the can from the rear view mirror and leave enough string



so a candle or canned heat on the dashboard, transmission hump, or center console, directly under the can will heat its contents. Of course, modern technology gives us the Esbit folding stove, Tommy Cooker or the Jetboil (Be aware of CO poisoning and ventilate any flame)

This kit should be inside the vehicle as the trunk or door could be jammed by collision or buried in the snow.

Keep these supplies in the can:

- # Matches, several 'hurricane' candles and/or canned-heat
- Small sharp knife or multi-tool
- Facial tissue, paper towels and toilet paper
- Large size plastic garbage bags (use for rain or wind protection, or as a container) Also you can cut a hole in the bottom large enough for your head and wear it as a poncho.
- Safety pins, spoon/spork, aspirin (labeled), pencil stub, plastic whistle (note: whistles are 'directional'—use your hands to help direct, and the hole is to drain your spit—so the hole usually goes down!)
- Flashlight (non-metal) with batteries kept outside of the flashlight to avoid corrosion. Batteries work best if they are warm, by the way.
- Tape coins under the lid for payphone calls or vending machines and fold a bunch of dollar bills in there.
- Compass-even a toy one works to point north
- Small wire and/or string, or parachute cord
- Small roll of duct tape, rolled up 'survey' tape
- Snacks to nibble on to help keep morale up, semi-sweet chocolate, raisins in small packages, energy bars like Lara/Cliff, wrapped hard candy, honey sticks, instant broth/soup packs, canned meat/tuna.

Remember that the stored can and its contents will be exposed to the elements—freeze/thaw cycles—while in the vehicle over time. Do not include items that will be compromised by this action or that may burst open.

In addition to the above items, mittens, scarf and stocking cap may be tied around the can with 50 or more feet of parachute cord or strong nylon string. If you must leave the Rover the cord can be tied to the vehicle and then, to yourself, so you can find your way back.

This kit and these suggested items should provide

you with a starting place; you will need to add your own spin on this kit. Things like water filters, first-aid kit, communications devices and locater beacons are all good ideas to have along. Things that rely on batteries will eventually run down... don't count on technology for survival. Count on yourself, your learned skills and common sense.

People talk about using the bonnet of a Rover for shelter or transportation but that requires you have to have tools to remove it. You must also have the strength, energy, and ability to remove the bonnet. Don't be fooled by those TV shows. If you are really intrigued by learning solid survival skills check out the Boulder Outdoor Survival School in Utah or look into some of the National Outdoor Leadership School courses or some of the "bush craft" schools like Jack Mountain in Maine.

Staying with the vehicle is the smart thing. It is the easiest to find and can be a source of survival items. Tie a bright cloth or surveyors tape on the top most antenna, or use a stick attached to the body so it can be seen above the potential snow drift the vehicle may end up looking like! Even a Hi-Lift jack handle can be used to allow fresh air to move about. Your survival will depend on you remaining calm, exercising caution and being patient.

Assess the immediate environment for its utility. Trees provide wood for fire and shelter. Tall grasses or shrubs become natural wind breaks. If there's the potential for avalanches, resist the temptation for open country travel. Prioritize your actions in order of importance: shelter, water, warmth.

Eating snow can be dangerous for survival. Snow will chill you if eaten cold. If it can't be heated, put it in a cloth and let the moisture soak through and sip or drink that. Too much cold snow in your mouth can cause stomach cramps. Stay away from alcohol and/or soda. They increase dehydration and the short term warmth is not worth it.

Again, be patient—just hunker down for the night or duration. Maybe that headliner will finally get pushed back into place! Time will



pass and it will be safer in the daylight to re-assess your situation. Make sure your Rover is running righteous, has the good stuff recovery gear and is always ready "to go" when the stuff hits the fan! Make sure your spares kit is up to snuff also. Remember that chance favors the prepared mind!

There, whew, my first completed resolution of the new year... get this column wrapped and in the can! Looking forward for another great year with you wonderful Roverphiles! Take care, Happy New Year, see you on the trail! BB

[For more information on Bill Burke's 4-Wheeling America, visit www.bb4wa.com -ed.]

NEW Optilux LED Work Lamps by Hella Features; compact round design, 9 high performance LEDs, Aluminium die-cast housing and PC lens.





NEW Optilux 5 Round LED Close-Range 4.3" dia x 5"h x 2.1" l H71030101 \$ 39.95 ea Long-Range H71030201 \$ 39.95 ea

NEW Optilux 5 Square Close-Range 4.3"w x 5"h x 2.1" H71030301 \$ 39.95 ea Long-Range H71030401 \$ 39.95 e



Defender Body Armor The finest in protection for your Defender. High quality 3 mm 5 bar protection plate, anodized Silver or Powder Coated Black. En ul Defenders un to 2007

Fits all Defenders up to 2007.





Bonnet Protection Plate	
Includes stainless hardware.	
Defender up to '07, BlackRNA6520B	211.00
Defender up to '07, SilverRNA6520	\$ 199.00
Defender Puma 2007 on, BlackRNA6511B	\$ 498.00
2 Wing Top Protector Sets Includes stainless steel hardware - Sold in pairs. Up To 2007, with left hand aerial hole	100.00
Defender Anodized SilverRNA6510	\$ 189.00
Defender Powder Coated BlackRNA6510B	\$ 199.00
Gasket Wing Top Protector, pairRNA6510G	\$ 29.95
Puma 2007 On	
Defender 2007 on, SilverRNA6555	\$ 169.00
Defender 2007 on, BlackRNA6555B	\$ 169.00

Hella Work Lights for your Roof Rack



Interior Map Light Flexible attachement provides reading for both occupants. Perfect for reading maps! Plugs into any 12v lighter receptacle. RNA671 \$ 49.50



Bear Corner Protectors

Includes stainless steel hardware - Sold in pairs.			
Defender 90, Black	.RNA6550B	\$	76.95
Defender 90, Silver	.RNA6550	\$	74.50
Defender 110, Black	.RNA6551B	\$	89.50
Defender 110, Silver	RNA6551	\$	89.50
Defender 110 Puma '07 on, Black	RNA6512B	\$	84.50

4 Sill Protectors

Includes stainless steel hardware - Sold in Pairs.			
Defender 90, Black	.RNA6530B	\$	159.00
Defender 90, Silver	.RNA6530	\$	139.80
Defender 110 SW, Black	RNA6531B	\$	159.00
Defender 110 SW, Silver	.RNA6531	\$	159.00

Chequer Plate Complete Kits

Defender Aluminum 5 Bar Body Protection Kit non-fade electrostatic finish. Non-fade Powder Coated Silver or Black. Reinforce your body work with these G4 Style 5 bar protection plates. Made from non-corrosive aluminum alloy.

Complete Kit includes: Wing top protectors, sill protectors, quarter protectors and stainless steel hardware. Non-fade powder coated.

Defender 90, Silver	RNK6500	\$ 349.00
Defender 90, Black	RNK6500B	\$ 369.00
Defender 110, Silver	RNK6501	\$ 379.00
Defender 110, Black	RNK6501B	\$ 389.00

Chequer Plate Middle Door 110 Includes stainless hardware.

Defender 110, Black RNA6541B \$ 74.50 Defender 110, Silver RNA6541 \$ 74.50



Safety First - Clear Vision on Wet Days with New Wiper Blades!

Wiper Blades

Series IIA, III Wiper Blade, 5 mm, ProLinePLD285	\$ 5.95
Series IIA, III Wiper Blade, 7 mm, GenuineRNF238	\$ 13.95
Series IIA, III Wiper Blade, 7 mm, ProLinePLF238	\$ 8.95
Series IIA, III Wiper Blade, independent wiper w/orig hook armPLE612	\$ 17.50
Series IIA, III Wiper Arms and Blades KitPLK819	\$ 25.95
Defender 90, 110, Wiper Blades, Front or Rear, GenuineRNC948	\$ 16.95
Defender 90, 110, Wiper Blades, Front or Rear, ProLinePLC948	\$ 6.90
Discovery I 1994-'99, Front Wiper Blade, GenuineRNW116	\$ 12.95
Discovery I 1994-'99, Front Wiper Blade, ProLinePLW116	\$ 5.99
Discovery I 1994-'99, Front Wiper Blade with spoiler	
(driver's side), GenuineRNW117	\$ 13.95
Discovery I 1994-'99, Front Winter Blade, GenuineRNH875	\$ 14.95
Discovery I 1994-'99, Rear Wiper Blade, GenuineRNW103	\$ 15.49
Discovery I 1994-'99, Rear Winter Blade, GenuineRNF166	\$ 17.80
Discovery I 1994-'99, Winter Wiper Blade Set of 3, GenuineRNW112	\$ 42.99
Discovery II 1999-'04, Front Wiper Blade, GenuineRNW113	\$ 23.99
Discovery II 1999-'04, Front Wiper Blade, ProLinePLW113	\$ 13.99
Discovery II 1999-'04, Front Winter Blades (Pair), GenuineRNH876	\$ 89.95
Discovery II 1999-'04, Front Winter Blades (Pair), GenuinePLH876	\$ 55.95
Discovery II 1999-'04, Rear Wiper Blade, GenuineRNW100	\$ 15.99
Discovery II 1999-'04, Rear Wiper Blade, ProLinePLW100	\$ 8.97
Discovery I 1994-'99, Rear Winter Blade, GenuineRNF166	\$ 17.80
Discovery I 1994-'99, Winter Blade Set of 3, GenuineRNK9142	94.50
Discovery II Wiper Blade Conversion, Front, ProLinePLK9141	\$ 41.95

Land Rover Mud Flaps

4.0 / 4.6, '95-96, Rear pair, molded RNB308 \$ 1 4.0 / 4.6, '99-on, Rear pair, molded RNB317 \$ 1 L322 Range Rover RNB317 \$ 1 Mudflap Kit Rear Pair, Genuine RNI401 \$ 1 Range Rover Evoque RNU906 \$ 1 Mudflap Kit Front Standard Evoque RN0906 \$ 1 Mudflap Kit Rear Standard Evoque RN0907 \$ 1 Discovery I Front pair with hardware styled w/logo, flexible, Genuine RNA648 \$ Front pair with hardware, plain, flexible, ProLine PLA648 \$ RH, Front flap only, flexible RNH931 \$ LH, Front flap only, flexible, Genuine RNA649 \$ Rear pair, w/hardware, flexible, Genuine RNA649 \$ Rear pair, w/hardware, flexible, ProLine PLA649 \$ Discovery II ************************************	27.95
Mudflap Kit Rear Pair, Genuine RNI401 \$ 1 Range Rover Evoque Mudflap Kit Front Standard Evoque RNQ906 \$ 1 Mudflap Kit Front Standard Evoque RNQ907 \$ 1 Discovery I Front pair with hardware styled w/logo, flexible, Genuine RNA648 \$ Front pair with hardware, plain, flexible, ProLine PLA648 \$ RH, Front flap only, flexible RNH931 \$ LH, Front flap only, flexible, Genuine RNA649 \$ Rear pair, w/hardware, flexible, ProLine PLA649 \$ Discovery II Biscovery I \$	315.54 198.95 189.95
Mudflap Kit Front Standard Evoque RN0906 Mudflap Kit Rear Standard Evoque RN0907 Mudflap Kit Rear Standard Evoque Discovery I Front pair with hardware styled w/logo, flexible, Genuine RNA648 Front pair with hardware, plain, flexible, ProLine RNA648 RH, Front flap only, flexible RNH931 LH, Front flap only, flexible RNH930 Rear pair, w/hardware, flexible, Genuine RNA649 Rear pair, w/hardware, flexible, ProLine RNA649 S Discovery II Biscovery II Biscovery II Biscovery II Biscovery II Biscovery II	139.95
Front pair with hardware styled w/logo, flexible, GenuineRNA648\$Front pair with hardware, plain, flexible, ProLinePLA648\$RH, Front flap only, flexibleRNH931\$LH, Front flap only, flexibleRNH930\$Rear pair, w/hardware, flexible, GenuineRNA649\$Rear pair, w/hardware, flexible, ProLinePLA649\$Discovery II\$	137.90 137.90
Front Mud Flap Kit Discovery IIRNQ818 \$ 2 Series 88, 109 Regular	44.95 39.95 209.30 84.90 39.95

RR Classic 1987 - '89, Front or Rear Wiper Blade, ProLinePLW104	\$ 6.95
RR Classic 1990 - '95, Front or Rear Wiper Blade, GenuineRNW111	\$ 14.50
	14.95
RR P38A 1995-'02, Front Wiper Blade, GenuineRNW107	\$ 29.95
RR P38A 1995-'02, Front Wiper Blade, ProLinePLW107	\$ 10.95
RR P38A 1995-'02, Front Winter Blade, ProLinePLW107W	25.15
RR P38A 1995-'02, Rear Wiper Blade, GenuineRNW118	\$ 19.95
RR P38A 1995-'02, Rear Wiper Blade, ProLinePLW118W	\$ 15.70
RR P38A 1995-'02, Headlamp Wiper Blade, GenuineRND223	\$ 19.95
RR P38A 1995-'02, Winter Wiper Blade Set of 3, ProLinePLW109	\$ 59.80
RR L322, 2002-'09, Front Wiper Blade, GenuineRNH780	\$ 28.90
RR L322, 2002-'09, Front Wiper Blade, ProLinePLH780	\$ 12.95
RR L322, 2002-'09, Rear Wiper Blade, GenuineRNJ438	\$ 44.95
RR L322, 2002-'09, Rear Wiper Blade, ProLinePLI126	\$ 12.95
RR L322, 2002-'12, LHD, Winter Wiper Blade Set of 3, GenuineRNQ905	\$ 89.95
RR Sport, 2005-'09, Front Wiper Blade, GenuineRNH781	\$ 39.95
RR Sport, 2005-'09, Front Wiper Blade, ProLinePLH781	\$ 19.95
RR Sport, 2005-'09, Rear Wiper Blade, GenuineRNI747	\$ 49.95
LR3, 2008-'10, Front Wiper Blade, GenuineRNH781	\$ 39.95
LR3, 2008-'10, Front Wiper Blade, ProLinePLH781	\$ 19.95
LR3, 2008-'10, Rear Wiper Blade, GenuineRNI355	\$ 24.95
LR2, 2008-'10, Front Wiper Blade, Drivers side, GenuineRNI742	\$ 29.95
LR2, 2008-'10, Front Wiper Blade, Passenger side, GenuineRNI743	\$ 39.95
LR2, 2008-'10, Rear Wiper Blade, GenuineRNI744	\$ 28.95



LR2		
Front pair with hardware, moldedRNI687	\$ 139.95	
Rear pair with hardware, moldedRNI688	\$ 149.95	
LR3 up to '09		
Front pair with hardware, moldedRNI691	\$ 129.95	
Rear pair with hardware, moldedRNI692	\$ 129.95	
Defender 90 NAS		
Rear pair with hardware. Features stainless		
steel mounting brackets and hardwareRNK015	\$ 159.00	
LH Rear with hardware, flexible (fits non-NAS Defender 90 only)RNI682	\$ 49.96	
RH Rear with hardware, flexible (fits non-NAS Defender 90 only)RNI683	\$ 57.23	
Defender 90, 110		
Front pair, with hardware, without logo, flexibleRNF252	\$ 149.95	
Mudflap Kit - Front Pair DefenderPLF252	\$ 89.95	
LH front with hardware, flexibleRNI426	\$ 59.95	
RH front with hardware, flexibleRNI684	\$ 58.55	
Defender 110		
LH Rear with hardware, flexibleRNI685	\$ 59.95	
RH Rear with hardware, flexibleRNI686	\$ 59.95	
Rear pair, styled w/logo, flexible, with all hardwareRNK014	\$ 124.55	
Rear mudflap, single w/Land Rover oval logoRNL313	\$ 49.27	

DEFENDER Front Trim

2

AND

Stick on Badge RNQ185

Clip on Badge RNQ878

7

RNS829

RNS604

Δ

1.	Grille Front, Graphite (Black) Plastic, GenuineRNC842	\$ 94.95	
	Grille Front, Graphite (Black) Plastic, ProLinePLC842	\$ 29.95	
	Grille Front, Brunel (Silver as shown) Plastic, GenuineRNS852	\$ 168.00	
2.	Grille Badge "Land Rover" Oval Defender SilverRNQ878	\$ 109.95	
	Grille Badge Clip on, Land Rover, Green & Gold, Genuine .RNI563	\$ 25.95	
	Grille Badge Clip on, Land Rover, Green & Gold, Genuine .RNQ184	\$ 18.11	
	Land Rover Badge Stick on, Green & Silver, GenuineRNQ185	\$ 31.95	
	Land Rover Badge Stick on, Green & Gold, GenuineRNB318	\$ 29.95	
3.	Bezel, LH, Graphite Black, '95 &'97 NAS OnlyRNC900	\$ 44.85	
	Bezel, RH, Graphite Black, '95 & '97 NAS OnlyRNC899	\$ 44.85	
	All Defender Models Except '95 & '97 NAS		
	Bezel, LH, Graphite Black w/vents, '99 onRNL430	\$ 119.95	
	Bezel, LH, Graphite Black w/vents, '99 onPLL430	\$ 19.99	
	Bezel, LH, Brunel Silver (shown) w/ventsRNS851	\$ 159.95	
	Bezel, LH, Graphite Black w/o vents, pre '95RNC928	\$ 68.95	
	Bezel, LH, Graphite Black w/o vents, pre '95PLC928	\$ 14.96	
	Bezel, RH, Graphite Black w/ventsRNL429	\$ 119.95	
	Bezel, RH, Graphite Black w/ventsPLL429	\$ 19.99	
	Bezel, RH, Brunel Silver (shown) w/ventsRNS850	\$ 159.95	
	Bezel, RH, Graphite Black w/o vents, pre '95RNC929	\$ 68.95	
	Bezel, RH, Graphite Black w/o vents, pre '95PLC929	\$ 14.96	

4.	Intake Finisher LH Wing Top Open Grille, GenuineRNS60	4 \$	19.43
	Intake Finisher LH Wing Top Open Grille, ProLinePLS604	\$	6.95
	Intake Finisher LH Wing Top Blank, GenuineRNS82	9 \$	21.21
	Intake Finisher RH Wing Top Open Grille, GenuineRNC90	3 \$	12.95
	Intake Finisher RH Wing Top Open Grille, ProLinePLC903	\$	7.95

Puma Bonnet, Upgrade to a stronger bonnet for more engine room. 5. Fits All Defender models. Bonnet is slightly wider and may interfere with non-Puma wing top protector sets. Modify or use Puma wing top protectors, see page 36, Genuine.... ...RNH858 \$ 895.00 6. Decal Bonnet "DEFE", Brunel......RNQ645 \$ 46.95 Decal Bonnet "DEFE", BlackRNQ879 \$ 56.95 Decal Bonnet "NDER", BrunelRNQ646 \$ 46.95RNQ880 \$ 56.95 Decal Bonnet "NDER", BlackRNN976 \$ 59.95 Decal Bonnet "LAND" Defender Silver '07+ Decal Bonnet "LAND" Defender Gloss BlackRNN974 \$ 39.95 Decal Bonnet "ROVER" Defender Silver '07+..... ..RNN977 \$ 69.95 Decal Bonnet "ROVER" Defender Gloss BlackRNN975 \$ 39.95

7. Front Bumper End Cap

Nice looking rugged rubber finisher that offers pedestrian protection from the rearward metal edge. Sold as each. Will fit right or left side. Requires qty. 4 of fastener RNS524. FITS: Defender front bumper all models 1984-2015 and Rovers North HD winch bumper (RNA110B). **RNS523 \$ 39.90** Fastener Bumper End Cap Defender **RNS524 \$ 2.01** End Cap Kit Front Bumper Defender Style



6

2




w/ horn vent

NAS Style '95 & '97 w/o horn vent

To fit ROW style bezels to NAS '95 & '97 models (or visa versa), requires replacing indicator lamp with RoW style lamp. See our selection listed on page 77.

NDE





KBX DEFENDER Grille Set

Includes Headlamp Bezels and Center Grille with Stainless Steel premium diamond pattern woven backing for the grille panel as shown. Choose between Satin Black or Brunel Silver. Land Rover Badge sold seperately. Note: Does Not fit NAS Lights.

olivel. Land Hover Dauge sold seperately.	 D003 H
KBX Grille Facia Kit, Satin BlackKBX3121	\$ 399.99
KBX Grille Facia Kit, Brunel Silver.KBX3421	\$ 529.00
Land Rover Badge Green-GoldRNB318	\$ 29.95
Land Rover Badge, Black-SilverRNQ474	\$ 14.95
For additonal lighting see page 78.	



KBX Defender Sport Side Air Intakes. Suitable for: (L) TD, 200 TDi, (R) 300 TDi, TD5 and TDci/Puma			
Defenders.	KB)	(44	31R
Standard, Satin Black, LH	KBX4111L	\$	109
Standard, Satin Black, RH	KBX4111R	\$	109
Premium, Brunel Silver/Java Black.	.KBX4431L	\$	139
Premium, Brunel Silver/Java Black	.KBX4431R	\$	139
Premium, Satin Black/Brunel Silver	.KBX4121L	\$	119
Premium, Satin Black/Brunel Silver	.KBX4121R	\$	119

KBX Single Lamp Guards are easily fitted to all NAS style lamp assemblies as supplied on 1995 and

SFARCH AND

NI D

1997 Defender NAS models. They are supplied as a pair with stainless steel screws to allow fitting on existing NAS plinths. Lamp Guard Pair, Defender, Satin Black KBX7101 \$ 41.99

KBX Multi Lamp Mount Set for Rear NAS Defender Lights Kit in-

cludes 2 ABS rear mounts for 3 NAS style lamps (not included in kit), 2 grade A red reflectors and stainless steel mounting screws. Finished in Satin Black, Use KBX8101 for matching lamp guard set.

Satin Black KBX9101 \$ 119.99 Brunel Silver KBX9401 \$ 129.99

KBX Lamp Guard Set for Defender Rear KBX Multi Lamp Mount Rear multi

mount KBX lamp guard set. Kit includes 2 lamp guards and stainless mounting steel screws. Brunel Silver KBX8401 \$ 98.50 Satin Black KBX8101 \$ 69.90

> 109.95 109.95 139.00 139.00

> 119.95

119.95





KBX Hi-Force Wing Top Set Satin Black KBX5101 \$ 123.95 Brunel Silver KBX5401 \$ 144.50



Chassis – DEFENDER

Introducing our new selection of Defender galvanized chassis, packed with all the improved features found on the latest Defender. Built on factory jigs for accuracy and hot dipped galvanized for long corrosion resistant life. Now is the time to build your ultimate Defender.

NAS rear cross member

Optional on 90 chassis, as fitted to NAS Defenders.

Replacement Rear Body Supports Bed Rail Rear Body All Series and Defender, except HICAP. Genuine RND147 \$ 49.95 Rubber Pad for Rear Bed Rail..RND148 \$ 6.95 Rivet for Rubber PadPLC690 \$ 0.45 Crossmember Middle Floor Defender 110 SW,



Defender 110 V8 Galvanized Chassis shown RNH710

C



Puma rear cross member

- Standard on 110 models, optional on 90 chassis
- Adjustable body mounting bracket. Α.
- B. Integral fixing nuts for tow plate for easy mounting.
- Recessed mounting for towing plug for better protection. C.

Replacement Rear Cross Members

D. Bottom mounting blocks for rear NAS step.

Highest quality chassis at the best prices · Adjustable rear body mounting bracket on chassis ordered with Puma rear cross member. · Galvanized gearbox cross member to match your engine type (V8, 200Tdi/NA, 300Tdi).

Replacement Rear Cross Member NAS 90

Direct weld-on replacement rear guarter chassis section for all NAS 90 models. Improved features included: Expanded slide over ends for easy alignment and improved welding. 3mm thick steel for a heavy duty, stronger than stock rear frame member. Hot dipped galvanized for superior corrosion resistance. Make the UK. FITS: Defender NAS 90 all models 1994 - 1997

PLH61990NASHD \$ 979.00

PLH61990HD

Defender

Rear Cross Member Defender 90 Non-NAS

For 90s with side fuel tanks. Don't just repair your chassis, improve it. Made with 3 mm thick steel for extra strength. Hot dipped galvanized for superior corrosion resistance. Supplied with 20" extensions for faster installation. Made in the UK. Fits: Defender 90 all models 1984 -1998, Except NAS. Rear Cross Member, Defender 90.....

......PLH61990HD \$ 489.00

Replacement Rear Cross Member Defender 110, 130 with 15" Extensions Made with 3 mm thick steel for extra strength. Hot dipped galvanized for superior corrosion resistance. Supplied with 20" extensions for faster installation. Made in the UK. Fits: Defender 110 all models 1983 - 1998. PLH619110HD \$ 498.00

PLH619110HD

All our chassis are shipped via truck freight and are built to travel. You will be

ST. CHAR

1.1

contacted with actual freight charges prior to shipping.

TRUCK



Defender 90 NAS **Galvanized Chassis** Shown RNC878

Defender Galvanized Chassis

NAS 90 V8 with NAS rear crossmember RNC878 NAS 90 V8 with Puma rear crossmember RNS365 90 300Tdi with NAS rear crossmember RNS559 90 300Tdi with Puma rear crossmember RNS560 90 200Tdi, 2.5 Turbo, 2.5 NA, and 2.5, 2.3 Petrol with Puma rear crossmember Puma rear crossmember RNS561	\$ \$ \$ \$	3350.00 3359.00 3359.00 3359.00 3359.00
Defender 110 Chassis: Fits all body styles NAS 110 V8 with Puma rear crossmember for steel fuel tank	\$ \$ \$ \$ \$ \$	3699.00 3699.00 3699.00 3629.00 3399.00 206.67
Defender 130 Chassis: Fits all body styles (not shown) 130 V8 with Puma rear crossmember for plastic fuel tank	\$ \$ \$	4399.00 4399.00 4399.00 1099.00

Start your project off right with a new galvanized chassis from Rovers North.

Series 88" Chassis with Auxiliary Fuel Tank Outriggers shown.

Chassis

for Series II, IIA, III		
CHASSIS GALVANIZED SER. IIA-III 88	PLE416	\$2499.00
CHASSIS GALVANIZED 109 SW SER.IIA 6CYL.	PLQ322	\$3950.00
CHASSIS GALVANIZED 109 SW SER.III 6CYL	PLH416	\$3950.00
CHASSIS GALVANIZED SER.IIA-III 109 REG.	PLE412	\$3684.00
CHASSIS GALVANIZED SER.IIA-III 109 SW	PLE413	\$3690.00
CHASSIS GALVANIZED 109" MILITARY	PLE414	\$4520.00
CHASSIS GALVANIZED SER.II 1959-1961 88	PLE4162	\$2599.00

Replacement Parts for Series Chassis

1. Rear Cross Member

	Civilian 88" w/18" extensions, w/spring perches, & bushings.	RNE404	\$	279.00
	Civilian 109" w/6" extensions	NRC236-	-6\$	239.00
	Military 88" & 109" w/10" extensions, Galvanized	CHAS23	\$	269.95
	Military 88" Airportable (Lightweight) w/10" extensions	CHAS07	\$	249.95
3.	109" LH Rear spring perch	RNF382	\$	86.92
	109" RH Rear spring perch	RNF383	\$	86.92
4.	109" Front of rear spring outrigger, left	RNF381	\$	153.49
5.	88" Body Support Outrigger and Fuel Tank Mount, right	PLF380	\$	69.00 🚽
	88" Body Support and Fuel Tank Mount, left	CHAS03	\$	98.85
	109" Body Support & fuel tank mount, right	CHAS20	\$	115.95
	109" Body Support & fuel tank mount, left	CHAS21	\$	115.95
6.	88" Fuel Tank Front Outrigger RH	PLF378	\$	59.80
	109 Fuel Tank Front Outrigger RH	CHAS19	\$	69.00
7.	88" Bulkhead Outrigger	CHAS09	\$	99.80
	109" Bulkhead Outrigger	RNF458	\$	119.95
8.	88" Transmission Cross Member	CHAS15	\$	139.95
	109" Transmission Cross Member	CHAS22	\$	129.95
		Contract of the local division of the local		



Battery Casing and Air Cleaner Support, Series II, IIA, III, 2.25 petrol

11. Wing Nut	RNB576	\$ 5.55
12. Stud for Wing Nut	RNA983	\$ POA
13. Hold Down Bracket for Battery, 2.25 litre	RNC506	\$ 21.95
14. J-Bolt Late Series IIA. III	PLC417	\$ 4.95



Series II, IIA, III Chassis Kits

······································			
SPRING & SHOCK KIT SWB SERIES IIA & III		\$	599.00
SPRING & PROCOMP SHOCK KIT IIA & III SWB			699.00
PARABOLIC SPRING KIT w/OME SHOCKS 109"	RNK1123109	\$	1189.00
PARABOLIC SPRING w/PRO COMP SHOCKS 109in	RNK1123109PC	\$	879.00
PARABOLIC SPRING KIT w/OME SHOCK 88"		-	1159.00
PARABOLIC SPRING w/PRO COMP SHOCKS 88in		\$	869.00
PARABOLIC SPRING SET OF 4-2/3LEAF 88+109		\$	699.00
PARABOLIC SPRING SET OF 4-2/4LEAF 88+109	RNK1124	\$	759.00
PRO COMP SHOCK SET OF 4 II-III 88 NITRO		\$	199.00
PRO COMP SHOCK SET OF 4 II-III 109 NITRO	PCS3109	\$	209.00
OME GAS SHOCKS SET OF 4 IIA & III 88"	OMESK88	\$	499.95
OME GAS SHOCKS SET OF 4 IIA & III 109"	OMESK109	\$	469.00
CHECK STRAP KIT 88"	RNK5141	\$	99.50
CHECK STRAP KIT 109"	RNK5142	\$	99.50
SPRING & SHOCK HARDWARE MOUNT KIT SER 88	RNK5143	\$	204.24
SPRING & SHOCK HARDWARE MOUNT KIT SER 109		\$	209.10
STEERING RELAY UNIT SERIES IIA & III		\$	89.90
MOTOR & TRANSMISSION MOUNT KIT SERIES		\$	19.99
BRAKE PIPE KIT 88 SINGLE SYSTEM	RNK680	\$	169.90

RNE404

BRAKE PIPE KIT 109" SINGLE SYSTEMRNK681	\$ 184.50	
BRAKE PIPE KIT 88" SER IIA DUAL POWERRNK682	\$ 209.66	
BRAKE PIPE KIT 88" SER III DUAL POWERRNK683	\$ 229.95	
EXHAUST KITS (pipes only)		
NRP STAINLESS EXHAUST 88" SERIES II-IIIRNE0001AA	\$ 599.95	
EXHAUST KIT 88" RH EXIT MUFFLERRNK059	\$ 139.00	
EXHAUST KIT 88" LH EXIT MUFFLERRNK060	\$ 229.00	
EXHAUST KIT 109" REG RHRNK061	\$ 185.80	
EXHAUST KIT 109" REG LHRNK062	\$ 249.98	
EXHAUST KIT 109" SW EARLY UP TO SUFF CRNK063	\$ 179.99	
EXHAUST KIT 109" SW LATE FROM SUFF C ONRNK0631	\$ 139.00	
EXHAUST KIT 109 ExMOD RHRNK064	\$ 169.00	
EXHAUST KIT 109ExMOD LHRNK065	\$ 259.00	
HARDWARE KIT EXHAUST 88" & 109" REGRNK050	\$ 24.39	
EXHAUST HARDWARE KIT 109" SWRNK058	\$ 99.98	
CANISTER HANGER KIT 88 & 109 REG SERIES II-III		
FOR LH EXIT MUFFLERRNK056	\$ 19.95	
CANISTER HANGER KIT 109"SWRNK0561	\$ 13.95	
TAILPIPE HANGER KIT, 109"S.W. SERIES II-IIIRNK055	\$ 28.95	
TAILPIPE HANGER KIT RH EXIT 88" SER II-IIIRNK052	\$ 29.95	
TAILPIPE HANGER KIT LH EXIT 88" SER II - IIIRNK053	\$ 38.95	
TAILPIPE HANGER 109" REG SER II-IIIRNK0531	\$ 69.43	
INTERMEDIATE HANGER ASSY 88" SER II-IIIRNK051	\$ 22.95	
INTERMEDIATE HANGER ASSY 109" SW 4 CYLRNK054	\$ 39.95	
INTERMEDIATE HANGER ASSY 109" REGRNK0541	\$ 71.75	

Series IIA, III Chassis Base Kits

88 BASE CHASSIS KIT RNK9991 Includes:

- 88 Galvanized Chassis

Ene

LAND-ROVER 開開目

TPN 22IS

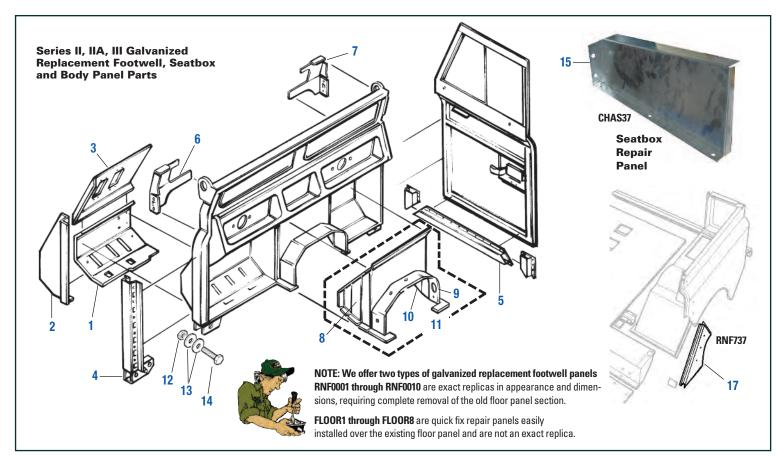
- Front & Rear Standard Duty OEM
- Leaf Springs with Mounting Hardware
- Front & Rear Shock Absorbers
- with Mounting Hardware
- Rear Check Strap Set
- Steering Relay Assembly
- Motor Mounts with Hardware
- Transmission Mounts with Hardware
- BASE CHASSIS KIT SERIES 88

RNK9991 \$ 3499.00

244



BASE CHASSIS KIT W/PARABOLICS SER 109 SW



18 ga. Galvanized Replacement Footwell Parts Series II, IIA, III 2.25 litre Bulkheads

1	Toe Roard	Renlaces	front	angular floo	r section	nalvanized
	IUC DUAIU,	neplaces	II UIIL	angulai noo	3660001	yaivailizeu.

- H.	ioe board, neplaces noncangular noor section, gaivanized.		
	Right Side as illustratedRNF0003	\$	59.95
	Right Side Simplified quick repair versionFLOOR3	\$	49.95
	Left Side as illustratedRNF0002	\$	59.95
	Left Side Simplified quick repair versionFLOOR2	\$	49.95
2.	Kick Panel Triangular panel located on the inside of the door post. Has flanged		
	corner to interconnect with replacement toe board to reconstruct a rusted through	bug	h
	floor area. Galvanized.		
	Left Side complete panelRNF0001	\$	47.95
	Left Side Simplified quick repair versionFLOOR1	\$	47.95
	Right Side complete panelRNF0004	\$	47.95
	Right Side Simplified quick repair versionFLOOR4	\$	47.95
3.	Footwell Top, Left SideFLOOR7*	\$	79.50
	Footwell Top, Right SideFLOOR8	\$	49.38
3a.	Footwell Replacement Assembly – Galvanized		
	Parts 1, 2 & 3 assembled as a unit. Replaces entire footwell, ribbed		
	Driver's SideRNF0005*	\$	219.95
	Passenger's SideRNF0006	\$	174.95
	*The brake pedal cutout is for single system Master Cylinder When installing		
	later dual power Master Cylinder, the cutout will need to be lengthened.		

Defender 1983-2006 Replacement Floor Panels

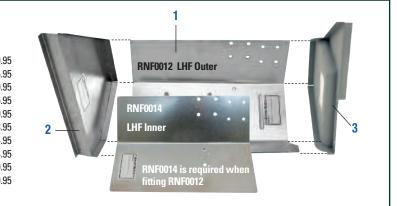
Reproductions of exact factory units, these hand crafted 18 gauge steel units are galvanized* and ready to fit into your Defender for a proper restoration.

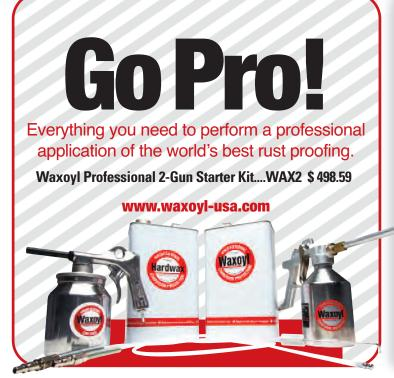
1.	Floor Panel, LHF Outer, galvanized	RNF0012	\$ 69.9
	Floor Panel, LHF Inner, galvanized	RNF0014	\$ 45.9
	Floor Panel, LHF Upper, galvanized	RNF0018	\$ 89.9
	Floor Panel, RHF Inner, galvanized	RNF0015	\$ 45.9
	Floor Panel, RHF Outer, galvanized	RNF0013	\$ 69.9
	Floor Panel, RHF Upper, galvanized	RNF0019	\$ 83.9
2.	Kick Panel, LHF Outer, galvanized	RNF0016	\$ 54.9
	Kick Panel, RHF Outer, galvanized	RNF0017	\$ 54.9
3.	Kick Panel, LHF Inner 90/110 NAS, painted steel	RNF0020	\$ 119.9
	Kick Panel, RHF Inner 90/110 NAS, galvanized	RNF0021	\$ 69.9
	*All parts are galvanized except RNF0020 which is painted.		

4. Door Post Replacement

Now supplied as 2-piece replacement. Extends further up the bulk head and includes hole for upper hinge, ensuring accurate hinge spacing.

	note for apper ninge, ensuring accurate ninge spacing.		
	RH Foot, paintedCHAS32	\$ 42.50	
	LH Foot, paintedCHAS33	\$ 42.50	
	One Piece LH as illustrated 18 3/4" tall, paintedCHAS17	\$ 119.95	
	One Piece RH as illustrated 18 3/4" tall, paintedCHAS18	\$ 119.95	
5.	Door Rails – Galvanized		
	Door Frame Repair Kit (replaces rusted bottom door frame)CHAS24	\$ 79.95	
6.	Bulkhead Corner LH Repair PieceCHAS36	\$ 54.95	
7.	Bulkhead Corner RH Repair PieceCHAS35	\$ 54.95	
8.	Center Kick Panel LHRNF0007	\$ 68.90	
9.	Flange Only, for Gearbox TunnelRNF0008	\$ 92.30	
10.	Center Kick Panel RHRNF0009	\$ 62.80	
11.	Center Bulkhead AssemblyRNF0010	\$ 279.00	
12.	Nut	\$ 2.95	
13.	WasherRNF460	\$ 0.79	
14.	Bolt, Bulkhead to OutriggerRNF461	\$ 6.84	
15.	Repair Panel RH Seatbox Series II-III & DefenderCHAS37	\$ 49.29	
16.	Repair Panel LH Seatbox Series II-III & DefenderCHAS38	\$ 49.29	
17.	Panel RHR Extension, Defender 110, GenuineRNH737	\$ 79.95	
18.	Panel LHR Extension, Defender 110, GenuineRNH738	\$ 79.95	







Discovery Bonnet Blackout Kit

Essential for night time off-road driving safety, the Blackout Kit bonnet decal increases visibility by eliminating the glare from roof mounted driving lamps.

Discovery II Blackout KitPLH622	\$ 79.00
Discovery II Blackout Kit	\$ 79.00
Land Rover Decal 16" x 8"	\$ 26.39

A. Land Rover Logo

A. Land Rover Logo			
Rigid, Standard	RNA3804	\$	119.00
Rigid, Large	RNA3811	\$	129.00
Soft, Standard	RNE387	\$	69.50
Soft, Large	RNE386	\$	69.50
B. DEFENDER logoty	pe		
Rigid, Standard	RNA3888	\$	129.00
Soft, Large	RNTCDBL	\$	69.50
C. Zebra Stripes			
Rigid, Standard	RNA3886	\$	119.00
Rigid, Large	RNA3887	\$	129.00
D. Land Rover Rhino			(Dat)
Rigid, Standard	RNA3857	\$	119.00
Rigid, Large	.RNA3892	\$	129.00
Soft, Standard	RNTCRAL	\$	69.50
Soft, Large	RNTCRBL	\$	69.50
E. Land Rover Lion R	igid		
Rigid, Standard	.RNA3820	\$	119.00
Rigid, Large	RNA3834	\$	129.00
F. Land Rover Elepha	nt Soft		1120
Soft, Standard	RNTCEAL	\$	69.50
Soft, Large	RNTCEBL	\$	69.50
G. Union Jack Cover	Black/White	e/P	ewter
Rigid, Standard	RNA3895	\$	99.00
Rigid, Large		\$	99.00
Union Jack Cover Re	ed/White/Blu	e	
Rigid, Standard	RNA3893	\$	99.00
Rigid, Large	RNA3894	\$	99.00
H. Keep Calm and Ro	over On		
Rigid, Standard	RNTCKC	\$	69.50
Rigid, Large	RNTCKCL	\$	69.50
I. Land Rover Safari	Tree		
Rigid, Standard	RNA3885	\$	119.00
Rigid, Large		\$	129.00
Soft, Standard		\$	69.50
Soft, Large		\$	69.50





TF104



Dakar Alloy Wheel 16" x 7", 33mm offset. Fits: Defender, Discovery I, **Range Rover Classic** Black.....TF105 \$ 299.00 ea Sllver.....TF104 \$ 299.00 ea



ProLine .. PLW216 \$ 99.50 ea

PLW216W

Vented Road Steel Wheel, White 16" x 6.5", 2-3/4" offset. Fits: Defender, Discovery I, **Range Rover Classic** ProLine White PLW216W \$ 109.50 ea



Modular Style Heavy Duty Steel Wheel 16" x 7", finished in black, fits 16" tubeless tires up to 285/75. Fits: Defender, Discovery I, Range Rover Classic RNA5003 \$ 89.99



Series Land Rover **Road Wheel** 16" x 5.5" 1-7/8" offset, black. Fits: Series II, IIA, III Genuine RNC880 \$ 169.95 ea ProLine PLC880 \$ 98.95 ea

			100	
RNX021	PLX0	21	I	PLE186
Hub Caps	for Steel	Wheels		
Defender,	Discover	уI		
Genuine		RNX021	\$	4.95
ProLine		PLX021	\$	1.95
Defender,	Genuine	RNE186	\$	8.95
Defender,	ProLine.	PLE186	\$	2.95

AND ROVER

ROVERS NORTH

PLW216W shown in Alpine white

	-			
RNW221		RN	IS066	
Lug Nuts For Steel Wheels				
Series III, Defender, Discovery I, RRClassic, Genuine, ea	RNS066	\$	4.49	
Series III, Defender, Discovery I, RRClassic, ProLine, eaF	PLS066	\$	1.31	
Locking Wheel Nuts, Steel Wheels, GenuineF	RNW221	\$	195.22	
Discovery II, RRP38A Steel wheel nut, GenuineF	RNQ821	\$	6.99	
Discovery II, RRP38A Steel wheel nut, ProLineF	PL0821	\$	2.99	
Lug Nuts For Alloy Wheels	A P			
Series III, Defender, Discovery I, RRClassic Stainless, GenuineF	RNX043	\$	19.95	
Series III, Defender, Discovery I, RRClassic Stainless, ProLineF	PLX043	\$	9.50	
Locking Wheel Nuts, Alloy Wheels, Genuine	RNW219	\$	201.28	
Cover, Locking Wheel Nuts, Genuine	RND706	\$	4.99	
Discovery II, RRP38A Stainless capped wheel nut, GenuineF	RNH565	\$	13.95	
Discovery II, RRP38A Stainless capped wheel nut, ProLine	PLH565	\$	5.95	
LR4 Lug Nut Alloy Wheel 2008 on, GenuineF	RNQ526	\$	12.98	
LR4 Lug Nut Alloy Wheel 2008 on, ProLineF	PLQ526	\$	7.95	



RVS Beadlock Alloy Wheels Includes wheel nut set. 16" x 7", 35mm offset, bead lock ready. Fits: Discovery II, Range Rover P38A Black TF106 \$ 269.00 ea Anthracite TF107 \$ 269.00 ea

4

Bead Lock Kit for RVS Alloy Wheel Fits RVS wheels; TF106, TF107, RNA100A, RNA100B Bead Lock Kit Set of 4, anthracite RNA100L \$ 689.00 Bead Lock Ring Single, anthracite RNA101L \$ 188.00

RNA5004

Vented Heavy Duty Steel Wheel

16" x 8", finished in satin black, fits 16" tubless tires up to 285/75. Includes 5 steel lug nuts. Fits: Discovery II, Range Rover P38A BlackRNA5004 \$ 98.00 ea





Sonax Wheel Cleaner Plus 500ml SWCP500 \$ 19.99

Defender Wheels

1.	Sawtooth 5-Spoke Alloy, 7Jx16, Set of 4 (includes center caps)PLS842-4	\$	1129.00	
	Sawtooth 5-Spoke Alloy, 7Jx16, Set of 5 (includes center caps)PLS842-5	\$	1399.00	
	Sawtooth 5-Spoke Alloy, 7Jx16 each, ProLinePLS842	\$	289.00	
	Centre Cap, Black & Silver Logo, GenuineRNS843	\$	18.69	
2.	Boost 5-Spoke Alloy, 7Jx16, Set of 4 (includes center caps)RNS862-4	\$	1498.00	
	Boost, 5-Spoke Alloy, 7Jx16, Set of 5 (includes center caps)RNS862-5	\$	1890.00	
	Centre Cap, Silver LogoRNC875	\$	13.95	
3.	Dual Finish Five-Spoke Alloy, 7Jx16, Set of 4			
	(does not include center caps)RNS863-4	\$	1989.00	
	Dual Finish Five-Spoke Alloy, 7Jx16, Set of 5			
	Dual 1 11131 1 196-500Ke Alloy, 70X10, 3et 01 5			
	(does not include center caps)RNS863-5	\$	2479.00	
		\$ \$	2479.00 26.55	
	(does not include center caps)RNS863-5	Ŧ		
4.	(does not include center caps)RNS863-5 Centre Cap, Green & Gold LogoRNS864	\$	26.55	



Kahn Designs' elegant sculpted alloy wheels evolved through artistic innovation and state-of-the-art manufacturing and materials technology. With expertise based on 20 years of persuing perfection, these 16" and 18" are the finest wheels we have ever offered.



\$ 24.95

\$ 11.95

RNH669

Kahn 16x8" Defend 1948

16" x 8", finished in silver, matte black and piano black with diamond cut finish,

265/75/R16 tires, direct fit original nuts. Fits: Defender 00040744

16	511ver		\$ 479.00	
16"	Diamond Cut .	COS16713	\$ 519.00	
16"	Matt Black	COS16712	\$ 479.00	
LR	Hubcaps			
Brig	ght Black	RNQ170	\$ 24.95	
Jev	veled	RNH669	\$ 11.95	

New

From Kahn Design X-Lander Grille with Headlamp Surrounds Made of high quality ABS material and comes ready to prime and paint. Suitable for both



Shown below-Kahn Defender Concept 17 wide body by A. Kahn Design with Defend 1983 18" wheels, Defender 90 Wide Track Arch Kit, Defender Military Front Grille, Defender Side Vents and Arch Kit Mesh Inserts.

Please inquire for other Kahn Defender products.

KFR1002



Kahn 20x9" Mondial 20" x 9", finished in volcanic black and piano black with diamond cut finish, direct fit original nuts. Fits: Defender 2003 on 20" Diamond Cut.....COS20711 \$639.00 20" Volcanic Black.COS20712 \$ 639.00 LR Hubcaps Bright BlackRNQ170 \$ 24.95 Jeweled......RNH669 \$ 11.95 Kahn Military Grille w/Mesh (shown below KFR1002 \$ 559.00

COS18713 Kahn 18x8" Defend 1983 18" x 8", finished in silver, matt black and piano black with diamond 18" Silver.....COS18711 \$ 549.00 18" Diamond Cut......COS18713 \$ 599.00 18" Matt Black COS18712 \$ 549.00 LR Hubcaps

COS18712



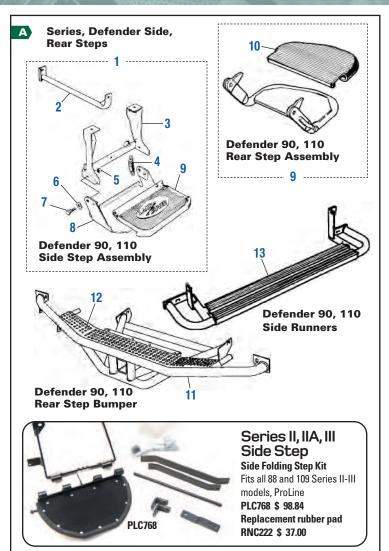


Bright BlackRNQ170

Jeweled.....RNH669

Rovers North - The Source for Classic Land Rover Parts 46

Side Steps, Folding Steps



A SERIES, DEFENDER SIDE, REAR STEPS

R	SERIES, DEFENDER SIDE, REAR STEPS		
1.	FOLDING SIDE STEP KIT DEFENDER, GENUINERNF367	\$	189.95
	FOLDING SIDE STEP KIT DEFENDER, PROLINEPLF367	\$	79.95
	SIDE FOLDING STEP DEFENDER 2007+RNJ846		232.18
	FOLDING SIDE STEP DEFENDER NEW STYLERNS588	\$	299.95
2.	BRACKET SIDE STEP SUPPORT DEFENDERRNE379	\$	29.66
3.	BRACKET - SIDE STEP MOUNT DEFENDER 90/110RNE344		POA
4.	SPRING - SIDE STEP - 90/110RNE294	\$	11.95
5.	FLANGE NUT M8RNH08	/ \$	1.04
6.	WASHERRNF419	\$	0.81
7.	PIVOT BOLT - SIDE STEP DEFENDER 90/110RNE343	\$	POA
8.	MAT SIDE STEP DEFENDERRNE300		39.95
9.	FOLDING STEP REAR DEFENDER, GENUINERNF368	\$	189.95
	FOLDING STEP REAR DEFENDER, PROLINEPLF368		79.95
10.	RUBBER MAT REAR FOLDING STEP DEFENDERRNE302	\$	46.23
11.	REAR STEP BUMPER DEFENDER 90RNQ64	\$	808.23
	REAR STEP BUMPER DEFENDER 110RNQ64	2 \$	808.23
12.	RUBBER MAT REAR STEP BUMPERRNQ16	5\$	155.36
13.	GENUINE SIDE RUNNER SET DEFENDER 90 BLACKRNB060	5\$	679.00
	PROLINE SIDE RUNNER SET DEFENDER 90 BLACKPLB066	\$	349.95
	SIDE RUNNER TUBULAR SIDESTEP PAIR BLACK -		
	DEFENDER 110 SWRNB065) \$	798.95
	SIDE STEP PAIR BLACK DEFENDER 90 2007 ON STYLERNQ674	\$	899.95
RO	CK SLIDERS		
	TF ROCK SLIDER SET WITH TREE GUARD DEFENDER 90		
	BLACK POWDER COATED FINISHTF801	\$	429.00
	ROCK SLIDER SET W/TREE GUARD 110 BLK PRTF810	\$	479.00



Defender Side Runners

Defender 90 Tubular Side Step, Pair, Black, GenuineRNB066\$ 679.00Defender 90 Tubular Side Step Pair, Black, ProLinePLB066\$ 349.95Defender 110 Station Wagon, Side Step, Pair BlackRNB069\$ 798.95



Defender Folding Steps

Side Folding Step Kit, Defender, Genuine		189.95
Side Folding Step Kit, Defender, ProLinePLF367	\$	79.95
Side Folding Step Defender 2007+, Genuine	\$	232.18
Rear Folding Step Kit, Defender, GenuineRNF3		189.95
Rear Folding Step Kit, Defender, ProLinePLI		79.95
Replacement Rubber Pad For Side Step ('07+ as well), GenuineRNE300		39.95
Rubber Mat For Rear Folding Step, Defender, Genuine	\$	46.23





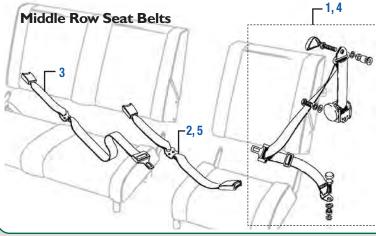
RNS807

Genuine Land Rover Side Steps						
Discovery I, Side Steps, GenuineRNA632	\$ 759.97					
Rear Folding Step, Discovery I & II, Genuine RNH239	\$ 269.95					
Rear Folding Step, Discovery II						
from VIN 1A298104, GenuineRNS807	\$ 245.81					
MAT REAR BUMPER STEP DISCOVERY IIRNS809	\$ 40.03					
SIDE STEP PAIR BLACK DEFENDER 90 2007 ON RN0674	\$ 899.95					

SERVICE REAR STEP DISCOVERY......RN0685 \$ 179.95

Interior - Series II, IIA, III & Defender Seat Belt Kits





Middle Row Seat Belt Set 109, 110 Station Wagons

(See page 49)

	auto non ocar bon out foo, no oradon tragono	
1.	Reel Assembly w/hardware & instructions, RH & LH, GenuineRNN250	\$ 229.95
	NEW Seat Belt, 3-Point Inertia Shoulder HarnessRSB007	\$ 119.00
2.	Middle Lap Double Buckle Assembly, Genuine	\$ 99.80
	NEW Rear Floor Mounted Double Buckle AssemblyRSB005	\$ 67.39
3.	Middle Lap Tongue, Buckle Assembly, Genuine	\$ 169.95
	NEW Middle Lap Tongue, Buckle AssemblyRSB006	\$ 69.99
Fo	rward Facing Optional Rear Seat Belts, NAS 90 Soft Top	
4.	Reel Assembly w/hardware & instructions, RH & LH, GenuineRNN862	\$ 259.95
	NEW Seat Belt, 3-Point Inertia Shoulder HarnessRSB007	\$ 119.00
5.	Rear Floor Mounted Double Buckle Assembly, Genuine	\$ 294.18









ROLL CAGE FULL EXTERNAL DEFENDER 90 HARDTOP

6 point full external bolt-in roll cage for vehicles with bulkhead. Please note that models between 1983-1988 had three raised ribs on the roof approx. 22mm (7/8") tall. This kind of roof does not work with our external roll cages as the hoops will clash with them. Finished roll cage provided with black powdercoat paint finish unless specified otherwise. Other colours available: grey, blue, silver, white and red. Roll cage can be provided unpainted by special request (no reduction in price). Made in the UK by Safety Devices. **RBL1087SSS \$2950.00**



ROLL CAGE FULL EXTERNAL DEFENDER 90 SOFT TOP

8 point multi-point external/internal bolt-in roll cage. Utilises existing hood which will need modification. Front legs are NAS style. Finished roll cage provided with black powdercoat paint finish unless specified otherwise. Other colours available: grey, silver, white and red. Roll cage can be provided unpainted by special request (no reduction in price). Roll Cage by Safety Devices. Fits: Defender 90 Soft Top 2-door (1983-present) **RBL1887SSS \$2895.95**





ROLL CAGE FULL DEFENDER 110 NAS SAFARI

8 point multi-point bolt-in full external/internal roll cage. Mounts to the chassis at 6 external points. Please note that models between 1983-1988 had three raised ribs on the roof approx 22mm (7/8") tall. This kind of roof does not work with our external roll cages as the hoops will clash with them, nor will it fit if the rear seat box is stepped in the rear corner. Finished roll cage provided with black powdercoat paint finish unless specified otherwise. Other colours available: grey, blue, silver, white and red. There is a surcharge for colours other than black. Roll cage can be provided unpainted by special request (no reduction in price). Total weight of roll cage including fitting kit: 124.5kgs. Installation time: approx 20 hours. (2 people, 1 day). Roll Cage by Safety Devices. Fits: Defender 110 Station Wagon 4-door (1983-present) **RBL1727SSS \$3499.00**



ROLL CAGE FULL EXTERNAL DEFENDER 110 2 DOOR

Full external multi-point bolt-in roll cage. Made to NAS Specification. Finished roll cage provided with black powdercoat paint finish unless specified otherwise. Other colours available: grey, charcoal grey, silver, white and red. Roll cage can be provided unpainted by special request. Roll Cage by Safety Devices. Fits: Defender 110 Hard Top 2-door (1983-present) **RBL1907SSS \$3199.95**

LAND ROVER DEFENDER DISCOVERY LR3 & LR4





SMART GEAR FOR THE WORLD'S TOUGHEST ADVENTURES

JCHO004

7AMCL20

GENERAL Accessories

ROOF RACK ACCESSORIESWOLF PACK STORAGE CONTAINERSSB0X008\$ 39.95DOUBLE 20 LITRE FUEL CAN HOLDER - BLACKJCH0004\$ 109.00SINGLE JERRY CAN HOLDERJCH0009\$ 79.95WATER TANK LOCKING TAPWTAN016\$ 21.95PREMIUM WATER TANK HOSE KITWTAN029\$ 29.95HI-LIFT JACK MOUNT BRACKETJADA007\$ 47.9545L WATER TANK WITH MOUNTWTAN030\$ 179.00RATCHETING SPADE/SHOVEL MOUNT BRACKETRRAC024\$ 47.95UNIVERSAL CORNER BRACKETSRRAC030\$ 69.95STAINLESS STEEL TIE DOWN RINGSRRAC025\$ 9.95ROOF RACK SKI/SNOWBOARDRRAC033\$ 135.00VEHICLE LADDER - 2 PIECE / LAND ROVER DEFENDER 90 & 110LALD001\$ 149.00STRATCHITS (PAIR)STRA034\$ 29.95LIGHTING, CAMPING GEARTBRA008\$ 223.00SIDE TABLE MOUNT TABLE, DEFENDERTBRA008\$ 223.00SIDE TABLE MOUNTING KIT, DEFENDERTBRA002\$ 21.9540"/1016mm LED FLOOD/SPOTRRAC046\$ 695.00UNIVERSAL ROOF RACK SPOTLIGHTRRAC046\$ 695.00UNIVERSAL ROOF RACK SPOTLIGHTRRAC022\$ 29.55SPARE TIRE MOUNT BB0 (ADJUSTS TO YOUR SPARE WHEEL)VACC023\$ 125.00					
DOUBLE 20 LITRE FUEL CAN HOLDER - BLACKJCH0004\$ 109.00SINGLE JERRY CAN HOLDERJCH0009\$ 79.95WATER TANK LOCKING TAPWTAN016\$ 21.95PREMIUM WATER TANK HOSE KITWTAN029\$ 29.95HI-LIFT JACK MOUNT BRACKETJADA007\$ 47.9545L WATER TANK WITH MOUNTWTAN030\$ 179.00RATCHETING SPADE/SHOVEL MOUNT BRACKETRRAC024\$ 47.95UNIVERSAL CORNER BRACKETSRRAC030\$ 69.95STAINLESS STEEL TIE DOWN RINGSRRAC025\$ 9.95ROOF RACK SKI/SNOWBOARDRRAC033\$ 135.00VEHICLE LADDER - 2 PIECE / LAND ROVER DEFENDER 90 & 110LALD001\$ 149.00STRATCHITS (PAIR)STRA034\$ 29.95LIGHTING, CAMPING GEARSTRA034\$ 223.00SIDE TABLE MOUNT TABLE, DEFENDERTBRA008\$ 223.00SIDE TABLE MOUNTING KIT, DEFENDERTBRA022\$ 21.9540"/1016mm LED FLOOD/SPOTRRAC046\$ 695.00UNIVERSAL ROOF RACK SPOTLIGHTRRAC022\$ 29.95		ROOF RACK ACCESSORIES			-
SINGLE JERRY CAN HOLDERJCH0009\$79.95WATER TANK LOCKING TAPWTAN016\$21.95PREMIUM WATER TANK HOSE KITWTAN029\$29.95HI-LIFT JACK MOUNT BRACKETJADA007\$47.9545L WATER TANK WITH MOUNTWTAN030\$179.00RATCHETING SPADE/SHOVEL MOUNT BRACKETRRAC024\$47.95UNIVERSAL CORNER BRACKETSRRAC030\$69.95STAINLESS STEEL TIE DOWN RINGSRRAC025\$9.95ROOF RACK SKI/SNOWBOARDRRAC033\$135.00VEHICLE LADDER - 2 PIECE / LAND ROVER DEFENDER 90 & 110LALD001\$149.00STRATCHITS (PAIR)STRA034\$29.95LIGHTING, CAMPING GEARSTRA034\$29.95STAINLESS SIDE MOUNT TABLE, DEFENDERTBRA008\$223.00SIDE TABLE MOUNTING KIT, DEFENDERTBRA002\$21.9540"/1016mm LED FLOOD/SPOTRRAC046\$695.00UNIVERSAL ROOF RACK SPOTLIGHTRRAC022\$29.95		WOLF PACK STORAGE CONTAINERS	.SBOX008	\$	39.95
WATER TANK LOCKING TAPWTAN016\$21.95PREMIUM WATER TANK HOSE KIT.WTAN029\$29.95HI-LIFT JACK MOUNT BRACKETJADA007\$47.9545L WATER TANK WITH MOUNTWTAN030\$179.00RATCHETING SPADE/SHOVEL MOUNT BRACKETRRAC024\$47.95UNIVERSAL CORNER BRACKETSRRAC030\$69.95STAINLESS STEEL TIE DOWN RINGSRRAC032\$9.95ROOF RACK SKI/SNOWBOARDRRAC033\$135.00VEHICLE LADDER - 2 PIECE / LAND ROVER DEFENDER 90 & 110LALD001\$149.00STRATCHITS (PAIR)STRA034\$29.95LIGHTING, CAMPING GEARSTRAINLESS SIDE MOUNT TABLE, DEFENDERTBRA008\$223.00SIDE TABLE MOUNTING KIT, DEFENDERTBRA002\$2.1.9540"/1016mm LED FLOOD/SPOTRRAC046\$695.00UNIVERSAL ROOF RACK SPOTLIGHTRRAC022\$2.9.55		DOUBLE 20 LITRE FUEL CAN HOLDER - BLACK	JCHO004	\$	109.00
PREMIUM WATER TANK HOSE KIT.WTAN029\$29.95HI-LIFT JACK MOUNT BRACKETJADA007\$47.9545L WATER TANK WITH MOUNTWTAN030\$179.00RATCHETING SPADE/SHOVEL MOUNT BRACKETRRAC024\$47.95UNIVERSAL CORNER BRACKETSRRAC030\$69.95STAINLESS STEEL TIE DOWN RINGSRRAC025\$9.95ROOF RACK SKI/SNOWBOARDRRAC033\$135.00VEHICLE LADDER - 2 PIECE / LAND ROVER DEFENDER 90 & 110LALD001\$149.00STRATCHITS (PAIR)STRA034\$29.95LIGHTING, CAMPING GEARSTRA034\$29.95STAINLESS SIDE MOUNT TABLE, DEFENDERTBRA008\$223.00SIDE TABLE MOUNTING KIT, DEFENDERTBRA022\$21.9540"/1016mm LED FLOOD/SPOTRRAC046\$695.00UNIVERSAL ROOF RACK SPOTLIGHTRRAC022\$29.95		SINGLE JERRY CAN HOLDER	JCHO009	\$	79.95
HI-LIFT JACK MOUNT BRACKETJADA007\$ 47.9545L WATER TANK WITH MOUNTWTAN030\$ 179.00RATCHETING SPADE/SHOVEL MOUNT BRACKETRRAC024\$ 47.95UNIVERSAL CORNER BRACKETSRRAC030\$ 69.95STAINLESS STEEL TIE DOWN RINGSRRAC025\$ 9.95ROOF RACK SKI/SNOWBOARDRRAC033\$ 135.00VEHICLE LADDER - 2 PIECE / LAND ROVER DEFENDER 90 & 110LALD001\$ 149.00STRATCHITS (PAIR)STRA034\$ 29.95LIGHTING, CAMPING GEARSTRA034\$ 223.00SIDE TABLE MOUNT TABLE, DEFENDERTBRA008\$ 223.00SIDE TABLE MOUNTING KIT, DEFENDERTBRA020\$ 21.9540"/1016mm LED FLOOD/SPOTRRAC046\$ 695.00UNIVERSAL ROOF RACK SPOTLIGHTRRAC022\$ 29.95	-	WATER TANK LOCKING TAP	WTAN016	\$	21.95
45L WATER TANK WITH MOUNTWTAN030\$ 179.00RATCHETING SPADE/SHOVEL MOUNT BRACKETRRAC024\$ 47.95UNIVERSAL CORNER BRACKETSRRAC030\$ 69.95STAINLESS STEEL TIE DOWN RINGSRRAC025\$ 9.95ROOF RACK SKI/SNOWBOARDRRAC030\$ 135.00VEHICLE LADDER - 2 PIECE / LAND ROVER DEFENDER 90 & 110LALD001\$ 149.00STRATCHITS (PAIR)STRA034\$ 29.95LIGHTING, CAMPING GEARSTRA034\$ 223.00SIDE TABLE MOUNT TABLE, DEFENDERTBRA008\$ 223.00SIDE TABLE MOUNTING KIT, DEFENDERTBRA022\$ 21.9540"/1016mm LED FLOOD/SPOTRRAC046\$ 695.00UNIVERSAL ROOF RACK SPOTLIGHTRRAC022\$ 29.95		PREMIUM WATER TANK HOSE KIT	WTAN029	\$	29.95
RATCHETING SPADE/SHOVEL MOUNT BRACKETRRAC024\$47.95UNIVERSAL CORNER BRACKETSRRAC030\$69.95STAINLESS STEEL TIE DOWN RINGSRRAC025\$9.95ROOF RACK SKI/SNOWBOARDRRAC033\$135.00VEHICLE LADDER - 2 PIECE / LAND ROVER DEFENDER 90 & 110LALD001\$149.00STRATCHITS (PAIR)STRA034\$29.95LIGHTING, CAMPING GEARSTAINLESS SIDE MOUNT TABLE, DEFENDERTBRA008\$223.00SIDE TABLE MOUNTING KIT, DEFENDERTBRA002\$21.9540"/1016mm LED FLOOD/SPOTRRAC046\$695.00UNIVERSAL ROOF RACK SPOTLIGHTRRAC022\$29.95	-	HI-LIFT JACK MOUNT BRACKET	JADA007	\$	47.95
UNIVERSAL CORNER BRACKETSRRAC030\$ 69.95STAINLESS STEEL TIE DOWN RINGSRRAC025\$ 9.95ROOF RACK SKI/SNOWBOARDRRAC03\$ 135.00VEHICLE LADDER - 2 PIECE / LAND ROVER DEFENDER 90 & 110LALD001\$ 149.00STRATCHITS (PAIR)STRA034\$ 29.95LIGHTING, CAMPING GEARSTAINLESS SIDE MOUNT TABLE, DEFENDERTBRA008\$ 223.00SIDE TABLE MOUNTING KIT, DEFENDERTBRA002\$ 21.9540"/1016mm LED FLOOD/SPOTRRAC046\$ 695.00UNIVERSAL ROOF RACK SPOTLIGHTRRAC022\$ 29.95		45L WATER TANK WITH MOUNT	WTAN030	\$	179.00
UNIVERSAL CORNER BRACKETSRRAC030\$ 69.95STAINLESS STEEL TIE DOWN RINGSRRAC025\$ 9.95ROOF RACK SKI/SNOWBOARDRRAC03\$ 135.00VEHICLE LADDER - 2 PIECE / LAND ROVER DEFENDER 90 & 110LALD001\$ 149.00STRATCHITS (PAIR)STRA034\$ 29.95LIGHTING, CAMPING GEARSTAINLESS SIDE MOUNT TABLE, DEFENDERTBRA008\$ 223.00SIDE TABLE MOUNTING KIT, DEFENDERTBRA002\$ 21.9540"/1016mm LED FLOOD/SPOTRRAC046\$ 695.00UNIVERSAL ROOF RACK SPOTLIGHTRRAC022\$ 29.95		RATCHETING SPADE/SHOVEL MOUNT BRACKET	.RRAC024	\$	47.95
ROOF RACK SKI/SNOWBOARDRRAC003\$ 135.00VEHICLE LADDER - 2 PIECE / LAND ROVER DEFENDER 90 & 110LALD001\$ 149.00STRATCHITS (PAIR)STRA034\$ 29.95LIGHTING, CAMPING GEARSTAINLESS SIDE MOUNT TABLE, DEFENDER.TBRA008\$ 223.00SIDE TABLE MOUNTING KIT, DEFENDER.TBRA002\$ 21.9540"/1016mm LED FLOOD/SPOTRRAC046\$ 695.00UNIVERSAL ROOF RACK SPOTLIGHTRRAC022\$ 29.95		UNIVERSAL CORNER BRACKETS	.RRAC030	\$	69.95
VEHICLE LADDER - 2 PIECE / LAND ROVER DEFENDER 90 & 110LALD001\$ 149.00STRATCHITS (PAIR)STRA034\$ 29.95LIGHTING, CAMPING GEARTBRA008\$ 223.00STAINLESS SIDE MOUNT TABLE, DEFENDERTBRA008\$ 223.00SIDE TABLE MOUNTING KIT, DEFENDERTBRA002\$ 21.9540"/1016mm LED FLOOD/SPOTRRAC046\$ 695.00UNIVERSAL ROOF RACK SPOTLIGHTRRAC022\$ 29.95	5	STAINLESS STEEL TIE DOWN RINGS	.RRAC025	\$	9.95
STRATCHITS (PAIR)STRA034\$29.95LIGHTING, CAMPING GEARSTAINLESS SIDE MOUNT TABLE, DEFENDERTBRA008\$223.00SIDE TABLE MOUNTING KIT, DEFENDERTBRA002\$21.9540"/1016mm LED FLOOD/SPOTRRAC046\$695.00UNIVERSAL ROOF RACK SPOTLIGHTRRAC022\$2.9.95		ROOF RACK SKI/SNOWBOARD	.RRAC003	\$	135.00
LIGHTING, CAMPING GEAR STAINLESS SIDE MOUNT TABLE, DEFENDER. TBRA008 \$ 223.00 SIDE TABLE MOUNTING KIT, DEFENDER. TBRA002 \$ 21.95 40"/1016mm LED FLOOD/SPOT. RRAC046 \$ 695.00 UNIVERSAL ROOF RACK SPOTLIGHT. RRAC022 \$ 29.95		VEHICLE LADDER - 2 PIECE / LAND ROVER DEFENDER 90 & 110	LALD001	\$	149.00
LIGHTING, CAMPING GEAR STAINLESS SIDE MOUNT TABLE, DEFENDER. TBRA008 \$ 223.00 SIDE TABLE MOUNTING KIT, DEFENDER. TBRA002 \$ 21.95 40"/1016mm LED FLOOD/SPOT. RRAC046 \$ 695.00 UNIVERSAL ROOF RACK SPOTLIGHT. RRAC022 \$ 29.95		STRATCHITS (PAIR)	STRA034	\$	29.95
SIDE TABLE MOUNTING KIT, DEFENDER. TBRA002 \$ 21.95 40"/1016mm LED FLOOD/SPOT RRAC046 \$ 695.00 UNIVERSAL ROOF RACK SPOTLIGHT RRAC022 \$ 29.95			San Press		A REAL
40"/1016mm LED FLOOD/SPOT RRAC046 \$ 695.00 UNIVERSAL ROOF RACK SPOTLIGHT RRAC022 \$ 29.95		STAINLESS SIDE MOUNT TABLE, DEFENDER	TBRA008	\$	223.00
40"/1016mm LED FLOOD/SPOT RRAC046 \$ 695.00 UNIVERSAL ROOF RACK SPOTLIGHT RRAC022 \$ 29.95		SIDE TABLE MOUNTING KIT, DEFENDER	TBRA002	\$	21.95
UNIVERSAL ROOF RACK SPOTLIGHT. RRAC022 \$ 29.95	dell'	40"/1016mm LED FLOOD/SPOT	RRAC046	\$	695.00
	AT NO	UNIVERSAL ROOF RACK SPOTLIGHT	RRAC022	\$	29.95
The second s			CONTRACTOR OF A DESCRIPTION OF A DESCRIP	\$	125.00
	1	the provide the second second	Sevel 1	3.	STA P

DEFENDER Accessories

ROOF RACKS	100 12002
SLIMLINE II FULL RACK - TALL / LAND ROVER DE	FENDER 90KI
SLIMLINE II FULL RACK - TALL / LAND ROVER DEI	FENDER 110KI
SLIMLINE II FULL RACK D110	K
SLIMLINE II HALF RACK D110	K
SLIMLINE II FULL RACK - D90	K
1400MM LOAD BARS - DEFENDER	K
CONTRACTOR OF THE OWNER AND DESCRIPTION OF THE OWNER AND DESCRIPTION OF THE OWNER AND DESCRIPTION OF THE OWNER	and the second sec

LR3 / LR4 Accessories

STORAGE SYSTEMS / WATER SOLUTIONS FRONT RUNNER DRAWERS, LR3 & LR4 ... WOLF PACK STORAGE CONTAINERS (for SSDR002). **ROOF RACKS** SLIMLINE II FULL RACK - FOOT RAIL, LR3 & LR4 **SLIMLINE II HALF RACK - FOOT RAIL, LR3 & LR4**

RLD007T \$1080.00 RLD003T \$1399.00 RLDT03T \$1399.00 RLD005T \$ 933.00 RLDT07T \$1080.00 RLD008 \$ 293.00

SSDR002 \$1592.00 SB0X008 ¢. 39.95 ..KRLD022T \$1087.00 KRLD023T \$ 788.00





FRONT RUNNER | GET AHEAD OF THE PACK Africa proven gear for your vehicle. www.roversnorth.com



Series II, IIA, III Interior

duct Infor

EXT371-BV


Standard Front Seats in Black Vinyl

Exmoor Trim produce a range of Series II-III seating

that is simply as good as it gets. The front seat cushions and squabs use modern high quality foam, have superb feel and ride. Fitted with the metal back plates beautifully reproduced as original and not with a substandard wooden frame—an important safety factor. The Standard, Elephant Hide and Deluxe seat backs are supplied with new pivot bolts, nylon washers and locking bolts, if you require leather retaining straps then these are available separately. Seat belts not included, see page 48.

\$ 429.00	Centre BottomEXT377-BV	\$	47.00	
	Centre Back w/Fixing PinsEXT376-BV	\$	89.50	
\$ 68.00	Outer Back w/Fixing BoltsEXT372-BV	\$	90.36	
\$ 69.00	Outer Back w/Fixing PinsEXT373-BV	\$	90.36	
\$ \$ \$	\$ 68.00	Centre Back w/Fixing PinsEXT376-BV \$ 68.00 Outer Back w/Fixing BoltsEXT372-BV	Centre Back w/Fixing PinsEXT376-BV \$ \$ 68.00 Outer Back w/Fixing BoltsEXT372-BV \$	Centre Back w/Fixing PinsEXT376-BV \$ 89.50 \$ 68.00 Outer Back w/Fixing BoltsEXT372-BV \$ 90.36

Trim and Fabric Choices



EXT371-EHG

Standard Front Seats in Elephant Hide Grey Vinyl

seating was introduced into mainstream Land Rover production in 1954, and used to great effect in the Series II and IIA interiors.

At the time there were on average 1700 Land Rovers rolling off the production line a week. Taking in to account model variations and seating types, the result was over 1000 seats a day going through the exceptionally busy trim shop. We now have a material that's a superb reproduction and gives all of the features that are so important if restoring these historic vehicles. Now manufactured with modern quality vinyls that give the same effect and long life as this classic material has done for over 40 years. Seat belts not included.

Seat Cushion Set in Elephant Hide Grey Vinyl

 Front Set of 6 Cushions
 EXT371-EHG \$ 637.22

 Individual Seat Cushions in Elephant Hide Vinyl

 Outer Bottom Non-Adj.

 Outer Bottom for Adj. Tray...EXT375-EHG \$ 99.79

Centre BottomEXT377-EHG\$93.50Centre Back with Fixing Pins.EXT376-EHG\$122.38Outer Back with Fixing Bolts.EXT372-EHG\$139.00Outer Back with Fixing Pins.EXT373-EHG\$139.00

Product Information

Deluxe Front Seats in Black Vinyl

This style of deluxe front seats was used throughout the production run of the Series III Land Rover with its distinctive sculptured design and face fluting running from front to back in the centre panels of the seats. The centre seat back mounts with pin type fittings and the outer seat backs mount with fixing bolts that use internal threads for securing upright into adjustable trays.

Seat Cushion Set in Deluxe Black Vinyl

Front Set of 6 CushionsEXT378-1	\$	459.00	
Individual Deluxe Seat Cushions in B	lack \	Vinyl	
Outer Bottom for Adj. TrayEXT378-3	\$	78.50	

Centre Bottom	EXT378-5	\$ 62.50
Outer Back w/Fixing Bolts	EXT378-2	\$ 89.75
Centre Back w/Fixing Pins	EXT378-4	\$ 77.07



Series II, IIA, III Interior

NEW Product Information

Extreme MKII Hi-Back Front Seat Assembly

The all new Mk II Hi-Back Extreme offers Series owners the latest in front seat safety and comfort. Features include internal steel frame, enhanced side bolsters, twin stalk adjustable head rest and a large rear storage pocket. Available with optional heat and lumbar for enhanced comfort. Will fit fit fixed, or adjustable seat bases. Made to special order in the UK. **FITS:** Series II, IIA, III 88 & 109 front outer seat position, all models except Air Portable

> "Lightweight" 88.



EXT370-B

NEW Extreme MKII Hi-Back Front Seat Assembly

Includes one base and r	natching back		
Black Vinyl	EXT370-BV	\$ 392.75	
Dark Grey Vinyl	EXT370-DGV	\$ 392.75	
Caviar	EXT370-CA	\$ 405.50	

MagicComfort MSH50



EXT370-TC	\$	428.67	I
EXT370-LRB	\$	428.67	I
EXT370-BL	\$	614.04	I
EXT370-LRBK	\$	428.67	I
	EXT370-LRB	EXT370-LRB \$	EXT370-TC \$ 428.67 EXT370-LRB \$ 428.67 EXT370-BL \$ 614.04 EXT370-LRBK \$ 428.67

Elephant Hide Grey vinyl seat set EXT371-EHG installed with Moulded Matting System EXT009-11.

Series II-III Moulded Matting System

One-piece insulated rubber for superior sound proofing and ware durability. Approved by Land Rover. "This is the Kit." **EXT009-11 \$ 799.00**

Series IIA-III Trim Kit, Footwell Area Identical to original LHD Series 1959 - 1984 trim. Kits include lower dash trim, kick panel top and outer side trim, tunnel cover trim and seat box trim. Available in Black Hardura coated felt with bound edges. Hard wearing and easy to clean. Fits: Series IIA-III, 4cyl,

LHD. Will require some



EXT009-11

trimming when fitted to early Series II-IIA positive earth models, and RHD models. Will not fit 88 Air Portable, V8 109, and 6 cylinder 109 models.

ProLine Trim Kit with original felt backingRNI0001	\$ 239.00
Tunnel Cover only, original felt backingRNC128	\$ 89.90

Seat Heater Kits for two seats.

Goes great with our retrim kits or added to your existing front or rear seats. Sold in pairs. Includes wiring loom & Hi / Low Switches and instructions.

WAECO Seat Heater Kits

Easy to install DIY kit, fits into all types of Land Rover Seats. EXT010-2 \$ 139.00 Custom installed when ordering a new seat pair. EXT010-2IN \$ 198.00

Get Heated this Winter!

Enjoy a nice warm bum this winter with our WAECO "Einbau-Sitzheizung" (Set Heater Insert) for your Series II-IIIA seats. Combine with a lumbar kit for the ultimate back and driving comfort. Now available in the new Extreme MKII Hi-Back Front Seats, both Seat Heater or Lumbar kit can be ordered as an easy to install DIT kit, or factory installed.



EXT009-11

Lumbar Kit for one seat

The lumbar pad inflates simply by squeezing the inflatable ball that fits into the palm of your hand until you reach the desired shape. To release the pressure, simply press the release button in front of the ball.

Easy to install DIY kits	EXT010-1	\$ 79.00
Custom installed when ordering a new single seat	EXT010-1IN	\$ 79.00

in the	s 0
Finbau-Sitzheizung	- to
fortacilit saint langifor	ir
	L

WAECO

0

EXT010-2



Defender Interior

Defender Interio

Defender Standard Front Seats

The Standard Defender front replacement seat from Exmoor Trim is supplied complete with runners and all fixings. This is a direct replacement seat for the original front seating used up to 2007 in all Defenders. The seat base is removable, the headrest is adjustable, with reclining seat backs, rear pockets and smooth sliding runners. Don't settle for less, safety matters. Approved by Vehicle Certification Agency (VCA). Mark 1 Impact Tested (Millbrook Testing Ground). Approved worldwide and certification supplied with every seat.

> Add Factory Installed Heat or Lumbar support to any seat, see p55.

> > EXT304-XSBR

Trim and Fabric Choices - Standard Defender seats as fitted to 1993-1997 NAS specification vehicles.

Note: Additional fabric selections are also available by special order on standard Defender seats, please see page 52 for swatches.



Twill Vinyl, grey lower vinyl -1995 NAS Soft Top & 1997 SW



Car Denim Vinyl, black lower vinyl -1994 NAS Models & 1997 Soft Tops



Rear pocket as fitted to Standard Defender NAS seats



Moorland Cloth is now NLA-1993 & 1995 90/110 NAS SW

Knob Recline Lever PLF503 \$ 7.95

Defender Front Seats

LH, Black VinylEXT304-E	3V \$ 642.31	LH, Blk Span MondusEXT304-BSM \$ 68	33.40
RH, Black VinylEXT303-E	3V \$ 642.31	RH, Blk Span MondusEXT303-BSM \$ 68	33.40
LH, Dark Grey VinylEXT304-I	OGV \$ 642.31	LH, XS 1/2 Leather EXT304-XSBR \$ 75	54.76
RH, Dark Grey VinylEXT303-I	OGV \$ 642.31	RH, XS 1/2 LeatherEXT303-XSBR \$ 75	54.76
LH, CaviarEXT304-0	CA \$ 670.42	LH, Grey LeatherEXT304-GL \$ 79	38.02
RH, CaviarEXT303-0	CA \$ 670.42	RH, Grey LeatherEXT303-GL \$ 79	38.02
LH, Twill VinylEXT304-E	DT \$ 646.63	LH, Black LeatherEXT304-BL \$ 79	38.02
RH, Twill VinylEXT303-E	DT \$ 646.63	RH, Black Leather EXT303-BL \$ 79	38.02
LH, Car Denim Vinyl EX9605N	AS \$ 669.43	LH, Logo TanEXT304-LRB \$ 67	/0.42
RH, Car Denim VinylEX9606N	AS \$ 669.43	RH, Logo TanEXT303-LRB \$ 67	/0.42
LH, TechnoEXT304-7	C \$ 670.42	LH, Logo BlackEXT304-LRBK \$ 68	33.40
RH, TechnoEXT303-1	°C \$ 670.42	RH, Logo BlackEXT303-LRBK \$ 68	33.40



Product Information

Defender Front Seat Retrim Kits

Exmoor Trim offers the Defender front seat kit as an alternative to replacing your entire front seat. This kit has been assembled with the vehicle restorer foremost in mind, allowing the individual to replace all the important external and internal small components that make all the difference to the finished job.

These kits only use OEM Denim and OEM vinyl sides and rear materials. The Retrim kits include all new foams and seat & headrest covers and spray adhesive. You are guaranteed to be able to strip your seats down, restore all the seat base foams and the covers in the

knowledge that all the seat components you need to finish your seat restoration are to hand.

Standard Single Seat	Retrim Kits		
Includes; foams, back,	bottom, head	lre	st
covers and spray adhe	esive.		
Black Vinyl	EXT315-BV	\$	161.00
Dark Grey Vinyl	EXT315-DGV	\$	161.10
Caviar	EXT315-CA	\$	171.36
Techno	EXT315-TC	\$	195.00
Twill Vinyl, NAS spec	EXT315-DT	\$	163.36
Car Denim, NAS spec	EXT315-NAS	\$	169.00
Moorland	EXT315-MR	\$	229.00
XS 1/2 Leather	EXT315-XSBR	\$	261.18
Two Front Seat Retrim	Cits		
Pair, Dark Granite Leather	EXT316-GL	\$	589.00
Pair, Techno		\$	323.01
Pair, G4	EXT316-G4	\$	400.09

Ρ	air, Logo Black	.EXT316-LRBK	\$ 481.29	
Ρ	air, Logo Brown	EXT316-LRB	\$ 376.63	
Ρ	air, Denim Twill NAS	.EXT316-DT	\$ 308.31	
Ρ	air, Diamond White XS	.EXT316-DWXS	\$ 421.72	
Ρ	air, Diamond Red XS	.EXT316-DRXS	\$ 421.72	
Ρ	air, Diamond Black XS	.EXT316-DBXS	\$ 421.72	
Ρ	air, Dark Grey Vinyl	EXT316-DGV	\$ 297.25	
Ρ	air, Caviar	.EXT316-CA	\$ 308.31	
Ρ	air, Black Vinyl	.EXT316-BV	\$ 297.25	
Ρ	air, Span Mondus	.EXT316-BSM	\$ 451.99	
P	air, XS Black Rack	.EXT316-XSBR	\$ 544.50	

EXT315-DT

Foam Replacement Cushions

1	Seat Base Front Outer	EX3422	\$ 69.50
9	Seat Back Front	EX776A	\$ 76.50

54 Rovers North - The Source for Classic Land Rover Parts






NEW

Extended Defender Outer Seat Base These new longer

These new longe seat bases give superb support under your legs with standard raised sides for easy access. A direct replace-



ment for standard seat bases, these are now available in all fabric options shown on page 52.

To Install you simply clip out and clip in the new extended seat base it could not be easier. This is just what every Land Rover owner needs, a bit better support on and off-road which

you get with this high grade moulded internal foam for long life. These do give very good support for your legs and more so for the taller driver, coupled with our seat risers purchased separately to make a very good package.

Fits all Land Rover Genuine seats and Exmoor Trim Defender front	outer seat asse	mblies.
Twill Vinyl bottom cushion Driver/PassE	XT332-DT \$	190.31
Car Denim Vinyl bottom cushion Driver/PassE	XT332-NAS \$	194.64
Dark Grey Vinyl bottom cushion Driver/PassE	XT332-DGV \$	183.83
Black Vinyl, Driver/PassE	XT332-BV \$	183.83

RNA872

MagicComfort MSH50

22

Linbau-Sitzheizur

WAECO

SEAT RISER SET FOR ONE FRONT SEAT DEFENDER 1984-2012 RNA872 \$ 85.80

Seat Heater Kits for two seats.

Goes great with our retrim kits or added to your existing front or rear seats. Sold in pairs. Includes wiring loom & Hi / Low Switches and instructions.

Easy to install DIY kit, fits into all types of Land Rover Seats. EXT010-2 \$ 139.00 Custom installed when ordering a new seat pair EXT010-2IN \$ 198.00

EXT300-DXS

NEW

The Defender Elite Seat MK2

is our most popular front seat for Series and Defender models. The Defender Elite seat has unsurpassed comfort, support, style and hold. Raised bolsters in the seat bottom and back give excellent longitudinal hold. A higher back also adds to superior comfort and support with advanced lumbar support. Reclines with adjustable twin stalk headrest and removable seat base for battery/storage access. Rear pocket as standard.

Also included as standard are pneumatic lumbar supports and seat heaters. A good all round seat ideal for on or off-road use. Our constant focus on quality with all our products ensures you get the best. Approved by Vehicle Certification Agency (VCA). Mark 1 Impact Tested (Millbrook Testing Ground). Approved worldwide and certification supplied with every seat. **Sold in pairs**.

Defender Elite Seat MK2

Pair, Diamond XS	.EXT300-DXS	\$2608.78
Pair, Black Vinyl	EXT300-BV	\$1943.80
Pair, Dark Grey Vinyl	EXT300-DGV	\$1943.80
Pair, Denim Twill Vinyl	EXT300-DT	\$1994.95
Pair, Techno	EXT300-TC	\$2035.87

Pair, Blk Span Mondus..EXT300-BSM \$2087.02 Pair, XS 1/2 LeatherEXT300-XSBR \$2578.09 Pair, Grey LeatherEXT300-GL \$2844.08 Pair, Black LeatherEXT300-BL \$2844.08 Pair, Logo BlackEXT300-LRBK \$2015.41

Lumbar Kit for One Seat

The lumbar pad inflates simply by squeezing the inflatable ball that fits into the palm of your hand until you reach the desired shape. To release the pressure, simply press the release button in front of the ball. Easy to install DIY kits EXT010-1 \$ 79.00 Custom installed in a new single seat. EXT010-1IN \$ 79.00



al

take yourself on an adventure



Defender Interior

Premium High Back 2nd Row Seats Pioneering Style & Comfort

Introducing the Premium High back seat for second row passengers in 109 and 110 Station Wagons.

Sold as single seats to be installed in any varity of combinations you choose. These are available as right hand, centre and left hand assemblies.

Each seat includes; seat base, under body mounting plate and mounting hardware. The seats utilise the existing second row seat belt configuration so there is no need to adapt your belts or you can purchase new seat belts from Rovers North.

Approved for child seats 0 to 6 months and booster seats 6 months onwards. The design shape of the seat has been specifically developed to hold a child restraint in place and the seats backs are all individually adjustable with a recliner action. Not isofix compatible.

Premium Key Features

- Improved leg room
- Rear storage pockets
- Individual seat back adjustment
- Adjustable twin stalk removable headrest
- Fold down seat backs
- Child seat SAFE
- · Easy to install

pre/liun

Add Factory Installed Heat or Lumbar support to any seat, see p 55.



Above: Shown with premium Loc-Box fitted in centre seat position.

- Available Combinations
- Single RH or LH seat
- Two outside seats with walk-through isle
- Two outside seats with centre cubby box
- Three seats in a row



Two outside seats with walk-through isle shown providing easy access to rear lock and fold seats.



Premium High Back 2nd Row Seats

T Termum Trigit Dack Zil	u now ocats		
Black Vinyl, LH	EXT010-3LH-BV	\$ 867.88	
Black Vinyl, Centre	EXT010-3C-BV	\$ 867.88	
Black Vinyl, RH	EXT010-3RH-BV	\$ 867.88	
Dark Grey Vinyl, LH	EXT010-3LH-DGV	\$ 867.88	
Dark Grey Vinyl, Centre	EXT010-3C-DGV	\$ 867.88	
Dark Grey Vinyl, RH	EXT010-3RH-CGV	\$ 867.88	
Caviar, LH	EXT010-3LH-CA	\$ 884.61	
Caviar, Centre		\$ 884.61	
Caviar, RH	EXT010-3RH-CA	\$ 869.00	
Denim Twill, LH	EXT010-3LH-DT	\$ 889.08	
Denim Twill, Centre	EXT010-3C-DT	\$ 889.08	
Denim Twill, RH	EXT010-3RH-DT	\$ 889.08	
Techno, LH		\$ 899.00	
Techno, Centre	EXT010-3C-TC	\$ 913.65	
Techno, RH	EXT010-3RH-TC	\$ 913.65	
Logo Tan, LH	EXT010-3LH-LRB	\$ 899.00	
Logo Tan, Centre	EXT010-3C-LRB	\$ 918.12	
Logo Tan, RH	EXT010-3RH-LRB	\$ 899.00	
Blk Span Mondus, LH	EXT010-3LH-BSM	\$ 918.12	
Blk Sp Mondus, Centre	EXT010-3C-BSM	\$ 918.12	
Blk Span Mondus, RH	EXT010-3RH-BSM	\$ 899.00	

XS Blk Rack, LH EXT010-3LH-XSBR \$ 1016.41	
XS Blk Rack, CentreEXT010-3C-XSBR \$ 1016.41	
XS Blk Rack, RHEXT010-3RH-XSBR \$ 1016.41	
Logo Black, LH EXT010-3LH-LRBK \$ 899.00	
Logo Black, CentreEXT010-3C-LRBK \$ 918.12	
Logo Black, RHEXT010-3RH-LRBK \$ 899.00	
Diamond XS, LHEXT010-3LH-DXS \$ 1049.92	
Diamond XS, CentreEXT010-3C-DXS \$1049.92	
Diamond XS, RHEXT010-3RH-DXS \$ 1049.92	
Diamond XS White, LH EXT010-3LH-DXSW \$ 918.12	
Diamond XS W, CentreEXT010-3C-DXSW \$ 918.12	
Diamond XS White, RHEXT010-3RH-DXSW \$ 918.12	
Diamond XS Red, LHEXT010-3LH-DRXS \$ 918.12	
Diamond XS R, Centre EXT010-3C-DRXS \$ 918.12	
Diamond XS Red, RHEXT010-3RH-DRXS \$ 918.12	
Diamond XS Blk, LHEXT010-3LH-DXSB \$ 918.12	
Diamond XS B, CentreEXT010-3C-DXSB \$ 918.12	
Diamond XS Blk, RHEXT010-3RH-DXSB \$ 918.12	



a

EXT054-DXS



Defender Interior

XS Black Rack

Product Info

Rear Jump Seats		
Twill vinyl	EXT050-DT	\$219.00
Black Vinyl	EXT050-BV	\$219.00
Moorland cloth	EXT050-MR	\$249.00
Elephant grey vinyl	EXT050-EHG	\$214.46
Car Denim	EX9607NAS	\$248.00
Black Leather	EXT050-BL	\$369.00
Black Mondus Cloth	EXT050-BSM	\$240.24
Diamond Black XS	EXT050-DBXS	\$237.89
Dark Grey vinyl	EXT050-DGV	\$229.00

EXT050-BV

..EXT050-XSBR \$319.00

EXT050-MR

Product Information

Inward	Facing	Fold	Up	Seats

	-		
Black Vinyl	EXT054-BV	\$ 260.05	
Caviar	EXT054-CA	\$ 271.93	
Diamond Black XS	EXT054-DBXS	\$ 324.40	
Dark Grey Vinyl	EXT054-DGV	\$ 262.28	
Diamond Red XS	EXT054-DRXS	\$ 324.40	
Denim Twill Vinyl	EXT054-DT	\$ 271.93	
Diamond White XS	EXT054-DWXS	\$ 324.40	
G4 Style	EXT054-G4	\$ 321.32	
Grey Leather	EXT054-GL	\$ 475.78	
LR Logo Brown	EXT054-LRB	\$ 288.25	
LR Logo Black	EXT054-LRBK	\$ 312.32	
Techno		\$ 288.25	
XS 1/2 Leather	EXT054-XSBR	\$ 421.72	
Black Leather		\$ 475.78	
Diamond XS	EXT054-DXS	\$ 428.20	
Black Span/Mondus Cloth	EXT054-BSM	\$ 313.82	

and the second

Product Informat

PREM316-2CD

EXT054-DGV

Rear Side Bench Seat Assembly

ation

Product Infor

Optional folding, side facing, seat assembly as fitted to Series II through Defender up to 2007. Each seat is supplied with mounting hardware and retaining strap. Requires two lap type seat belts, see page 48. Folds up for additional storage when not in use. Available in all trip colours shown on page 52.

able in all trim colours shown on page 52 by special order.

Available Options

Rear Side 2-Man Bench Seat Kit, Elephant Hide, Galvanized FrameEXT003-EHG	\$ 248.00
Rear Side 2-Man Bench Seat Kit in Black Vinyl, Galvanized FrameEXT003-BV	\$ 229.00
Rear Side Bench Seat Kit in Black Vinyl, Black FramePLB711	\$ 129.00
Bottom Cushion only in Black VinylPLB708	\$ 48.20
Bottom Cushion only in Elephant Hide VinylEXT005-EHG	\$ 69.50
Rear Side 3-Man Bench Seat Kit, Black Vinyl, Black FrameEXT006-BV	\$ 269.00
Rear Side 3-Man Bench Seat Kit, Techno, Black FrameEXT006-TC	\$ 319.95

Defender NAS 90 Rear Seat Refurb and Retrim Kits, 110 60/40 kit

Exmoor Trim offers the NAS Bench seat refurb kit designed with the vehicle restorer in mind. Includes all base and back seat foams and trim covers with retaining clips. Uses OEM Car Denim vinyl fabric with high quality UV resistant black vinyl sides and rear. **Optional NAS 90 Forward Facing Bench Refurb Kit**

Car Denim with Foams, Black Vinyl Sides and Back......PREM316-2CD\$ 573.10Optional NAS 90 Forward Facing Rear Bench Seat Retrim Kit...EXT331-10NAS\$ 370.90Retrim Kit 60/40 Seat NAS Defender 110, Car Denim VinylEXT354-NAS\$ 439.00

(800) 403-7591 www.roversnorth.com 57

EXT331-10NAS



Defender Interior

Defender Headliner Sets





.EXT405-4 \$1029.00

w/ FACTORY SUN ROOF.....

Defender Interior Front Door Panel RH + LH Set This door panel set is manufactured to fit 2-piece front doors on Land Rover Series III and Defender 90 vehicles fitted with anti-burst door latches. Replicas of the original that are NLA, speaker area is not precut to allow for varying sizes. Front Door Panel, Includes mounting hardware & instructions.......RNA4700 \$ 389.00 Interior Door Handle, Defender 90, 110, Genuine, Also fits Series ...RNF474 \$ 4.99



Rear Door Panel, Dark Grey (shown above)RNA2101 \$ 211	
	.99

Defender 90/110 Air Conditioning Kits Update your Defender with the latest R134A Air Conditioning system as supplied on 2004 Defenders.

Update your Defender with the latest R134A Air Conditioning system as supplied on 2004 Defenders. Our exclusive Air Conditioning Kit for Defenders incorporates many improved components and features, including better ventilation and blower capacity for a faster, colder air. Includes; Lower dash fascia unit, blowers, compressor, lines, hoses, fittings, pulley, tensioner belt, evaporator, condensor and fan unit, receiver-drier, all hardware and fitting instructions.

Defender 90/110, 300 TDI, LHD	\$ 3399.00
Defender 90/110, 3.9L V8, LHD	\$ 3399.00
Defender 90/110, 4.0L V8, LHD	\$ 3960.00

RNA4600

ex

Defender Radio Housing Keep your eyes on the road. Makes for easy tuning and adjustments while driving. Can be used for a separate CB installation too. RNH512 \$ 119.95



Series Interior Trim

Front Door Interior Trim Set, Series IIA, III, RH+LH, Black Vin	yl EXT382-10 \$	314.76
Front Door Interior Trim Set, Series IIA, III, RH+LH, Elephant H	lide EXT382-25 \$	399.00
Middle Door Panel Upper 109", RH, Black Vinyl	EXT382-12 \$	45.33
Middle Door Panel Upper 109", LH, Black Vinyl	EXT382-11 \$	6 45.33
Middle Door Panel Upper 109", RH, Elephant Hide Vinyl	EXT382-27 \$	61.19
Middle Door Panel Upper 109", LH, Elephant Hide Vinyl	EXT382-26 \$	61.19
Middle Door Panel Lower 109", RH, Black Vinyl	EXT382-14 \$	58.92
Middle Door Panel Lower 109", LH, Black Vinyl	EXT382-13	58.92
Middle Door Panel Lower 109", RH, Elephant Hide Vinyl	EX6281 \$	68.90
Middle Door Panel Lower 109", LH, Elephant Hide Vinyl	EXT382-28	5 74.79
Insulated Rubber Floor Mat Set Front Pair, Series II, IIA, III	EXT017-1 \$	89.95
Rear Door Interior Trim, Series IIA, III, Black Vinyl	EXT382-15 \$	54.00
Rear Door Interior Trim, Series IIA, III, Elephant Hide Vinyl	EXT382-30 \$	5 79.50



Above: Middle door 109" Series IIA restored by Lanny Clark, sold by Orvis.





Defender Interior

EXT009-13



EXT021-2

NEW Premium Complete Carpet Sets for Defender

Made with OEM material for superior finish and sound proofing. Available in Ebony.

This complete vehicle package is available for most

Defender models with LT77 or R380 Gearbox and carpets the

entire vehicle front to back with precision cut panels covering all the wheel arches

and seat box in entirety.			
90" LT77 Gearbox, Ebony	EXT021-2	\$ 529.85	
90" R380 Gearbox, Ebony	EXT021-3	\$ 540.66	
110" Station Wagon LT77 Gearbox , Ebony	EXT021-4	\$ 594.73	
110" Station Wagon R380 Gearbox, Ebony	EXT021-5	\$ 594.73	
110" Crew Cab LT77 Gearbox, Ebony	EXT021-6	\$ 508.22	
110" Crew Cab R380 Gearbox, Ebony	EXT021-7	\$ 508.22	
Standard Front Carpet Set, Defender LT77	EXT020-2	\$ 194.33	





Defender Moulded Matting System

The Molded Matting System from Exmoor Trim has been specifically designed to increase ride comfort by greatly reducing heat and road noise.

The 3 piece matting system is manufactured entirely from black cast dense polyurethane using precision injection mold tooling.

The black floor mat is a one piece floor section that covers the driver's / passenger's foot-wells and the gearbox tunnel. This design feature ensures maximum soundproofing and heat suppression.

The black one piece seat box cover encases the 3 open sides of the seat box to also greatly reduce noise and heat.

This kit is available for both Defender NAS and RoW models with LT77, R380 manual transmissions and ZF Automatics.

NOTE: Some trimming is required when installing the Black Molded Matting Systems in LT77 and Automatic transmissions. The kit is also supplied with a bulkhead panel and the seat box cover is one piece and will require specific fitting.

R380 3-Piece Black Front Moulded Matting Set

Front floors, seatbox, bulkheadEXT009-13BK	\$ 713.67
LT77 3-Piece Molded Matting Set - floors, seatbox, bulkheadEXT009-12BK	\$ 713.67
Moulded Rubber Mat Defender V8, 300TDI & TD5 up to 2007, GreyEXT009-13	\$ 713.67



Which Defender gearbox do I have? LT77, LT77S - Reverse is forward to the left. R380 - Reverse is rearward to the right.



RNS556 Defender 2007+ RNQ690 Defender 2012+



EXT0096

RNQ689

.

Rubber Floor Mats

RNQ691 Rigid Protector

RNQ688

Defender				
Defender 90 Loadspace Mat, Genuine	.RNF468	\$	279.95	
Defender 90 NAS Loadspace Mat, Genuine	.RNI075	\$	339.95	
Defender 90 SW non-NAS, Loadspace Mat, Genuine	.RNI061	\$	349.95	
Defender Rubber Mat Set Front, Pre '07, Genuine	.RNN213	\$	158.50	
Defender Rubber Mat Set Front, Pre '07, ProLine	.EXT017-2	\$	69.12	
Defender Rubber Mat Set Front, 2007+, Genuine	.RNS556	\$	169.00	
Defender Rubber Mat Set Front, 2012+, Genuine	.RNQ690	\$	150.34	
Defender Front Insulated One-Piece Molded Floor Mat, V8,				
300Tdi, & TD5, Black Rubber, Genuine	.RNN717	\$	257.95	
Defender 110 SW, Rubber Mat Set Middle Footwell, Genuine	.RNI070	\$	139.95	
Defender 110 SW, Rubber Mat Set Middle Pair, Genuine	.RNQ689	\$	168.82	
Defender 110 SW, Rubber Mat Set Front Footwell, Genuine	.RNI067	\$	149.95	
Defender 110 SW Loadspace Mat, Genuine	.RND268	\$	349.95	
Defender 110 Loadspace Mat 5 Door Hard Top, 2007+, Genuine	.RNQ688	\$	299.98	
Defender 110 Loadspace Mat, 2007+, Genuine	.RNQ777	\$	367.44	
Defender 110, Genuine	.RNQ691	\$	409.24	
Defender (LT77 & R380 up to 2007) Moulded Floor Mats				
Front Pair, Exmoor	.EXT017-2	\$	69.12	
Defender Middle Row, Moulded Floor Mats, Exmoor	.EXT017-3	\$	69.12	
Floor Mat 109/110 Regular Rear	.PLB792R	\$	69.20	
Series Land Rover				
Series II, III Floor Mat Set, Front Pair, Exmoor	.EXT017-1	\$	89.95	
Series IIA, III Floor Mat, 109" SW Middle, Genuine	.RNB791	\$	109.32	
Series IIA, III Floor Mat, 109" SW Middle, ProLine		\$	34.50	
Series 88" Floor Mat Rear, 47"x 36", ProLine	.PLB786	\$	49.95	
Series Middle Row, Moulded Floor Mats, Exmoor			69.12	
Loadspace, Exmoor	.EXT009-1	\$	129.95	1 de
Discovery I 1994-1999				N.Y.
Front & Middle Rubber Floor Mat Set, Genuine	.RNA626	\$	229.95	2
Front Mat, ProLine		\$	79.50	2
Moulded Floor Mats Front Pair Discovery I, Exmoor	.EXT017-8	\$	69.12	
Middle Mat, ProLine		\$	79.50	
Loadspace Mat w/out Rear A/C, Genuine	.RNA674	\$	199.95	
Discovery II 1999-2004				
Mat Center Console, Black DII Automatic, Genuine		\$	38.83	
Front Rubber Floor Mat, Pair, Genuine			129.95	
Moulded Mat Set Front Pair, Discovery II Black			69.12	
Front & Middle Rubber Floor Mat Set, Genuine				
Moulded Floor Mats For Middle Row Discovery II (Pair), Exmoor		\$	69.12	
Rubber Loadspace Mat, Half Length, Genuine		-	219.95	
Loadspace Mat - Discovery II, Genuine	.RNQ817	\$	238.50	
Range Rover Classic 1987-1995				
Short Wheel Base Front & Middle Rubber Floor Mat Set, Genuine.	.RNA624	\$	153.47	



Range Rover 2003-2009				
Front & Middle Rubber Floor Mat Set				
2003-'07, Genuine	\$ 224.95			
2008-'09, Genuine	\$ 259.95			
Loadspace Mat, GenuineRNI583	\$ 269.95			

	201	00
	RNI584 Range Rover Sport 2006-'0	9 12
	Range Rover Sport 2006-2009	
	Rubber Floor Mat Set	
)5	2006-'07, Genuine	\$ 219.95
)5	2008-'09, Genuine	\$ 269.95
)5	Rubber Mat Set Front Pair	
	L320 Sport BLKRNQ819	\$ 178.95

Loadspace Mat, Genuine.....RNI584 \$249.95

RN1579 LR3 2005-'09	RNI575 LR2 20
LR3 2005-2009	LR2 2008-2009
Front & Middle Rubber Floor Mat Set	Front & Middle
Genuine	Genuine
Loadspace Mat, GenuineRNI580 \$ 74.95	Rear Loadspac
Loadspace Mat, For use without	Genuine
3rd Row Seats, GenuineRNL715 \$219.95	
Loadspace Mat,	ALC: NO
Semi Ridged, ProLineRNA319 \$ 99.84	-
and the second	



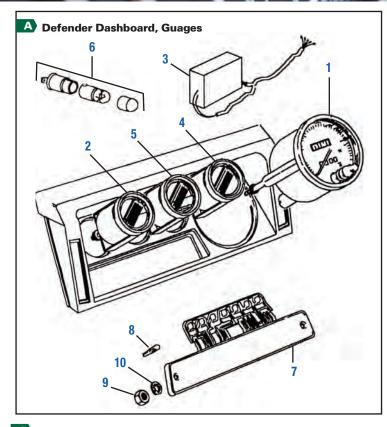
EXT0091

RNI865

Insulated Rubber Floor Mats

Defender		
Front Set, 4 Cylinder, Exmoor	.EXT017-2 \$	69.12
Loadspace, 90, 110 SW, Exmoor	.EXT009-1 \$	129.95
Loadspace, 110, 2 door, Exmoor	.EXT009-10\$	145.08
Moulded Matting System 3-PC R380 Black, Series & Defender	.EXT009-13BK \$	713.67
Loadspace Mat, Series 109, Defender 110 Regular, Exmoor	.EXT009-10\$	145.08
Exmoor Rear Acoustic Mat System 3-Piece Set, Series, Defender.	.EXT009-14\$	299.00
Insulation Pad Front Seatbase Defender	.RNI865 \$	259.95

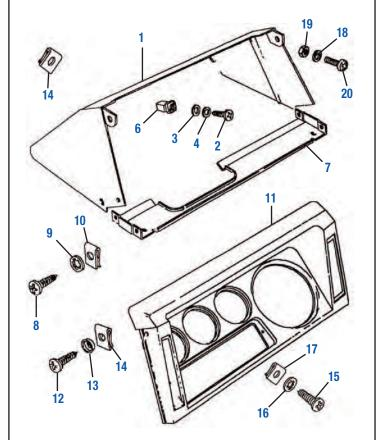
Interior, Dash - DEFENDER



A Defender Dashboard, Guages 1. SPEEDOMETER - D90 MANUAL AND 110. GENUINE

	Defender Dashboard, Guages		
1.	SPEEDOMETER - D90 MANUAL AND 110, GENUINE	RNE515	\$ 739.95
	SPEEDOMETER MPH DEFENDER 90/110, PROLINE	PLE515	\$ 349.00
	SPEEDOMETER - D90 AUTOMATIC, GENUINE	RNC862	\$ 769.95
	SPEEDOMETER BULB, GENUINE		\$ 1.95
2.	WATER TEMP GUAGE - D90 MANUAL & 110, GENUINE	RNC856	\$ 319.95
	WATER TEMP GUAGE - DEFENDER, PROLINE		\$ 145.95
	WATER TEMP GUAGE - D90 AUTOMATIC, GENUINE	RNC863	\$ 399.95
	WATER TEMP GUAGE BULB, GENUINE	RNC859	\$ 1.95
3.	STABILIZER - D90 MANUAL AND 110, GENUINE		\$ 169.95
4.	FUEL GUAGE - D90 MANUAL, GENUINE	RNI603	\$ 485.42
	FUEL GUAGE - D90 AUTOMATIC, GENUINE		\$ 456.18
	FUEL GUAGE - 110, GENUINE	RNC847	\$ POA
	FUEL GUAGE BULB, GENUINE	RNC859	\$ 1.95
5.	TACHOMETER - D90 MANUAL AND 110, GENUINE		\$ POA
	TACHOMETER - D90 AUTOMATIC, GENUINE		\$ 614.91
6.	BULB, HOLDER & FILTER - D90 MANUAL, D90 AUTO, 110"	RNI605	\$ POA
7.	WARNING LIGHT MODULE - D90 MANUAL, D90 AUTO, 110	RNC853	\$ POA
8.	1.2 WATT BULB, GENUINE	RNE673	\$ 3.26
	1.2 WATT BULB, PROLINE		\$ 0.69
9.	NUT 4mm, GENUINE		\$ 0.95
10	. STARLOCK WASHER M4, GENUINE	RNI607	\$ 1.25
_			
B	Defender Dashboard Guage Panel		
1.	INSTRUMENT PANEL COWL - D110, GENUINE		\$ 97.98
	INSTRUMENT PANEL COWL - D90, GENUINE		\$ 87.95
2.	COWL SCREW -D90, D110, GENUINE		\$ 2.59
3.	PLAIN WASHER - D90, D110, GENUINE		\$ 0.95
4.	LOCK WASHER 5mm - D90, D110, GENUINE		\$ 1.95
6.	PLASTIC CAPTIVE NUT - D90, D110, GENUINE		\$ 2.95
	PLASTIC NUTSERT SERIES & DEFENDER, PROLINE		\$ 0.45
7.	COWL STIFFENER - '94-'95 D90, D110, GENUINE		\$ 98.95
	COWL STIFFENER - '97 D90, GENUINE		\$ POA
8.	SCREW - D110, GENUINE		\$ 1.69
	SCREW - D90, GENUINE		\$ 0.59
9.	DASH COWL WASHER - D110 ONLY, GENUINE	RNI627	\$ 0.79

B Defender Dashboard Guage Panel



10.	SPRING NUT - D90, D110, GENUINE	RNI627	\$ 0.79
11.	INSTRUMENT PANEL - D110, GENUINE	RNI629	\$ 124.95
	INSTRUMENT PANEL - D90	RNI630	\$ POA
12.	SCREW - D90, D110	RNI631	\$ 0.79
13.	WASHER CUP - D90, D110	RNI632	\$ 1.25
14.	FIXED NUT - D90, D110	RNI633	\$ 1.99
15.	SCREW - D90, D110	RNI634	\$ 0.79
16.	WASHER - D90, D110	RNI635	\$ 0.75
17.	FIXED NUT - D90, D110	RNI633	\$ 1.99
18.	LOCK WASHER 5mm - D90 ONLY	RND115	\$ 1.95
	M5 NUT - D90 ONLY		\$ 1.79
20 .	SCREW M5 x 16mm - D90 ONLY	RNE033	\$ 1.95

Land Rover Genuine Guages & Bulbs for Defender

SPEEDOMETER - D90 AUTOMATIC, GENUINERNC862	\$ 769.95
WATER TEMP GUAGE - D90 MANUAL & 110, GENUINERNC856	\$ 319.95
WATER TEMP GUAGE - DEFENDER, PROLINEPLC856	\$ 145.95
1.2 WATT BULB, GENUINERNC856	\$ 319.95
1.2 WATT BULB, PROLINEPLE673	\$ 0.69
FUEL GUAGE BULB, GENUINERNC859	\$ 1.95





Exmoor Trim Canvas Seat Covers

Exclusive deep weave canvas cover for comfort are durable, waterproof and washable. All sets are SRS compatable, feature double stitched seams with tasteful leatherette piping and front and rear pockets. Includes head and arm rest covers.

FRONT, SAND PAIR EXT019-19 \$ 291.96 FRONT, GREY PAIR EXT019-20 \$ 291.96 FRONT, BLACK PAIR EXT019-20 \$ 291.96 FRONT, BLACK PAIR EXT019-37 \$ 291.96 DISCOVERY II EXT019-37 \$ 291.96 FRONT, SAND, PAIR EXT019-25 \$ 313.58 FRONT, GREY PAIR EXT019-26 \$ 313.58 FRONT, BLACK, PAIR EXT019-26 \$ 313.58 FRONT, BLACK, PAIR EXT019-40 \$ 313.58 60/40 SEAT SET, GREY ETUSA019-55 \$ 200.95 LR3 ETUSA019-55 \$ 200.95 FRONT LR3, SAND PAIR EXT019-31 \$ 335.21 FRONT LR3, BLACK PAIR EXT019-51 \$ 327.80 FRONT LR4, GREY PAIR ETUSA019-61 \$ 327.80 FRONT LR4, BLACK PAIR ETUSA019-63 \$ 224.43 DEFENDER DEFENDER \$ 183.72 FRONT PUMA 07+ BLACK CANVAS, PAIR ETUSA019-13 \$ 183.72 FRONT PUMA 07+ BLACK CANVAS, PAIR ETUSA019-11 \$ 187.90 FRONT PUMA 07+ GREY CANVAS, PAIR ETUSA019-17 \$ 187.90 FRONT 1983-2006, SAND PAIR EXT019
FRONT, BLACK PAIR EXT019-37 \$ 291.96 DISCOVERY II FRONT, SAND, PAIR EXT019-25 \$ 313.58 FRONT, GREY PAIR EXT019-26 \$ 313.58 FRONT, GREY PAIR EXT019-26 \$ 313.58 FRONT, BLACK, PAIR EXT019-26 \$ 313.58 60/40 SEAT SET, GREY ETUSA019-55 \$ 200.95 LR3 ETUSA019-55 \$ 200.95 FRONT LR3, SAND PAIR EXT019-31 \$ 335.21 FRONT LR3, BLACK PAIR EXT019-31 \$ 335.21 FRONT LR3, BLACK PAIR EXT019-52 \$ 637.98 LR4 ETUSA019-61 \$ 327.80 FRONT LR4, GREY PAIR ETUSA019-61 \$ 327.80 FRONT LR4, BLACK PAIR ETUSA019-62 \$ 209.95 FRONT LR4, BLACK PAIR ETUSA019-62 \$ 209.95 FRONT LR4, BLACK PAIR ETUSA019-63 \$ 224.43 DEFENDER DEFENDER PRE-07 GREY CANVAS, PAIR ETUSA019-13 \$ 183.72 FRONT PUMA 07+ BLACK CANVAS, PAIR ETUSA019-11 \$ 187.90 FRONT PUMA 07+ BLACK CANVAS, PAIR ETUSA019-17 \$ 187.90 FRONT 1983-2006, SAND PAIR EXT019-1 \$ 280.06
FRONT, BLACK PAIR EXT019-37 \$ 291.96 DISCOVERY II FRONT, SAND, PAIR EXT019-25 \$ 313.58 FRONT, GREY PAIR EXT019-26 \$ 313.58 FRONT, GREY PAIR EXT019-26 \$ 313.58 FRONT, BLACK, PAIR EXT019-26 \$ 313.58 60/40 SEAT SET, GREY ETUSA019-55 \$ 200.95 LR3 ETUSA019-55 \$ 200.95 FRONT LR3, SAND PAIR EXT019-31 \$ 335.21 FRONT LR3, BLACK PAIR EXT019-31 \$ 335.21 FRONT LR3, BLACK PAIR EXT019-52 \$ 637.98 LR4 ETUSA019-61 \$ 327.80 FRONT LR4, GREY PAIR ETUSA019-61 \$ 327.80 FRONT LR4, BLACK PAIR ETUSA019-62 \$ 209.95 FRONT LR4, BLACK PAIR ETUSA019-62 \$ 209.95 FRONT LR4, BLACK PAIR ETUSA019-63 \$ 224.43 DEFENDER DEFENDER PRE-07 GREY CANVAS, PAIR ETUSA019-13 \$ 183.72 FRONT PUMA 07+ BLACK CANVAS, PAIR ETUSA019-11 \$ 187.90 FRONT PUMA 07+ BLACK CANVAS, PAIR ETUSA019-17 \$ 187.90 FRONT 1983-2006, SAND PAIR EXT019-1 \$ 280.06
FRONT, SAND, PAIR. EXT019-25 \$ 313.58 FRONT, GREY PAIR. EXT019-26 \$ 313.58 FRONT, BLACK, PAIR. EXT019-40 \$ 313.58 60/40 SEAT SET, GREY. ETUSA019-55 \$ 200.95 LR3 FRONT LR3, SAND PAIR. EXT019-31 \$ 335.21 FRONT LR3, BLACK PAIR EXT019-52 \$ 637.98 LR4 FRONT LR4, SAND PAIR. ETUSA019-61 \$ 327.80 FRONT LR4, GREY PAIR ETUSA019-61 \$ 327.80 FRONT LR4, BLACK PAIR ETUSA019-62 \$ 209.95 FRONT LR4, BLACK PAIR ETUSA019-62 \$ 209.95 FRONT LR4, BLACK PAIR ETUSA019-63 \$ 224.43 DEFENDER ETUSA019-63 \$ 224.43 DEFENDER PRE-07 GREY CANVAS, PAIR ETUSA019-13 \$ 183.72 FRONT PUMA 07+ BLACK CANVAS, PAIR ETUSA019-13 \$ 183.72 FRONT PUMA 07+ BLACK CANVAS, PAIR ETUSA019-11 \$ 187.90 FRONT PUMA 07+ GREY CANVAS, PAIR ETUSA019-17 \$ 187.90 FRONT 1983-2006, SAND PAIR EXT019-1 \$ 280.06 FRONT 1983-2006 BLACK PAIR EXT019-5 \$ 359.00
FRONT, GREY PAIR EXT019-26 \$ 313.58 FRONT, BLACK, PAIR EXT019-40 \$ 313.58 60/40 SEAT SET, GREY ETUSA019-55 \$ 200.95 LR3 EXT019-31 \$ 335.21 FRONT LR3, SAND PAIR EXT019-31 \$ 335.21 FRONT LR3, BLACK PAIR EXT019-52 \$ 637.98 LR4 ETUSA019-61 \$ 327.80 FRONT LR4, SAND PAIR ETUSA019-61 \$ 327.80 FRONT LR4, GREY PAIR ETUSA019-62 \$ 209.95 FRONT LR4, BLACK PAIR ETUSA019-62 \$ 209.95 FRONT LR4, BLACK PAIR ETUSA019-63 \$ 224.43 DEFENDER ETUSA019-13 \$ 183.72 FRONT PUMA 07+ BLACK CANVAS, PAIR ETUSA019-13 \$ 183.72 FRONT PUMA 07+ BLACK CANVAS, PAIR ETUSA019-11 \$ 187.90 FRONT PUMA 07+ BLACK CANVAS, PAIR ETUSA019-17 \$ 187.90 FRONT 1983-2006, SAND PAIR EXT019-1 \$ 280.06 FRONT 1983-2006 BLACK PAIR EXT019-1 \$ 280.06 FRONT 1983-2006 BLACK PAIR EXT019-5 \$ 359.00
FRONT, BLACK, PAIR EXT019-40 \$ 313.58 60/40 SEAT SET, GREY ETUSA019-55 \$ 200.95 LR3 FRONT LR3, SAND PAIR EXT019-31 \$ 335.21 FRONT LR3, BLACK PAIR EXT019-52 \$ 637.98 LR4 FRONT LR4, SAND PAIR ETUSA019-61 \$ 327.80 FRONT LR4, GREY PAIR ETUSA019-61 \$ 327.80 FRONT LR4, BLACK PAIR ETUSA019-62 \$ 209.95 FRONT LR4, BLACK PAIR ETUSA019-63 \$ 224.43 DEFENDER ETUSA019-63 \$ 224.43 DEFENDER PRE-07 GREY CANVAS, PAIR ETUSA019-13 \$ 183.72 FRONT PUMA 07+ BLACK CANVAS, PAIR ETUSA019-11 \$ 187.90 FRONT PUMA 07+ BLACK CANVAS, PAIR ETUSA019-11 \$ 187.90 FRONT PUMA 07+ GREY CANVAS, PAIR ETUSA019-17 \$ 187.90 FRONT 1983-2006, SAND PAIR EXT019-1 \$ 280.06 FRONT 1983-2006 BLACK PAIR EXT019-45 \$ 280.06 FRONT 2007-2015 SAND PAIR EXT019-5 \$ 359.00
60/40 SEAT SET, GREY ETUSA019-55 \$ 200.95 LR3 FRONT LR3, SAND PAIR EXT019-31 \$ 335.21 FRONT LR3, BLACK PAIR EXT019-52 \$ 637.98 LR4 ETUSA019-61 \$ 327.80 FRONT LR4, SAND PAIR ETUSA019-61 \$ 327.80 FRONT LR4, GREY PAIR ETUSA019-62 \$ 209.95 FRONT LR4, BLACK PAIR ETUSA019-63 \$ 224.43 DEFENDER ETUSA019-63 \$ 224.43 DEFENDER PRE-07 GREY CANVAS, PAIR ETUSA019-13 \$ 183.72 FRONT PUMA 07+ BLACK CANVAS, PAIR ETUSA019-11 \$ 187.90 FRONT PUMA 07+ BLACK CANVAS, PAIR ETUSA019-17 \$ 187.90 FRONT PUMA 07+ GREY CANVAS, PAIR ETUSA019-17 \$ 187.90 FRONT 1983-2006, SAND PAIR EXT019-1 \$ 280.06 FRONT 1983-2006 BLACK PAIR EXT019-45 \$ 280.06 FRONT 2007-2015 SAND PAIR EXT019-5 \$ 359.00
LR3 FRONT LR3, SAND PAIR
FRONT LR3, SAND PAIR. EXT019-31 \$ 335.21 FRONT LR3, BLACK PAIR. EXT019-52 \$ 637.98 LR4 ETUSA019-61 \$ 327.80 FRONT LR4, SAND PAIR. ETUSA019-61 \$ 327.80 FRONT LR4, GREY PAIR ETUSA019-62 \$ 209.95 FRONT LR4, BLACK PAIR ETUSA019-63 \$ 224.43 DEFENDER ETUSA019-13 \$ 183.72 FRONT PUMA 07+ BLACK CANVAS, PAIR ETUSA019-11 \$ 187.90 FRONT PUMA 07+ BLACK CANVAS, PAIR ETUSA019-11 \$ 187.90 FRONT PUMA 07+ GREY CANVAS, PAIR ETUSA019-11 \$ 187.90 FRONT PUMA 07+ GREY CANVAS, PAIR ETUSA019-11 \$ 187.90 FRONT 1983-2006, SAND PAIR EXT019-1 \$ 280.06 FRONT 1983-2006 BLACK PAIR EXT019-5 \$ 359.00
FRONT LR3, BLACK PAIR EXT019-52 \$ 637.98 LR4 FRONT LR4, SAND PAIR ETUSA019-61 \$ 327.80 FRONT LR4, GREY PAIR ETUSA019-62 \$ 209.95 FRONT LR4, GREY PAIR ETUSA019-63 \$ 224.43 DEFENDER ETUSA019-13 \$ 183.72 FRONT PUMA 07+ BLACK CANVAS, PAIR ETUSA019-11 \$ 187.90 FRONT PUMA 07+ GREY CANVAS, PAIR ETUSA019-11 \$ 187.90 FRONT PUMA 07+ GREY CANVAS, PAIR ETUSA019-17 \$ 187.90 FRONT 1983-2006, SAND PAIR EXT019-1 \$ 280.06 FRONT 1983-2006 BLACK PAIR EXT019-5 \$ 359.00
LR4 FRONT LR4, SAND PAIR
FRONT LR4, SAND PAIR. ETUSA019-61 \$ 327.80 FRONT LR4, GREY PAIR. ETUSA019-62 \$ 209.95 FRONT LR4, BLACK PAIR. ETUSA019-63 \$ 224.43 DEFENDER ETUSA019-63 \$ 183.72 FRONT PUMA 07+ BLACK CANVAS, PAIR. ETUSA019-13 \$ 183.72 FRONT PUMA 07+ BLACK CANVAS, PAIR. ETUSA019-11 \$ 187.90 FRONT PUMA 07+ GREY CANVAS, PAIR. ETUSA019-17 \$ 187.90 FRONT PUMA 07+ GREY CANVAS, PAIR. ETUSA019-17 \$ 187.90 FRONT 1983-2006, SAND PAIR. EXT019-1 \$ 280.06 FRONT 1983-2006 BLACK PAIR. EXT019-45 \$ 280.06 FRONT 2007-2015 SAND PAIR EXT019-5 \$ 359.00
FRONT LR4, GREY PAIR ETUSA019-62 \$ 209.95 FRONT LR4, BLACK PAIR ETUSA019-63 \$ 224.43 DEFENDER ETUSA019-13 \$ 183.72 FRONT PUMA 07+ BLACK CANVAS, PAIR ETUSA019-11 \$ 187.90 FRONT PUMA 07+ BLACK CANVAS, PAIR ETUSA019-17 \$ 187.90 FRONT PUMA 07+ GREY CANVAS, PAIR ETUSA019-17 \$ 187.90 FRONT PUMA 07+ GREY CANVAS, PAIR ETUSA019-17 \$ 187.90 FRONT 1983-2006, SAND PAIR EXT019-1 \$ 280.06 FRONT 1983-2006 BLACK PAIR EXT019-45 \$ 280.06 FRONT 2007-2015 SAND PAIR EXT019-5 \$ 359.00
FRONT LR4, BLACK PAIR ETUSA019-63 \$ 224.43 DEFENDER ETUSA019-13 \$ 183.72 DEFENDER PRE-07 GREY CANVAS, PAIR ETUSA019-13 \$ 183.72 FRONT PUMA 07+ BLACK CANVAS, PAIR ETUSA019-11 \$ 187.90 FRONT PUMA 07+ GREY CANVAS, PAIR ETUSA019-17 \$ 187.90 FRONT PUMA 07+ GREY CANVAS, PAIR ETUSA019-17 \$ 187.90 FRONT 1983-2006, SAND PAIR EXT019-1 \$ 280.06 FRONT 1983-2006 BLACK PAIR EXT019-45 \$ 280.06 FRONT 2007-2015 SAND PAIR EXT019-5 \$ 359.00
DEFENDER \$ 183.72 DEFENDER PRE-07 GREY CANVAS, PAIR ETUSA019-13 \$ 183.72 FRONT PUMA 07+ BLACK CANVAS, PAIR ETUSA019-11 \$ 187.90 FRONT PUMA 07+ GREY CANVAS, PAIR ETUSA019-17 \$ 187.90 FRONT PUMA 07+ GREY CANVAS, PAIR ETUSA019-17 \$ 187.90 FRONT 1983-2006, SAND PAIR EXT019-1 \$ 280.06 FRONT 1983-2006 BLACK PAIR EXT019-45 \$ 280.06 FRONT 2007-2015 SAND PAIR EXT019-5 \$ 359.00
DEFENDER PRE-07 GREY CANVAS, PAIR
FRONT PUMA 07+ BLACK CANVAS, PAIRETUSA019-11 \$ 187.90 FRONT PUMA 07+ GREY CANVAS, PAIRETUSA019-17 \$ 187.90 FRONT 1983-2006, SAND PAIR
FRONT PUMA 07+ GREY CANVAS, PAIR ETUSA019-17 \$ 187.90 FRONT 1983-2006, SAND PAIR EXT019-1 \$ 280.06 FRONT 1983-2006 BLACK PAIR EXT019-45 \$ 280.06 FRONT 2007-2015 SAND PAIR EXT019-5 \$ 359.00
FRONT 1983-2006, SAND PAIR \$ 280.06 FRONT 1983-2006 BLACK PAIR \$ 280.06 FRONT 2007-2015 SAND PAIR \$ 280.06 Structure \$ 280.06 Structure \$ 280.06
FRONT 1983-2006 BLACK PAIREXT019-45 \$ 280.06 FRONT 2007-2015 SAND PAIREXT019-5 \$ 359.00
FRONT 2007-2015 SAND PAIREXT019-5 \$ 359.00
······································
60/40 DEF PRE-07 GREY CANVASETUSA019-14 \$ 169.95
60/40 DEF PRE-07 BLACK CANVASETUSA019-8 \$ 179.55
60/40 PUMA 07+ BLACK CANVASETUSA019-12 \$ 221.30
60/40 PUMA 07+ GREY CANVASETUSA019-18 \$ 221.30
60/40 SEAT SET, 1993-2006, SANDEXT019-8 \$ 227.08
60/40 SEAT SET 2007-2015, SANDEXT019-8 \$ 227.08
DEFENDER & SERIES REAR SIDE FACING JUMP SEAT
REAR LOADSPACE JUMP SEAT, SAND SINGLE \$ 86.12
REAR LOADSPACE JUMP SEAT, GREY SINGLEEXT019-11 \$ 86.12
REAR LOADSPACE JUMP SEAT, BLACK SINGLE \$ 86.12



Exmoor Trim Nylon Waterproof Seat Covers

These are manufactured from an exclusive waterproof material that is totally non slip. This means that you won't slide off the seat and the cover won't slide on the seating fabric. All our waterproof seat covers are specifically tailored to fit each seat. This guarantees they will enhance the interior unlike a baggy seat cover. Front covers are a one piece cover with a large rear pocket.

EXT0182GRY

DISCOVERY I

DIGGOVENT	
FRONT BLACK PAIREXT18-21	\$ 91.61
60/40 SEAT SET, BLACKEXT18-22	\$ 96.85
DISCOVERY II	
FRONT, GREY PAIREXT018-26GRY	\$ 199.95
FRONT, BLACK PAIREXT018-26	\$ 199.95
60/40 MIDDLE SEAT, BLACKEXT018-27	\$ 299.95
60/40 MIDDLE SEAT, GREYEXT018-27GRY	\$ 237.75
LR3	
FRONT, GREY PAIREXT018-30GRY	\$ 199.00
FRONT, BLACK PAIREXT018-30	\$ 199.00
LR4	
FRONT, GREY PAIREXT018-34GRY	\$ 199.00
FRONT, BLACK PAIREXT018-34	\$ 199.00
DEFENDER	
FRONT 1983-2006, SAND PAIREXT0182SND	\$ 99.50
FRONT 1983-2006, GREY PAIREXT018-2GRY	\$ 99.50
FRONT 1983-2006, BLACK PAIREXT018-2	\$ 99.50
FRONT 2007-2015, GREY PAIR EXT018-18GRY	\$ 104.20
FRONT 2007-2015, BLACK PAIREXT01818	\$ 109.99
60/40 SEAT SET 1993-2006 110, 130, GREYEXT018-6GRY	\$ 129.00
60/40 SEAT SET 1993-2006 110, 130, BLACKEXT018-6	\$ 129.00
60/40 SEAT SET 2007-2015 110,130, GREYEXT018-19GRY	\$ 167.27
60/40 SEAT SET 2007-2015 110, 130, BLACKEXT018-19	\$ 167.27
REAR LOADSPACE JUMP SEAT 1959-2006, GREY SINGLEEXT0187GRY	\$ 49.50
REAR LOADSPACE JUMP SEAT 1959-2006, BLACK SINGLEEXT018-7	\$ 49.50

REAR LOADSPACE SEAT SET 2007-2015, BLACK PAIREXT018-20

\$ 89.00



Snow Shield for Defender Heater Intake

Injection moulded black ABS plastic cover for wing top heater intake. Protects heater from ice and snow build up and improves heater performance while driving in rain and snow storms. A must for Defenders operating in northern climates. Easy to install, includes mounting hardware FITS: Defender models 1983-2015 LHD. NOTE: RHD model is available by special order. Please inquire. RNA2102 \$ 49.95



PLN952B

RND490

NEW

Slickshift Shift Lever Upgrade Kit for Defender LT77, R380 (inc Td5)

This new, innovative design dramatically improves your driving expe-

rience. Built for 5-speed Land Rover Defender LT77 / R380 gearboxes, Slickshift improves gear changes by minimizing the gear lever travel. This creates quick, precise and noticeably smoother gear shifts every time. Installs quickly and easily from the interior of your Defender. Requires no drilling, or special tools. Made in the UK by Syncroworks Developments. FITS: Defender 5 speed LT77, LT77S and R380 gearbox main lever bases from 1984 - 2006. RNA345 \$ 179.00

EW Defender 90 NAS Roll Bar Covers PREM202-12



NEW Defender 90 NAS roll bar cover vehicle kit New padded foam covers for your NAS roll bar. Easily installed and easily cleaned. Adds an extra layer of comfort and looks great too.

PREM202-12 \$ 299.00

Discovery I, II Genuine Land Rover Cup Holder Kit

For both Discovery I & II, this Genuine Land Rover cup holder is the perfect addition to your interior. It features a slip-in molded insert for smaller drinks and has a non-slip bottom to keep the spills to a minimum, shown above. Includes two cup holders. *Will not fit 2003 or 2004 vehicles. Beige RND490 \$ 79.95

Smokestone RND491 \$ 79.95



Discovery Shift & Brake Lever **Boot Gaiter Kit** E-brake and transfer boot gaiter kit...PLK130 \$ 29.99 PLN953B \$ 21.99 Gaiter, Hand Brake Lever

PLN952B \$ 14.50

PLN953B

Gaiter, Transfer Lever

EXT015PREM-LXV



Premium non-locking Cubby Box features an improved 50mm padded lid for comfort and arm support between the seats. Four individual moulded feet are designed to fit into the predrilled Land Rover fixings found on most Defender Models. Includes a removable moulded plastic cup insert and fully lined carpet interior. Uses the OEM lid closure to prevent unnecessary rattles.

Designed to fit all Defenders models. Can be easily adapted to fit Series II-III Land Rover models. Width: 270mm, Height: 325mm, Length: 485mm

XS Grey Vinyl, White Stitching	EXT015PREM-XS	\$ 249.00
XS Grey Vinyl, w/Perf Centre Panels-White Stitching	EXT015PREM-XSP	ERF \$ 279.00
LVX Style, w/Perf Centre Panels-Orange Stitching	EXT015PREM-LXV	\$ 299.00
XS Grey Vinyl & Logo Black Centre Panel-Green Stitching	EXT015PREM-XSL	RBK \$ 299.00
XS Grey Vinyl & Logo Tan Centre Panel-Tan Stitching	EXT015PREM-XSL	RB \$ 299.00
Full Black Leather-Black Stitching	EXT015PREM-BL	\$ 389.00
Diamond XS	EXT015PREM-DXS	\$ 279.00
XS Black Rack	EXT015PREM-XSB	R \$ 329.00



EXT015PREM-XSLRB

RNA1703



Tuffy Security Box Stereo Console

This convenient 16-gauge steel security console has 2 compartments, a separate compartment for mounting a stereo, CB Radio, or other electronic equipment, and a lockable rear storage space lined with a rubber floor mat. The spacious rear compartment accommodates a CD changer, tools, and other valuables. Requires mounting package (listed below) specifically designed for Land Rover Defender 90, RNA1702, years up to '95, does not fit 1997 Defender 90 automatic. Will fit Series Land Rover models.

Tuffy Security Box with Stereo Console, BlackRNA	1701	\$ 319.00
Tuffy Security Box with Stereo Console, CharcoalRNA	1703	\$ 319.00
Tuffy Security Box Stereo Console, BlackRNA	1700	\$ 329.00
Tuffy Drink Holder, Black 4.5" x 7.875"RNA	1704	\$ 39.95
Tuffy Mounting Kit, Series, DefenderRNA	1702	\$ 14.95

Tuffy Rear Speaker & Storage Security Lockbox Set

Mounts in the right and left rear wheel well area of your Defender to provide a convenient and secure place to mount 6"x9" speakers, and lock up valuables. This 16 gauge steel lockbox set comes equipped with a removable partition which divides the speaker and storage area.

Exterior Dimensions: (Length is Tapered) 24 1/2"L to 19 1/2"L x 8 5/8"W x 9 5/8"H Storage Compartment Dimensions: 14 3/4"L x 8 1/4"W x 9"H

RNA2001 \$ 349.00



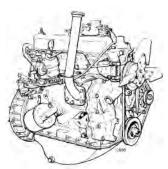


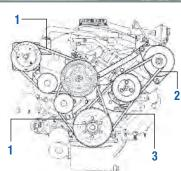
Rovers North Radiator Muffs

In the snowbelt, this simple accessory will make a big difference in your Land Rover's winter performance. By controlling the airflow through the radiator in freezing weather, the engine can run at its optimum operating temperature. This means reduced engine wear and increased heater output. Features superior materials and construction for improved durability and function.

halo and conclusion for improvod darability and	anou	
Early Series II, IIA w/headlamps in grillRNMO	001	\$ 49.50
Late Series IIA w/headlamps in wingsRNMO	002	\$ 49.50
Series IIIRNM0	003	\$ 49.50
Defender 90, 110RNMO	004	\$ 49.95







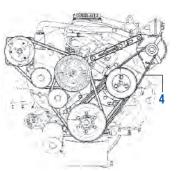
Series II, IIA, III 2.25 Litre

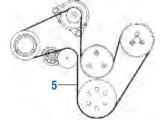
Range Rover Classic 1987-'92 V8, 3.9, 4.0 Litre

4 Cylinder, 2.25, 2.5, V8 Fan Belts

Series I, II, IIA, III 4 Cylinder, 2.0, 2.25 litre

Fan Belt, 2.0 Litre Series I, IIRNF332	\$ POA	
Fan Belt, 2.25 Litre Series IIA, IIIRNC422	\$ 12.95	
Fan Belt, 2.6L Viscous, Series III, non-NADARNN967	\$ 11.90	
Fan Belt, Water Pump 24V, Single BeltRNC288	\$ 35.65	
Defender 4 Cyl, V8, 3.9, 4.0 liter		
1. Drive Belt, A/C Compressor & Water PumpRNC001	\$ 21.95	
Drive Belt, A/C Compressor & Water PumpPLC001	\$ 10.90	
3. Drive Belt, Power Steering Pump, 3.9ltr V8RNC004	\$ 34.95	
Drive Belt, Power Steering Pump, 3.9ltr V8PLC004	\$ 9.50	
Drive Belt, Power Steering, 2.5ltr 4-cyl DefenderRNL216	\$ 32.00	
Drive Belt, Water Pump / Alternator, Defender 90, 110 4 cylRNE153	\$ 24.95	
Drive Belt, Air Compressor, 90/110 w/carbsRNN968	\$ 40.96	
Drive Belt Kit, V8 Defender 110RNK1622	\$ 114.50	
Drive Belt Kit, V8 Defender 90RNK1621	\$ 110.59	

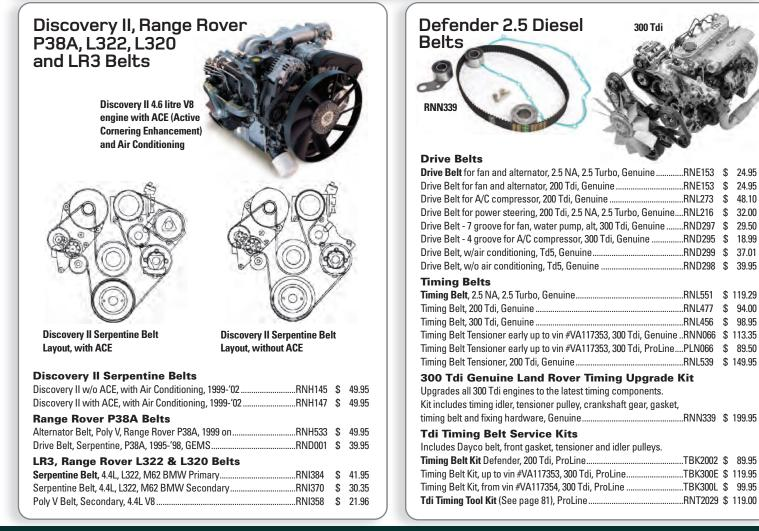




Range Rover Classic 1993-'94 Defender 90, 110 1993-'95 V8, 3.9, 4.0 Litre Range Rover Classic 1995, Discovery I 1994-'99, Defender 90 1997 V8, 4.0 Litre

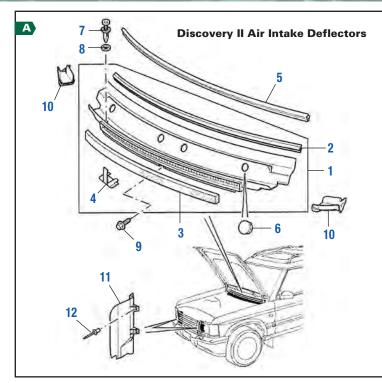
Range Rover Classic, Discovery I, Defender 3.9, 4.0 ltr V8

1.	Drive Belt, A/C & Water Pump, 3.5L V8, 3.9L 1987-'94, Genuine.RNC001	\$ 21.95
	Drive Belt, A/C & Water Pump, 3.5L V8, 3.9L 1987-'94, ProLinePLC001	\$ 10.90
2.	Drive Belt, Alternator, 3.5L V8, 3.9L to 1987-'92RNC002	\$ 12.95
3.	Drive Belt, Power Steering, 1987-'94, GenuineRNC004	\$ 34.95
	Drive Belt, Power Steering, 1987-'94, ProLinePLC004	\$ 9.50
4.	Drive Belt, Alternator, 4 groove, 1993-'94, GenuineRNC003	\$ 39.95
	Drive Belt, Alternator, 4 groove, 1993-'94, ProLinePLC003	\$ 14.95
5.	Serpentine Belt, RRC 3.9 /4.2 ltr 1995 & Disco I 3.9 ltr 1994-'95RNC005	\$ 44.95
	Serpentine Belt, Discovery I 4.0 ltr, 1996-'99RNC006	\$ 39.99
	Fan Belt Kit, Range Rover Classic 1987-'92, GenuineRNK162	\$ 84.99
	Fan Belt Kit, Range Rover Classic 1993-'94, ProLinePLK1623	\$ 36.29
	Fan Belt Kit, Range Rover Classic 1993-'94, GenuineRNK1623	\$ 99.80



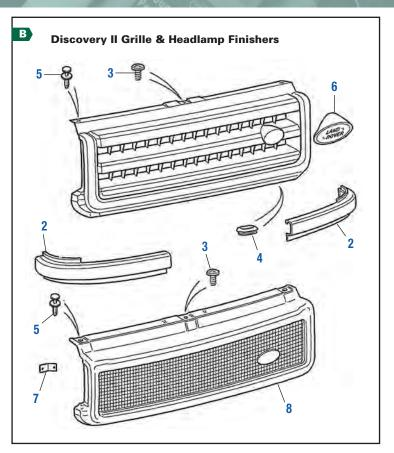


Discovery II Air Intake Deflectors, Grille, Finishers



Α	Discovery II Air Intake Deflectors		
1.	PLENUM FRESH AIR INTAKE DISCOVERY II	RNN973	\$ 259.95
2.	SEAL-SCUTTLE FINISHER DISCOVERY II	RNS286	\$ POA
3.	FOAM FRESH AIR INTAKE DISCOVERY II	RNH871	\$ 25.95
4.	SPRING CLIP FRESH AIR IN DISCOVERY II	RNS287	\$ 2.69
5.	SEAL AIR INTAKE PLENUM DII	RNS288	\$ 124.93
6.	BLANKING PLUG BULKHEAD DISCOVERY II	RNS289	\$ 3.95
7.	SCRIVET 8 X 22MM	RNS290	\$ 5.11
8.	WASHER NYLON FRESH AIR INTAKE DII	RNS291	\$ 1.23
9.	SCREW FRESH AIR INTAKE PLENUM DISCOVERY II	RNS292	\$ 4.34
10.	MOULDING PLENUM RH AIR DISCOVERY II	RNS293	\$ 19.95
	MOULDING PLENUM LH AIR DISCOVERY II	RNS294	\$ 21.14
11.	WIND DEFLECTOR RH DISCOVERY II	RNS295	\$ 38.94
	WIND DEFLECTOR RH DISCOVERY II	RNS296	\$ 31.39
	WIND DEFLECTOR LH DISCOVERY II	RNS297	\$ 44.59
	WIND DEFLECTOR LH DISCOVERY II	RNS298	\$ 47.74
12.	POP RIVET	RNC690	\$ 1.25
	POP RIVET 3/16"X 7/16"	PLC690	\$ 0.45

C Discovery II Drip Rail Mouldings



B Discovery II Grille & Headlamp Finishers

_	2.0000.01,			
1.	FRONT GRILLE BLACK '99-'02	RNN753	\$ 224.95	
	FRONT GRILLE BLACK '03-'04	RNN755	\$ 239.95	
2.	HEADLAMP FINISHER BLACK PRIMER RH '99-'0	RNL427	\$ 43.67	
	HEADLAMP FINISHER BLACK PRIMER LH '99-'0	RNL428	\$ 43.67	
	HEADLAMP FINISHER PRIMER RH '03-'04	RNI225	\$ 29.17	
	HEADLAMP FINISHER PRIMER LH '03-04	RNI226	\$ 29.18	
3.	FLANGE HEAD SCREW (QTY 3 REQUIRED)	RNI206	\$ 0.65	
4.	GROMMET (QTY 4 REQUIRED)	RNN756	\$ 3.95	
5.	SCRIVET (QTY 3 REQUIRED)	RNN757	\$ 2.39	
6.	NAME PLATE	RNF771	\$ 24.95	
7.	BRACKET- GRILLE PANEL DII	RNN758	\$ 17.70	
8.	FRONT GRILLE PRIMER GREY FROM #XA218093	RNN754	\$ 902.39	

C Discovery II Drip Rail Mouldings

1.	DRIP RAIL CENTER REAR DISCOVERY IIRNQ920	\$ 73.84
2.	FINISHER RH DRIP RAIL DISCOVERY IIRNQ922	\$ 98.95
	FINISHER LH DRIP RAIL DISCOVERY IIRNQ921	\$ 115.95
3.	FINISHER RHR DRIP RAIL DIIRNQ923	\$ 91.77
	FINISHER LHR DRIP RAIL DIIRNQ924	\$ POA
4.	FINISHER ROOF DRIP RAIL FRNT LH DISCO IIRNQ926	\$ 89.95
	FINISHER ROOF DRIP RAIL FRNT RH DISCO IIRNQ925	\$ POA



Window Regulators, Window Motors





Learn how your Land Rover works-do it yourself and save!



Download the Rovers Magazine Technical Article PDF on Replacing Window Regulators.

Range Rover	Regula	to	r	Motor		
Classic 1995 from SA658967						
RH Front, Genuine	RNH542	\$	229.95	RNH949	\$	259.95
RH Front, ProLine		ŝ	69.00	PLH949	\$	78.50
LH Front, Genuine		ŝ	215.95	RNH951	-	259.95
LH Front, Proline		ŝ	69.00	PLH951	Ŝ	79.99
RH Rear, Genuine		Ŝ	179.95	RNH951	\$	259.95
RH Rear, ProLine		\$	69.80	PLH951	\$	79.99
LH Rear, Genuine		\$	179.95	RNH949	\$	259.95
LH Rear, ProLine		\$	69.80	PLH949	\$	78.50
Range Rover						
Classic SWB up to SA658966						
RH Front, Genuine	RNH539	\$	POA	RNI317	\$	POA
RH Front, ProLine	PLH539	\$	89.50	PLI317	\$	129.00
LH Front, Genuine		\$	199.95	RNI318	\$	599.95
LH Front, ProLine	PLH540	\$	89.50			
RH Rear, Genuine		\$	POA	RNI323	\$	POA
LH Rear, Genuine	RNH946	\$	116.58	RNI322	\$	POA
Range Rover P38A						
RH Front, Genuine		\$	395.58	RNL753		284.52
RH Front, ProLine		\$	99.95	PLL753	\$	78.99
LH Front, Genuine		\$	395.58	RNL767		301.97
LH Front, ProLine	PLI/51	\$	99.95	PLL767	\$	78.99
Range Rover P38A	DNINIOOO		470.00	DNU 750		004 50
RH Rear, Genuine		\$	473.28	RNL753	\$	284.52
RH Rear, ProLine		¢	407.00	PLL753	\$	78.99
LH Rear, Genuine		\$	467.82	RNL767	\$	301.97
LH Rear, ProLine				PLL767	\$	78.99
Range Rover L322 (complete unit v	with regulate	ro	nd motor)			
RH Rear, Genuine		n a	nu motor)	Included	¢	209.95
LH Rear, Genuine				Included	-	209.95
				monuou	ψ	200.00

Discovery II		D=		
ACE &	-RO	ER		
Power	Genuine	Pau	+c	
Steering Fluid		- Ful	13	
Discovery II		R. W.	1	
ACE & Power Steering Fluid,	Cold Climate Power Steering Fuld		6	
1 Litre RNN517 \$ 34.95	AND 110		-	
Tie Rod Ends			9	
Discovery I 1994-'99				
	enuineRNS		59.95	
	roLinePLS		26.50	
LH Thread, Includes hardware, GenuineRNS070			69.95	
LH Thread, Includes hardware, ProLinePLS070			26.50	
Discovery II 1999-'04				
Drag Link Assembly LHD, Genuin	eRNH	138 \$	229.95	
Track Rod Assembly, Genuine	RNH	072 \$	219.95	
Ball Joint Track and Drag, GenuineRNH139				
Nyloc Nut, 12mm, Genuine	RND	879 \$	3.95	

Red	gulato	r	Мо	tor	
Discovery I up to SA137189					
RH Front, GenuineRNI	4539 \$	POA	RNF	1948 \$	399.50
RH Front, ProLinePLH		89.50	PLH	948 \$	199.95
LH Front, GenuineRNI		199.95	RNF	1950 \$	POA
LH Front, ProLinePLH	1540 \$	89.50	PLH	950 \$	199.95
RH Rear, GenuineRNI	-1944 \$	POA	RNF	1952 \$	469.95
LH Rear, GenuineRNI	1946 \$	116.58	RNF	1953 \$	504.79
Discovery I from SA137190					
RH Front, GenuineRNI	1542 \$	229.95	RNF	1949 \$	259.95
RH Front, ProLinePLH	1542 \$	69.00	PLH	949 \$	78.50
LH Front, GenuineRNI	4541 \$	215.95	RNF	1 951 \$	259.95
LH Front, ProLinePLH		69.00	PLH	951 \$	79.99
RH Rear, GenuineRNI	1945 \$	179.95	RNF	1949 \$	259.95
RH Rear, ProLinePLH	945 \$	69.80	PLH	949 \$	78.50
LH Rear, GenuineRNI		179.95	RNF	1 951 \$	259.95
LH Rear, ProLinePLH	947 \$	69.80	PLH	951 \$	79.99
Discovery II					
RH Front, GenuineRNI		229.95		1949 \$	259.95
RH Front, ProLinePLH		69.00	PLH		78.50
LH Front, GenuineRNI		215.95	RNF		259.95
LH Front, ProLinePLH	1541 \$	69.00	PLH	951 \$	79.99
Discovery II up to 1A719661					
RH Rear, GenuineRNI	315 \$	282.59			259.95
RH Rear, ProLinePLI		69.50	PLH		78.50
LH Rear, GenuineRNI		285.67	RNF		259.95
LH Rear, ProLinePLI	316 \$	69.50	PLH	951 \$	79.99
Discovery II from 1A719662					
RH Rear, GenuineRNI		282.59	RNI	319 \$	241.34
RH Rear, ProLinePLI		69.50	DNU		050.07
LH Rear, GenuineRNI	316 \$	285.67	RNI	320 \$	252.67
LH Rear, ProLinePLI	316 \$	69.50			
Defenden					
Defender Menuel Windows (verwieter enks)					
Manual Windows (regulator only) RH Front, Genuine, 1987-2006RNG	1788 \$	152.61			
		197.83			_
RH Front, Genuine, 2007 onRNI LH Front, Genuine, 2007 onRNI		197.83			
LH Front, Genuine, 2007 onPLL		79.95			_
Electric Windows (complete unit with re					
RH Front, GenuineRNI			Incl	uded \$	324.85
LH Front, GenuineRNI					324.85
LE Front, Genuine	./02		Inci	naea 🦻	324.80



Rock Sliders, Bumperettes

Series II, IIA, III with Jack Points, Galvanized	RNA1011 \$ 399.00
Series III 109" Rock Sliders Pair	RNA1109S3 \$ 459.64
Defender 90, Mantec with Jack Points, Black	RNA1001 \$ 399.00
Defender 90, Terrafirma Rock Slider Set w/Tree Bars, Black	TF801 \$ 429.00
Defender 90, Rovers North Rock Slider Set with Tree Rail, Black	RNA5608 \$ 399.00
Defender 90, Rovers North Rear Bumperette Set, Black	RNA0126 \$ 299.00
Defender 110, Mantec with Jack Points, Black	RNA1005A \$ 499.00
Defender 110, Terrafirma Rock Slider Set w/Tree Bars, Black	TF810 \$ 479.00
Defender 110, Rovers North Rock Slider w/Tree Bars, Black	RNA5609 \$ 459.00
Defender 110, Rovers North Rear Bumperette Set, Black	RNA0201 \$ 339.00
Discovery I, Range Rover Classic 100", with Jack Points, Black	RNA2014 \$ 579.00
Discovery I, Terrafirma Rock Slider Set w/Tree Bars, Black	TF807 \$ 699.00
Discovery II, Terrafrima Rock Slider Set, Black	RNA1117 \$ 599.00
Discovery II, Terrafirma Rock Sliders w/Tree Bars, Black	TF809 \$ 699.00



18.4	
Next Generation 🛛 📎	
Differential Guards. RNA010	ю 📁
Feature a wraparound hot dipped galva- 🛛 🖌 🔏 🌂	
nized formed 3mm steel plate. Designed to	A 0
withstand off-road impact and to skid over	
obstacles. Easy to install and easy to remove for 🛛 🕤 🦷	3
complete service access. Includes mounting hard-	
ware. Made in the UK.	21
Front Differential Guards	
Series III, Defender 1983-2014, Range Rover Classic 1971-1995,	
Discovery I-II 1993-2004RI	NA0100 \$ 125.00
Rear Differential Guards	
Series III, Defender 90 ONLY 1985-2001, Range Rover Classic 1971-1995,	
Discovery I-II 1993-2004RI	
PUMA Style 110, 130, 2001-2015 and Defender 110XD TUMRI	NA0103 \$ 119.95
Differential Guard Salisbury, 109 & 110 1972 onRI	NA0102 \$ 89.95



A stylish close fit off-road bumper for enhanced approach angle. Features wrap

around edges with a special washer fluid reservoir protection plate. A direct replacement for 2003 -2004 stock bumper. Requires removing the bottom inch of plastic center grill on 1999-2002 models. Made from 5mm steel with black powder coat finish. Uses popular Warn 9 mount pattern to fit most electric winches. Will require removing a section of center grill to accommodate winch. Includes mounting hardware. Made in the UK by Terrafirma. For swivel recovery shackles use TFSRP.

RNA189 \$18.95

Terrafirma Front Winch Bumper, includes mounting hardware. TF009A \$ 699.00

Flip Up License Plate Holder for Roller Fairlead

Designed to bolt into the top of Warn style roller fairleads. Flips up and out of the way for winching. 16 guage construction. Black powder coat finish. Includes hardware for mounting license plate. Made in the USA by Tuffy. **RNA189 \$ 18.95**





Rear Heavy Duty Bumper - Discovery II, Rear heavy duty bumper. Black powder					
coat finish. Made in the UKRNA196	\$	499.00			
Terrafirma Heavy Duty Rear Bumper, includes mounting hardware. For swivel n	eco	overy			
shackles use TFSRP. Made in the UK TF090A	\$	699.00			
Swivel Recovery Shackle fits front bumpers TF009A,					
RNA195, RNA194, and rear bumper TF090A TFSRP	\$	79.00 ea			
Access Ladder Rear, Discovery I, II, Genuine	\$	159.95			
Access Ladder Rear, Discovery I, II, Powder coated over zinc plating,					
superior corrosion resistance, ProLinePLA661	\$	99.98			

Extreme Suspension Gear for Off-Road use

Fits Defender, Discovery I, Range Rover Classic

Adjustable Heavy Duty Panhard Rod Discovery I, RRC, Defender, ProLine PLS024A \$ 129.00 Discovery II '99-2002 TF254 \$ 199.99 Discovery II '03-2004 TF256 \$ 199.99

RNA5612

Solid Steel Heavy Duty Steering Rod Sets Complete kit for upgrading both front axle steering tubes for

complete kit for apgrading betri font axie steering tabes for					
extreme duty. Includes zinc coated solid steel track rod,					
drag link and replaceable tie rod ends with					
HD lock nuts instead of clamps.					
Series II-III 88, 109 all models 1959-1984RNA5612 \$ 199.50					
Defender all modelsRNE448HD\$ 199.50					
Discovery I, RRC, ProLine 3 rod endRNA562 \$ 199.50					
Discovery II Powder coated over zinc					

coated steel, ProLine RNA5611 \$ 219.99

TF508

RNA562

Castor Correction Bushing Kit

For front radius arms. An inexpensive way to restore positive caster angle to a vehicle lift with 2-3 inches. Set of 4. CALR2 \$ 129.95

Corrected Front Radius Arms for Lifted Land Rover Vehicles Realigns caster angle for correct front axle

steering and handling geometry. Sold as pairs. **Front Radius Arms** 3 Degrees (2-4" lift) pair TF508 \$459.00 6 Degree (4-6" lift) pair RNA0747 \$ 628.95

Heavy Duty Spring Retainers Heavy duty coil spring retaining plates. Sold in pairs. Front Pair TF505 \$12.99 Rear Pair TF506 \$ 12.95 Rear HD D110 TF507 \$ 12.99

> **Propshaft Spacer Kit** Extends driveshaft length 15mm. Fits front or rear. RNA512 \$ 29.95

TE507

RNA511

hardware

Lift Spacer Sets 25mm billet aluminum

anodized spacer set with

Front Spacer Set of 2.

Rear Spacer Set of 2.

RNA510 \$ 75.00

RNA511 \$ 75.00

RNA5611

RNA512

Heavy Duty Rear Cranked Trailing Link Set

Rear trailing link set, locates rear axles to chassis. Designed for vehicles with suspension lifts from 2 to 4 inches above stock height. Offset angle allows more movement where the trailing link meets the chassis for greater axle articulation and improved off-road performance. Set includes 2 trailing links with Ploy Flex bushings for the rear axle attachment bolts. Grey powder coat finish. Made in the UK. FITS: Defender all models 1993- 2014 Except XD, Range Rover Classic 1971-1995 with coil spring suspension, Discovery L 1993-1999 RNA5610 \$ 198.00

RNA5610



Heavy Duty Shock Tower Sets

8" HD Shock Tower Set. Terrafirma TF503

allow more suspension drop. **Defender, Discovery I, RRC**

10" HD Shock Tower Set

Discovery II

Available in standard 10" height or lowered 8" height to

\$139.95

\$ 139.95

\$189.00

TE504

models. Sold as a pair with nyloc nuts. TF502 \$ 27.95

Coil Spring Dislocation Cones

When longer than standard front shocks are fitted the coil spring can move around becoming dislodged on full suspension drop out, sometimes failing to relocate correctly when the suspension compresses again. Fitting dislocation cones in conjunction with spring retaining plates TF505 will ensure the spring re-seats correctly every time.

Front Dislocation Cones TF501 \$ 89.00 Rear Dislocation Cones TF510 \$ 89.00



ProLine 2 Inch Lift Spacer Kit Raise your coil sprung vehicle by 2 inches, using our welded steel Lift Spacer Kit. Easy to install, for that DIY person, no special tools are required. Fits between axle and spring plate. Set of 4 (2 front and 2 rear). Does not fit Discovery II's. Fits: Range Rover Classic, Defender 90/110, Discovery | RNA5102 \$ 99.95



Shocks for Land Rover

Series IIA, III, Defender, Discovery I & II, Range Rover Classic, P38A



NEW Front Struts for 2003-'09 Range Rover L322

Refurbish your 2003-'09 Range Rover L322 air suspension 1.7.1

system with completely new OEM front struts.				
2003-'06 RH, Genuine	RNI375	\$1234.15		
2003-'06 RH, ProLine	PLI375	\$ 589.00		
2003-'06 LH, Genuine	RNI373	\$1234.15		
2003-'06 LH, ProLine	PLI373	\$ 589.00		
2007-'09 RH, ProLine	PLN031	\$ 589.00		
2007-'09 LH, ProLine	PLJ700	\$ 589.00		

ES9000 Standard Length Shock Kits

These Pro Comp ES9000 dual action nitrogen gas shocks incorporate a twin-tube cellular gas design that prevents foaming and reduces shock fade to improve the ride quality of leaf spring suspension. Shock sets include bushings and optional poly vinvl dust boots in black.

Kits sold as set of four shocks.

Series II, IIA, III	
Front & Rear shock kit 109"	PCS3109
Front & Rear shock kit 88"	PCS3088
Discovery I, Range Rover	Classic, Defender
Front & Rear Shock Kit	PCS9000

209.00 199.00

199 00

ES9000 + 2 inch Raised Shock Kits

Nitrogen gas charged shocks with two inches of extra travel. (Designed for off-road performance for vehicles with raised suspension of two inches or less). Excellent all around ride quality and handling. Shock sets include bushings and optional poly vinyl dust boots in black. Kits sold as set of four shocks. Discovery | 1989-1999 \$ 199.00 Front & Rear Shock Kit.....PCS9030 Range Rover Classic 1987-1993 with coil suspension \$ 199.00 Front & Rear Shock Kit.....PCS9050 Defender 1983-1998 Front & Rear Shock Kit.....PCS9020 \$ 199.00

Bilstein Standard Length Shocks & Steering Dampers

The world leader in gas-pressurized shock absorber technology. Bilstein utilizes a one piece seamless monotube design filled with oil and nitrogen gas in a pressurized, sealed compartment. We recommend for use with Land Rover Genuine Standard or Heavy Duty springs in normally equipped vehicles. Not recommended for heavily ladened vehicles with oversize tires. Lifetime warranty.

ures. Liteunie warranty.			
Kits sold as set of four shocks.		- 10	P 4
Defender	RNA243-4	\$	439.00
Set of four shocks & damper	RNA243-5D	\$	539.00
Discovery I 1994-1999	RNA243-6	\$	439.00
Set of four shocks & damper	RNA243-7	\$	539.00
Discovery II 1999-2004	RNA6046-7	\$	599.00
Range Rover Classic w/coil spr	ings 1987-1995		
Set of four shocks	RNA243-4	\$	439.00
Set of four shocks & damper	RNA243-5	\$	539.00
Range Rover Classic LWB w/ a	ir suspension		
Set of four shocks	RNA2152-3	\$	429.00
Range Rover P38A 1999-2002	RNA2214-5	\$	439.00
Steering Dampers			
Defender	RNA235	\$	139.95
Discovery I, RR Classic	RNA245	\$	139.95
Discovery II		Ŝ	139.95
		٠	



Big Bore Expedition Shocks

Developed specifically for fully laden working Land Rovers. Features include: 76mm body, twin tube design • 50mm internal bore and piston

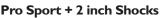
- 20mm double chromed shaft High temperature oil fluid
- 2.5mm outer shock tube wall thickness
- 14mm mounting pins. Superior all around performance. Kits sold as set of four shocks.
- Discovery | 1989-1999

Range Rover Classic 1987-1993 with coil s	suspension
Defender	
Front and rear shock kit	\$ 359.00

Front and rear shock kit

Steering Dampers

RNA811	\$	54.50
RNA832	\$	59.95
TF835	\$	119.95
	RNA832	RNA811 \$ RNA832 \$ TF835 \$



Exclusively designed for off-roading Land Rovers. This is Terrafirma a true +2" longer than standard shock. The advantages



RNK728

errafirMa

Serious 4x4 Ac

when driving off-road are remarkable as these shocks are built with hardcore use in mind. Fitted with velocity sensitive valving means the shock will automatically adjust its internal damping to suit driving conditions, the harder you punish them the better they work. On the drive home you'll really notice the superior ride quality and handling.

Kits sold as set of four shocks.	
Discovery I 1989-1999	
Range Rover Classic 1987-1993 w/coil sus	sp.
Defender	6
Front and rear shock kitRNK722	\$ 329.00
Discovery II 1999-2004	2
Front & Rear Shock KitRNK728	\$ 239.00
Steering Dampers	-
Discovery I '89-1999, RRC '87-'95 RNA811	\$ 54.50
Discovery IIRNA802	\$ 53.95
DefenderRNA832	\$ 59.95
Return to Center Damper TF835	\$119.95







NEW Fox Shock Direct Replacement Shocks

FOX direct replacement shocks deliver race-winning performance in a simple direct replacement bolt on shock. Each application has been rigorously tested by our engineers to maximize suspension travel and performance on and off the road. Direct replacement shocks are available in hundreds of applications from stock to lifted, as well as aftermarket kit replacements. FITS: Front Defender all models, Range Rover Classic up to 1993 Except LWB, Discovery I all models. Sold as each. FOX SHOCK IFP FRONT 406200 \$ 209.95 ea

216420

NEW Fox Shock for +2" Raised Suspension

Built for Land Rover models with raised suspension using plus 2 inch coil springs or spacers. Fox direct replacement shocks deliver race-winning performance in a simple direct replacement bolt on shock. Each application has been rigorously tested by our engineers to maximize suspension travel and performance on and off the road. Thoroughly perfected in brutal conditions that you will probably never experience. Fox athletes push the boundaries in competition to develop race-proven performance you can bolt onto your Land Rover. Features an adjustable remote reservoir. **FITS: Rear Defender all models, Range Rover Classic up to 1993 Except**

IWR	Discoverv	1	all	alahom	hla2	as each
LVVD.	DISCUVEIV		an	illouels.	SUIU	as cauli.

FOX SHOCK PS, IFP 0-1" LIFT FRONT	\$ 129.95 ea
FOX SHOCK PS, IFP 0-1" LIFT REAR970425	\$ 129.95 ea
FOX SHOCK PS, IFP 1.5-3.5" LIFT FRONT804258	\$ 129.95 ea
FOX SHOCK PS, IFP 1.5-3.5" LIFT REAR	\$ 129.95 ea
FOX SHOCK REMOTE RESERVOIR 2.0 SERIES	
C/D ADJUSTABLE REAR216420	\$ 334.95 ea



250208

406200

Rear Roost Shield Kit

Protects rear shock shaft


and seals from rocks kicked up by tires. The Roost Shield securely attaches to 2.0 Performance Series IFP and 2.0 Evolution Series IFP rear shocks. The kit includes a pair of rigid ABS Roost Shields and all mounting hardware. 2.0 IFP Rear Roost Shield Kit (pair) 250208 \$ 29.99 pr

Terrafirma 2" Lift Coil Spring Selection

All Terrafirma Coil Springs have been designed to provide approximately 2" (50mm) of lift while carrying light, medium or heavy loads.

Load carrying coil springs are often progressive or variable (V) this provides a combination of comfort and load carrying in one spring. It is worth noting that Terrafirma coil springs are sold in pairs, in many cases one spring is 10mm longer than the other, the longer spring should always be fitted to the driver's side. **Sold in pairs.**

Terrafirma Coil Springs	Light Load	Medium Load	Heavy Load		
Defender 90					
Coil Spring Front, pair	TF014 \$ 129.99	TF018 \$ 149.00	TF015 \$ 139.50		
Coil Spring Rear, pair	TF015 \$ 139.50	TF023V \$ 147.95	TF027V \$179.00		
Defender 110					
Coil Spring Front, pair	TF014 \$ 129.99	TF018 \$ 149.00	TF015 \$ 139.50		
Coil Spring Rear,pair	TF010 \$ 219.00	TF019 \$ 219.00	TF011 \$239.00		
Discovery I / RR Classic					
Coil Spring Front, pair	TF014 \$ 129.99	TF018 \$ 149.00	TF015 \$ 139.50		
Coil Spring Rear, pair	TF015 \$ 139.50	TF023V \$ 147.95	TF027V \$179.00		
Discovery II (non-ACE)					
Coil Spring Front, pair		TF042 \$ 134.95	TF052 \$ 109.50		
Coil Spring Rear, pair		TF023V \$ 147.95	TF027V \$179.00		





ABOVE AND BEYOND

STAY TRUE TO YOUR LAND ROVER WITH LAND ROVER GENUINE PARTS

Land Rover Genuine Parts are designed specifically for your vehicle and come with numerous benefits that will ultimately help extend the lifespan of your Land Rover.

The advantages of Land Rover Genuine Parts:

• These parts have been designed, tested and manufactured according to Land Rover's uncompromising premium standard to ensure the superior quality and durability of every part.

Every Land Rover Genuine Part comes with a 12-month warranty.

• With each part and component, you can have complete confidence in its fit, quality, durability and function.

Land Rover Genuine Parts, in combination with regular vehicle maintenance,
will help protect your Land Rover, providing enhanced safety and performance.



Discovery II Rear Air to Coil Spring Conversion Kit Kit contains Genuine parts, everything for the conversion, instructions and hardware. Discovery II, Genuine RNK5118 \$ 319.00

Land Rover Genuine Shocks for Discovery II

DISCOVERY II, UP TO 2002

FOR COIL SPRING w/ACE (ACTIVE	CORNERING ENHA	N	EMENT)
FRONT, EACH	RND786	\$	99.00
REAR, EACH	RNH069	\$	99.00
FOR COIL SPRING w/o ACE			
FRONT, EACH	RND785	\$	99.00
REAR, EACH	RND817	\$	133.72
FOR AIR SPRINGS w/ACE			
FRONT, EACH	RND787	\$	99.50
REAR, EACH	RND819	\$	99.80
FOR AIR SPRINGS w/o ACE			
FRONT, EACH	RND787	\$	99.50
REAR, EACH	RND818	\$	99.50

RND785



Land Rover Genuine Superior Performance Variable Rate Coil Spring Kits



AND ROVER

\$ 459.50
\$ 398.00
\$ 389.00
\$ 459.50
\$ 439.00
\$ 539.00
\$ 439.00
\$ 459.50
\$ 319.00
\$ \$ \$ \$ \$

RND817

Suspension Kits

RNQ846



Terrafirma Pro Sport +2 inch heavy duty suspension kits

Include; 4 Terrafirma +2 inch Pro Sport shocks and 4 +2 inch springs. Great off-road, excellent on-road.

Defender 90, Terrafirma Pro Sport HD Suspension KitRNK725	\$ 559.95
Defender 110, Terrafirma Pro Sport HD Suspension Kit RNK727	\$ 639.00
Discovery I, 1994-'99, Terrafirma Pro Sport HD Suspension KitRNK726	\$ 559.95

 Terrafirma All Terrain Heavy Duty Suspension Kit. Designed for Discovery II's with extra large tires and extra accessory weight. Very good off-road, very good on-road. Includes 4 Terrafirma +2 inch All Terrain shocks and 4 +2 inch springs.

 Discovery II, 1999-'04, Terrafirma All Terrain HD Suspension Kit......TF230
 \$ 499.00



Heavy Duty Air to Coil Conversion Kit with +2" Long Travel Shocks

PLF171		
Contratiction terraticties	RNA832	
Steering Dampers		
Defender, Steering Damper, Terrafirma	RNA832	\$ 59.95
Defender, Steering Damper, Genuine	RNF171	\$ 139.95
Defender, Steering Damper, ProLine	PLF171	\$ 62.95
Defender, Return to Center Damper, Terrafirma	TF835	\$ 119.95
Discovery I, RRC, Series 88, 109, Genuine	RNS122	\$ 129.95
Discovery I, RRC, Series 88, 109, ProLine	PLS122	\$ 44.50
Discovery I, RRC, Series 88, 109, Bilstein		\$ 139.95
Discovery II, Steering Damper, Genuine		\$ 129.95
Discovery II, Steering Damper, ProLine		\$ 49.99
Discovery II, Steering Damper, Terrafirma HD		\$ 53.95
Range Rover P38A, Steering Damper, Genuine		\$ 122.57
Range Rover P38A, Steering Damper, Terrafirma		\$ 69.95

Replacement Air Springs

DISCOVERY II			
AIR SPRING REAR W/LEVELING, GENUINE	RND823	\$ 4	53.18
AIR SPRING REAR W/LEVELING, PROLINE	PLD823	\$ 1	99.95
RANGE ROVER P38A 1995-2002			
AIR SPRING FRONT, PROLINE	PLD262	\$ 1	59.00
AIR SPRING REAR, PROLINE	PLD263	\$ 1	59.95
RANGE ROVER CLASSIC			
AIR SPRING FRONT, GENUINE		\$4	49.95
AIR SPRING FRONT, PROLINE	PLS035	\$ 2	219.95
AIR SPRING REAR, GENUINE		\$ 4	29.95
AIR SPRING REAR, PROLINE	PLS036	\$ 2	219.95
RANGE ROVER L322 2003-2012			
AIR SPRING REAR AXLE-L322 RANGE ROVER			
FROM (V)6A233427, GENUINE	RNQ846	\$ 3	399.99





OME Coil Spring Kits

Defender 90, Extra Heavy Duty, Coil Spring Kit.OMED90SK2\$ 399.00Defender 90, Std. Heavy Duty, Coil Spring Kit.OMED90SK1\$ 399.00Defender 110 Regular Standard Heavy Duty, Coil Spring Kit.OMED110RSK1\$ 399.00Defender 110 SW Extra Heavy Duty, Coil Spring Kit.OMED110RSK1\$ 399.00Defender 110 SW, Std. Heavy Duty, Coil Spring Kit.OMED110SK2\$ 399.00Re Classic, Coil Spring Air Suspension Conversion Kit, OME.S 389.00R Classic, Coil Spring Air Suspension Conversion Kit, OME.\$ 499.00

Old Man Emu Heavy Duty Springs & Shock Kits


Ideal for owners using oversize tires combined with heavy duty bumper/winch combinations and extra vehicle equipment. Designed for heavy duty off-road use. Will raise vehicle approximately 1 inch. Great off-road, fair on-road. Includes 4 OME Nitro Charger Sport Shocks & 4 OME springs. Imported from Australia. Standard Length.

	100	100	(m)	
Defender 90, Standard Duty	OMED	90K1	\$ 799.00	
Defender 90, Heavy Duty	OMED	90K2	\$ 799.00	
Defender 110 Station Wagon, Standard Duty	OMED	110K1	\$ 799.00	
Defender 110 Station Wagon, Heavy Duty	OMED	110K2	\$ 829.00	
Defender Pick Up or Hardtop, Standard Duty	OMED	110RK1	\$ 799.00	
Defender Pick Up or Hardtop, Heavy Duty	OMED	110RK2	\$ 799.00	
Discovery I 1994 - 1999, Standard	OMED	S1K1	\$ 799.00	
Discovery I 1994 - 1999, Heavy Duty	OMED	S1K2	\$ 799.00	
Discovery II 1999-2004, Standard	OMED	S2K1	\$ 829.00	
Discovery II 1999-2004, Heavy Duty	OMED	S2K2	\$ 849.00	
Range Rover Classic 1987-1993 Coil spring, Standard	OMER	RK1	\$ 799.00	
Range Rover Classic 1987-1993 Coil spring, Heavy Duty	OMER	RK2	\$ 799.00	
Steering Dampers				
Defender	OMES	D32	\$ 94.50	
Discovery I, Range Rover Classic	OMES	D11	\$ 98.00	
Discovery II			\$ 96.50	
•				

Genuine Shock & Spring Kits

The first comment we receive from guests who test drive a new Defender is about how well it rides and handles. We got so many requests from owners desiring to improve their suspension to the level of a new Defender that we started stocking the latest and greatest Land Rover shocks. Land Rover Genuine Suspension components feature superior performance variable rate coil springs and Genuine shocks feature the latest nitrogen gas pressurized valving technology for overall superior suspension performance. So if you have had enough of aftermarket replacement suspension kits and long for something better, you won't be disappointed with Genuine Land Rover parts. Each kit includes four Genuine coil springs and four Genuine shocks for a complete replacement matched set, shock mounting bushings and hardware included.





snown above

Genuine

GENUINE LAND ROVER DEFENDER SHOCKS

LAND ROVE

236 HGM

Shock Absorber Front 90/110/130RNJ729	\$ 119.95 ea
Shock Absorber Rear 90RNJ722	\$ 139.95 ea
Shock Absorber Rear 110/130RNJ723	\$ 129.95 ea
Shock Kit Defender 90 (includes 2 front,	
2 rear shocks, 1983-2015)RNK731	\$ 499.95
Shock Kit Defender 110/130 (includes 2 front,	
2 rear shocks, 1983-2015)RNK732	\$ 479.95



duty rear suspension. This inner coil kit inserts into your existing heavy duty rear springs. Improves handling onroad and increases load capacity without the harsh ride. Kit contains two rear inner coils, upper and lower retainers, Genuine parts. Fits Defender 110, 130 only. RNK5119 \$ 499.00

GENUINE LAND ROVER SHOCK AND SPRING KITS DEFENDER 90, Standard DEFENDER 90, Heavy Duty DEFENDER 110, Standard DEFENDER 110, Heavy Duty

.RNK5300 \$ 984.95 .RNK5301 \$ 984.95 .RNK5302 \$ 889.95 .RNK5303 \$ 899.95



Planning on towing with your Land Rover? Perfect for towing or recovery, class III receiver hitches bolt onto the rear frame member.

Perfect for towing or recovery, class III receiver hitches bolt onto the rear frame member. Can be incoporated with pintel style hitch. Includes mounting hardware. We offer receiver hitch kits to fit most Land Rover models and are Class III rated.

Receiver Hitch, Defender 1984-1998RNH110	\$ 249.00	
Receiver Hitch, Defender 1999 -2013RNA091	\$ 279.95	
Receiver Hitch, Series IIA, III Standard ChassisRNA084	\$ 229.95	
Receiver Hitch, Front Mount DefenderRNA085	\$ 279.00	
Receiver Hitch, Series IIA, III Military Chassis	\$ 289.95	
Receiver Hitch, Series IIA, III 109" S.WRNA087	\$ 229.95	
Bracket Tow Hitch, Range Rover P38ARNH349	\$ 150.59	
Receiver Hitch Plug, "Land Rover"RNN397	\$ 17.95	
Receiver Hitch Plug, "Land Rover"	\$ 4.40	
Receiver Hitch Adaptor, Tow JawRNA082	\$ 64.95	
Tow Jaw Assembly, 7,700 lb Camel Trophy Style	\$ 89.50	
Shackle Mount, 2" Receiver with Hitch Pin	\$ 49.98	
Lift Ring Front Bumper, Series IIA & III, GenuineRNE426	\$ 69.95	
Lifting Towing Ring Front Bumper, Series II-III, ProLinePLN959	\$ 29.99	
Front Lifting Ring Set, Series II-III, ProLine (front pair, hot dipped galvanized		
finish, includes all hardware)PLK611	\$ 84.95	



Trailer Wiring Harness Kits Our Genuine Trailer Wiring and Hitch Kits will get the job done. Includes: converter 4-prong receptacle and all necessary wi		160	F	RND241
Trailer Wiring Harness, Discovery II, Ger	nuine	RND241	\$	379.95
Trailer Wiring Harness, Range Rover P38	A, Genuine	RND170	\$	521.51
Trailer Wiring Harness, 7-4 Pin Adapter, 0	Genuine	RNS557	\$	59.29
Plug 7 Pin Trailer Lamps	•	RNQ614	\$	25.80

Range Rover L322 Headlamps

	Range Rover L322 Headlamps				
1	. HEADLAMP ASSY LHF LHD L322 W/XENON BULB	RNI372	\$1	1311.61	
	HEADLAMP ASSY LH L322 FROM 4A159401	RNJ927	\$1	1019.91	
2	LAMP ASSEMBLY LH FRONT FOG	RNI201	\$	139.95	
	LAMP ASSEMBLY RH FRONT FOG	RNH785	\$	139.95	
	Side Marker Lamps				
	Defender, Discovery, Range Rover P38A, LR2, LR3, L322				
	. FRONT DEFENDER 93+94, ProLine	PLC848	\$	14.65	
	REAR DEFENDER 93+, ProLine		\$	14.65	
4	. LHF DISCOVERY/DEFENDER, ProLine		Ŝ	12.95	
	RHF DISCOVERY/DEFENDER, ProLine		\$	9.95	
5	LH REAR NAS DEFENDER 90, ProLine		\$	29.95	
	RH REAR NAS DEF 90 '95, Genuine		\$	49.95	
	LH REAR NAS DEF 90 '95+'97, Genuine	RNE757	\$	29.95	
6	DEFENDER & FREELANDER, Genuine		\$	42.96	
7	. CLEAR SIDE MARKER LAMP SET DISCOVERY I, Genuin		\$	69.88	
8			\$	19.62	
9	DEFENDER, DISCOVERY, P38A, ProLine	PLE810	\$	5.65	
	DEFENDER, DISCOVERY, P38A, Genuine	RNE810	\$	34.95	
1	0. FRONT SIDE MARKER LR3, LR2 & L320, Genuine	RNL353	\$	62.73	
1	1. RHR w/SIDE MARKER LR3, Genuine	RNQ650	\$	334.56	
	LAMP ASSY LHR w/SIDE MARKER LR3, Genuine	RNQ651	\$	334.56	
1	2. LAMP ASSY FRT SIDE MARKER L322 2004+, Genuine	RNI383	\$	53.14	
1	3. LAMP ASSY LHF SIDE FLASHER - L322, Genuine	RNQ652	\$	159.95	
	LAMP ASSY RHF INDICATOR L322 LHD, Genuine	RNQ653	\$	150.34	
1	4. HARNESS SIDE MARKER LAMP DEF 95MY>, ProLine	PLE803	\$	29.95	
	BULB 12V 3W SIDE MARKER, Genuine	RNI222	\$	1.95	



Lighting



Ideas today for

e cars of tomorrow



Hella 60/55w HB2 (9003) bulb included!

Hella Vision Plus Conversion Headlamp

High performance European headlamp technology - street legal D.O.T. version.

This is the most powerful, legally-approved headlamp on the market. These headlamps provide a precise, focused beam pattern that turns night into day! Single headlamp, includes 60 watt high beam / 55 watt low beam replaceable HB2 (9003) bulb and dust cover. Fits Series, II, IIA, III, Defender 90, 110, 130, and Range Rover Classic.



Defender NAS Lamp Assemblies


Brighten up your Defender with our Wipac Lamp assemblies. Includes mounting screws and bulb holder. Bulb not included. When upgrading a '94 NAS 90 or '93 NAS 110 you need to purchase PLK289CK.

1.	Stop/Tail Lamp, Red, ProLine (each)PLC867	\$ 15.80
2.	Directional Lamp, Amber, ProLine (each)PLC868	\$ 15.80
3.	Reverse Lamp, Clear, ProLine (each)PLC869	\$ 15.80
4.	Plinth mounting base for lamps, ProLine (each)PLC861	\$ 6.99
5.	Rear NAS Lamp kit Includes 5 plinths, 1 reverse, 2 directional,	
	2 stop/tail lampsPLK861	\$ 99.95
	Adaptor Kit for Series II-III, Allows NAS Lamp Kit PLK861 to	
	plug directly into Series harnessPLK861AK	\$ 98.00
Co	nnector Kit for LED Lamp KitPLK289Ck	\$ 49.95

Defender Rear Light Waterproof Boot Kit

Kit includes new bulb sockets, rubber boots, clamps, connector repair kit and sealing compound. Does

all five rear lamp assemblies. All components are



available individually, see parts at left (does not include bulb). For Round NAS Defender Tail Lamps 1995 on, ProLineRNK9095 \$ 189.50

Rear Plate Lamp Assembly

All Defender & Series models. Includes bulbs, Genuine RNF439 \$ 23.50 ProLine PLF439 \$ 9.95



AND





PLI239

Normal Style Lamp Assemblies

Applicable to all models from Series I up to 1999 Defender. Automotive plastic construction for corrosion resistant operation with removable lens. Equipped with 36-inch long wire harness with bullet end connectors. 2.75 inch diameter. Bulb not included.

1.	Stop / Tail Lamp, Red, Genuine (each)RNF199 Stop / Tail Lamp, Red, ProLine (each)PLF199	\$ \$	29.95 15.95
2.	Directional or Park Lamp, Amber, Genuine (each)RNF188	\$	44.95
	Directional or Park Lamp, Amber, ProLine (each)PLF188	\$	6.98
3.	Park or Reverse Lamp, Clear, Genuine (each)RNF187	\$	20.95
	Park or reverse Lamp, Clear, ProLine (each)PLF187	\$	7.98
4.	Vehicle Kit, 2 park, 4 directional, 2 stop/tail lamps, GenuineRNK188	\$	279.95
	Vehicle Kit, 2 park, 4 directional, 2 stop/tail lamps, ProLinePLK188	\$	69.95
5.	Bulb, Directional, 12 Volt, Genuine (each)RNE627	\$	2.95
	Bulb, Stop/Tail, 12 Volt, Genuine (each)RNE626	\$	2.59

Defender Normal Style Lamp Assemblies 1999 on

With fixed lenses. Bulbs included as indicated.

Front Indicator Clear with Amber Bulb, Genuine	RNL413 RNL106	\$ \$	
Front Side/Parking Lamp Clear with Clear Bulb, Genuine	RNL104	\$	39.95
Rear Stop/Tail Lamp Red with Clear Bulb, Genuine	RNL155	\$	22.26
Rear Indicator Amber with Clear Bulb, Genuine.	RNH970	\$	24.95

Interior Dome Lens & Lamp Asse	RNS936	РШ	-319 R	NL1	159	
Dome Lens, Range Rover	r Classic, ProLine	PLE923	PLE923	\$	16.79	
Dome Lamp Assembly, S	eries & Defender, ProLine	PLE923	PLF319	\$	23.50	
Switched Dome, Defend	ler 1994 on, Genuine		RNL159	\$	39.45	
Bracket for Switched Do	me light			\$	18.20	
Interior Lamp Assm, Def	NAS 90 Soft Top'94-97, Ge	nuine	RNS936	\$	44.95	

Lighting



NEW LED Lamps for Series and Defender

Standard 2.75" inch lights as fitted to Series and Defender.

- 100% Waterproof
- Low Energy Consumption
- Long 100,000+ Hour Life
- Super Bright for Increased Visibility
- Easy to Install

Clear Parking LampLED6085 Clear / Amber Directional FrontLED6489		29.95 29.95
Clear / Amber Directional RearLED6186	-	29.99
Amber DirectionalLED6287	-	29.95
Red Stop / TailLED6388	\$	29.95
Clear / Red Stop / Tail LED6590	\$	29.95
Adj. 12V Flasher Unit, Def. LED LED6000	\$	25.95
License PlateLED6591	\$	29.95

NAS Style LED Waterproof Lamps for Defender & Series



LED lamps are brighter and offer a stylish alternative to traditional halogen lighting.

 Low energy consumption Waterproof 			
Stop/Tail Lamp, Rear	PLN28 9	\$	49.95
Amber Directional Lamp, Front or Rear	PLN292	\$	48.95
Clear Parking Lamp	LED6084	\$	48.95
Rear Fog Guard Lamp	PLN290	\$	49.95
Reverse Lamp, Rear	PLN2 91	\$	49.95
Plinth, fits all	PLC861	\$	6.99
Complete LED Lamp Kit includes 5 plinths, 1 ret	verse LED,		
2 directional LED, 2 stop/tail LED lamps	PLK28 9	\$	249.00
Connector Kit for LED Lamp Kit PLK289	PLK289CK	\$	49.95
WIPAC Smart Load Device for NAS LED 12V	SLD12V	\$	23.99
Adaptor Kit for Series II-III, Allows NAS Lamps	; to		
plug directly into Series harness	PLK861Ał	(\$	98.00
NEW - LED CLEAR LAMP KIT DEFENDER			
Without Rear Fog Guard	PLK290	\$	469.00
With Rear Fog Guard	PLK291	\$	489.00
-			





Discovery I Lights, Lamps

Headlamp, Corner Lamp and Side Marker Lamp Upgrade Kits Get the look, style and improved visibility for less money than replacing your original Discovery I lighting. Headlamp kit includes: 2 Genuine Land Rover headlamp assemblies with H4 halogen bulbs. Fits all Discovery I, 1994-'99, Genuine. Shown with optional clear front corner side lens kit.

Headlamp Upgrade Kit	RNK9923	\$ 299.00
Clear Corner Lamp Kit	RNK9921	\$ 69.29
Clear Side Marker Kit	RNK9922	\$ 69.88

Headlamps

neaulailips	
1994-'99, RH, Genuine RNE817	\$ 239.95
1994-'99, LH, Genuine RNE816	\$ 239.95
1994-'99, Headlamp Upgrade Kit RNK9923	\$ 299.00
Front Corner Lamp	
1994-'99, RH, Genuine, Amber RNE818	\$ 105.95
1994-'99, RH, ProLine, ClearPLE818C	\$ 39.90
1994-'99, LH, Genuine, Amber RNE789	\$ 105.95
1994-'99, RH, ProLine, Clear PLE789C	\$ 39.90
1994-'99, Clear Corner Lamp Kit RNK9921	
1994-'99, Clear Side Marker Kit RNK9922	\$ 69.88
Tailights	
1994-'95, RH, up to VIN SA162389/	
SA501704 (up to late < 1995)	\$ 89.95
1994-'95, LH, up to VIN SA162389/	
SA501704 (up to late < 1995)RNE756	\$ 89.95
1995-'99, RH, from VIN SA162390/	
SA501705 (late 1995 > on)RNE779	\$ 149.95
1995-'99, LH, from VIN SA162390/	
SA501705 (late 1995 > on)RNE785	\$ 149.95
Rear Bumper	
1994-'99, RH, Genuine RNE758	\$ 69.95
1994-'99, LH, Genuine RNE784	\$ 69.95
1994-'99, LH, ProLine PLE784	\$ 29.95





PLF593

	RNA663		RNA664
Discovery II Lights, Lamps Headlights 1999-'02RH, GenuineRNE992 \$ 198.95 1999-'02LH, Genuine		Front up to 2003, Front 2003 on, Generation Steel, Genuine 2003 on for brus	RNA663 259.95 Genuine RNA663 219.95 enuine RNI709 219.95 uine RNI303 109.95 il & bumper, RNI309 229.95 RNI309 267.98 h bar, Genuine RNI710 189.95 mper, Genuine RNI713 109.95
2003-'04EH, GenuineRNI220 \$ 429.95 2003-'04EH, GenuineRNI221 \$ 429.95 2003-'04EH, GenuineRNI221 \$ 429.95 Fog Lamps \$ 179.95 1999-'02EH, GenuineRNE997 \$ 179.95 2003-'04EH, GenuineRNE998 \$ 179.95 2003-'04EH, GenuineRNE988 \$ 139.95 2003-'04EH, Genuine		2003 on rear upp	RNF604 Rear Plate Lamp Assembly
1999-'02 RH, Genuine RNH094 194.95 1999-'02 RH, Genuine 194.95 2003-'04 RH, Genuine 138.03	Canver ROVER Genuine Parts	0	Discovery II RNF604 \$ 22.95

RNK9922

Front Corner Side Lamps

RNI201

Fits Discovery II 1999-'02. Front indicator lamp. Lens comes with amber bulb.					
Front Indicator Lamp, Amber, RH, ProLine	PLF593	\$	34.29		
Front Indicator Lamp, Clear, RH, ProLine	PLF593C	\$	33.50		
Front Indicator Lamp, Amber, LH, ProLine	PLF594	\$	34.29		
Front Indicator Lamp, Clear, LH, ProLine	PLF594C	\$	33.50		

PLF593C

2003-'04LH, Genuine RNN857 \$ 131.28

1999-'02......RH, Genuine......RNF600 \$ 109.95

1999-'02......LH, Genuine.......RNF601 \$ 109.95

2003-'04RH, Genuine RNH683 \$ 139.95

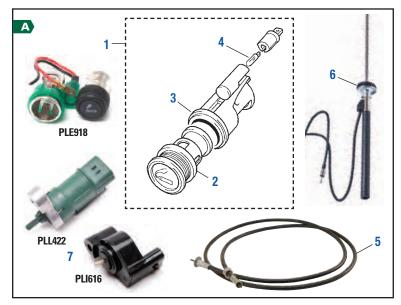
2003-'04RH, ProLinePLH683 \$ 45.00

2003-'04LH, GenuineRNH684 \$ 139.95

2003-'04LH, ProLinePLH684 \$ 45.00

Rear Bumper

Mirrors, Cigar Lighters, Speedometer Cables, Aerials



A Cigar Lighters, Speedo Cables, Aerials

1.	Cigar Lighter Assembly, Defender, RRC, Discovery I, II, Genuine RNF450	\$ 44.95	
	Cigar Lighter Assembly, Defender, RRC, Discovery I, ProLinePLE918	\$ 12.95	
	Cigar Lighter Assembly, Range Rover P38A 4.0/4.6RNF641	\$ 35.95	
	Cigar Lighter Assembly, Discovery II, FreelanderRNS879	\$ 29.70	
	Cigar Lighter Assembly, Defender 2007 onRNS881	\$ 29.95	
	Cigar Lighter, LR2, LR3RNS882	\$ 34.28	



2.	Cigar Lighter Pop Out Unit, DefenderRNS880	\$ 39.17
3.	Cigar Lighter Light Ring, LR2, LR3, L320RNS883	\$ 12.87
4.	Bulb, 1.2 WattRNE673	\$ 3.26
5.	Speedometer Cable, Series II, IIA, GenuineRNE614	\$ 119.95
	Series II, IIA, ProLinePLE614	\$ 17.95
	Series III, GenuineRNT008	\$ 119.95
	Series III, ProLinePLT008	\$ 19.95
	Series III, RHD, GenuineRNS870	\$ 133.23
	Defender, Upper 2-piece Style, for RHD	
	or LHD, up to #AA266613, GenuineRNS871	\$ 94.95
	Defender, Lower LHD up to #267696RNS873	\$ 55.63
	Defender, Lower RHD up to #AA266613RNS872	\$ 94.95
	Defender V8, RHD, non-NAS, GenuinePLS874	\$ 39.95
	Defender 4cyl, RHD, ProLinePLL572	\$ 21.95
	Defender, 1-Peice, LHD, Non-NAS up to 1977, GenuineRNL570	\$ 149.95
	Defender, 1-Peice, LHD, Non-NAS up to 1977, ProLinePLL570	\$ 22.95
	Cable Speedo-Transducer, Defender NAS 90 '94-95, NAS 110PLE521	\$ 159.00
	Speedometer Cable, RRC, Upper EFIRNE914	\$ 119.95
	Speedometer Cable, RRC, Lower non-EFIRNS875	\$ 79.96
	Trip Reset Cable, Series III, GenuineRNT018	\$ 22.19
6.	Aerial Wing Mount Metal Type, Defender, GenuineRNS876	\$ 69.95
	Aerial Assembly, Metal Type, Defender, GenuineRNS877	\$ 59.95
	Rod Antenna, Discovery I, GenuineRNS878	\$ 54.95
7.	Transducer Vehicle Speed Sensor, 3.9 LitreRNC860	\$ 159.95
	Speed Transducer Automatic Discovery II, P38A & L322RNI405	\$ 101.13
	Speed Transducer Defender V8, 300 TDI & TD5, GenuineRNL422	\$ 89.95
	Speed Transducer Defender V8, 300 TDI, ProLinePLL422	\$ 59.95
	Speed Transducer Defender 4.0L V8 & 2.8L 6 CYL, GenuineRNI616	\$ 198.78
	Speed Transducer Defender 4.0L V8 & 2.8L, ProLinePLI616	\$ 109.95



NE314 \$	36.00 ea
NE313 \$	53.23
NE315 \$	84.95 ea
LE315 \$	22.95 ea
NF400 \$	39.95 ea
NC825 \$	59.95
	NE314 \$ NE313 \$ NE315 \$ LE315 \$ NF400 \$ NC825 \$

Mirror Kits Includes

standard 5"x8

mirror and arm,

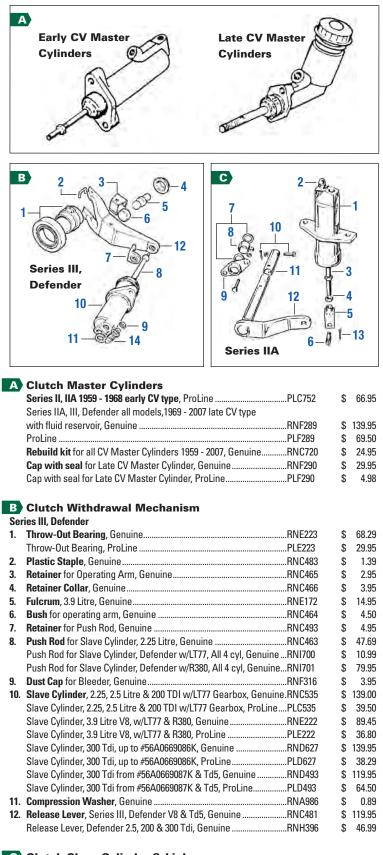
top door hinge, sealing washer, and all hinge bolts.

5" x 8" Mirror Kit, LH RNK841L \$ 99.85 5" x 8" Mirror Kit, RH RNK841R \$ 99.85 10" x 6" Mirror Kit, LH .. RNK851L \$ 99.85 10" x 6" Mirror Kit, RH...RNK851R \$ 99.85



Genuine Door Hinge Kits D90, Series II-III 88".......RNK8060 \$ 289.00 D110, Series II-III 109" ... RNK8061 \$ 549.00 ea

Clutch, Master Cylinder



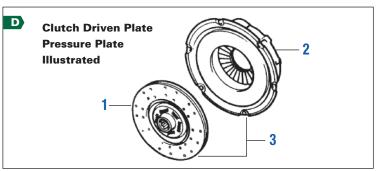
C Clutch Slave Cylinder & Linkage

Series II & IIA (Located at Bell Housing area)		
1. Slave Cylinder, ProLine	PLB599	\$ 48.50

2.	Bleed Screw, GenuineRNC380	\$ 3.95
	Bleed Screw, ProLinePLC380	\$ 1.56
3.	Push Rod, GenuineRNC293	\$ 29.95
4.	Lock Nut, GenuineRNS034	\$ 1.99
5.	Clevis for Push Rod, GenuineRNB638	\$ 4.60
6.	Threaded Clevis Pin, GenuineRNA932	\$ 29.95
7.	Felt Ring for Spherical Bushing, GenuineRNA946	\$ POA
8.	Spherical Bush, GenuineRNC733	\$ 39.95
9.	Housing for Spherical Bush, GenuineRNB380	\$ 9.95
10.	Pin for Cross Shaft (two required), GenuineRNC290	\$ 3.96
11.	Connecting Tube, Genuine	\$ 101.87
12.	Operating Lever, 2.25 Litre, GenuineRNC294	\$ 38.75
13.	Split pin for clevis, GenuineRNB315	\$ POA

Rubber Boot for Cross Shaft

Seals, Cross Shaft to Bell Housing, Genuine (not shown)......RNC371 \$ 18.95

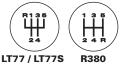


D Clutch Driven Plate - NEW

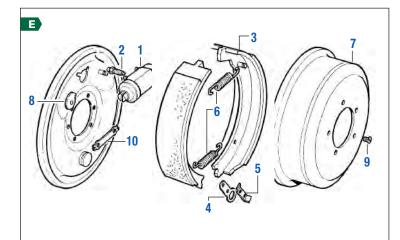
Series II, IIA thru 1966, 9", ProLine	PLC546	\$	89.94
Series IIA, III 9.5", Genuine	RNE170	\$	129.95
Series IIA, III 9.5", ProLine	PLE170	\$	79.88
Defender V8, 10", Genuine	RNE220	\$	289.95
Defender V8, 10", ProLine	PLE220	\$	84.20
Defender 2.5, 200 & 300 Tdi, 10", Genuine	RNI702	\$	229.95
Defender TD5, 10", Genuine	RNI703	\$	219.95
utch Pressure Plate - NEW			
Series II, IIA thru 1966, 9", ProLine	PLC547	\$	139.00
Series II, IIA, 9.5", ProLine	PLC467	\$	139.80
Series III, 2.25, 2.6 Litre, 9.5", Genuine	RNC486	\$	139.00
Series III, 2.25, 2.6 Litre, 9.5", ProLine	PLC486	\$	82.95
Series III, Defender V8, 10", Genuine	RNC485	\$	389.95
Defender 2.5, 200 & 300 Tdi, 10", Genuine	RNH534	\$	169.95
Defender TD5, 10", Genuine	RNI704	\$	275.01
mplete Clutch Kit			
udes driven plate, pressure plate and throwout bearing.			
	PLB372	\$	189.95
Defender V8, Genuine	RNI705	\$	319.95
		\$	259.00
		\$	319.95
ies III & Defender all models, Genuine	RNE223	\$	68.29
ies III & Defender all models. ProLine	PLE223	\$	29.95
ainless Steel Clutch Lines			
	BNA606	\$	27.50
			39.50
		\$	44.50
	Series IIA, III 9.5", Genuine	Series II, IIA thru 1966, 9", ProLine PLC547 Series II, IIA, 9.5", ProLine PLC467 Series III, 2.25, 2.6 Litre, 9.5", Genuine RNC486 Series III, 2.25, 2.6 Litre, 9.5", ProLine PLC487 Series III, 2.25, 2.6 Litre, 9.5", ProLine PLC486 Series III, 2.25, 2.6 Litre, 9.5", ProLine PLC486 Series III, Defender V8, 10", Genuine RNC485 Defender 2.5, 200 & 300 Tdi, 10", Genuine RNH534 Defender TD5, 10", Genuine RNI704 mplete Clutch Kit RNI704 Udes driven plate, pressure plate and throwout bearing. Series III, ProLine Series III, ProLine PLB372 Defender V8, Genuine RNI705 Defender V8, ProLine PLH608 Defender 2.5 NA, 200 & 300 Tdi, Genuine RNI705 row-Out Bearing Assembly RNE223 ies III & Defender all models, Genuine RNE223 ies III & Defender all models, ProLine PLE223	Series IIA, III 9.5", Genuine



gearbox do I have? LT77, LT77S - Reverse is forward to the left. R380 - Reverse is rearward to the right.

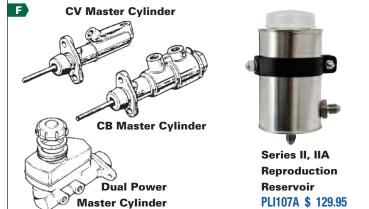


Drum Brakes, Master & Wheel Cylinders



Wheel Cylinders, Shoes, Drums

E	E Wheel Cylinders, Shoes, Drums						
		Genuine		ProLine			
1.	88", Series II, IIA, III Front Right		\$ 93.50	PLB535		36.85	
	88", Series II, IIA, III Front Left		\$ 119.95	PLB536	\$	36.85	
	88", Series II, IIA, III Rear Right		\$ 129.95	PLB537		39.50	
	88", Series II, IIA, III Rear Left		\$ 129.95	PLB538		39.50	
	109", 2.25 Litre Front Right		\$ POA	PLB542		36.90	
	109", 2.25 Litre Front Left		\$ POA	PLB541		36.90	
	109", 2.25 Litre Rear Right		\$ 93.50	PLB535		36.85	
	109", 2.25 Litre Rear Left		\$ 119.95	PLB536		36.85	
	109", 2.6, 3.5 Litre Front Right		\$ POA	PLC600		38.90	
	109", 2.6, 3.5 Litre Front Left		\$ 257.75	PLC599		38.90	
	109", 2.6, 3.5 Litre Rear Right		\$ 93.50	PLB535		36.85	
	109", 2.6, 3.5 Litre Rear Left		\$ 119.95	PLB536		36.85	
	Defender 90 thru Oct '93 Rear Right		\$ 249.95	PLF349		82.43	
	Defender 90 thru Oct '93 Rear Left		\$ 249.95	PLF348		82.43	
	Defender 110 thru Oct '93 Rear Right		\$ 118.90	PLE635		29.95	
	Defender 110 thru Oct '93 Rear Left	RNE636	\$ 118.90	PLE636	\$	29.95	
2.	Bleed Screws for Wheel Cylinders, Gen	uine		RNC380	\$	3.95	
	Bleed Screws for Wheel Cylinders, ProL				\$		
	Dust Cap for bleed screws, Genuine				\$	3.95	
Bo	onded Brake Shoes sold in axl	e sets					
En	ough for 2 wheels						
3.	88", 90" bonded shoe axle set, front or re	ar, Mintex		PLF320M	\$	49.95	
	109" 2.25 Litre bonded shoe axle set, fror				\$	59.20	
	2.6, 3.5 Litre bonded shoe axle set, front	only, ProLin	e	PLF344	\$	69.25	
	109", 110" bonded shoe axle set, rear on	ly, all model	s, Mintex	PLF321M	\$	58.90	
	Series IIA, III 2.5 Litre brake shoes for ha	ndbrake, Pr	oLine	PLF342	\$	19.95	
4.	88", 90" retainer for brake shoes, Genuin	e		RND064	\$	17.95	
5.	88", 90" locker for retainer, Genuine			RND065	\$	2.95	
Sł	noe Return Springs						
6.	88" front & rear, all models thru June '80,	, Top, Genui	ne	RNC165	\$		
	Top, ProLine				\$		
	Bottom, Genuine				\$		
	109", 110" all models with drum brakes, F				\$		
	Rear top, Genuine				\$		
	Rear top, ProLine				\$		
	Rear bottom, Genuine				\$		
	90" all models with rear drum brakes, To				\$		
	Top, ProLine				\$		
	Bottom, Genuine			RNA952	\$	5.95	
	ake Drums				,		
7.	88" Series II, IIA, 10", ProLine				\$		
	88" Series III, 90" rear, 10", ProLine				\$		
~	109" Series IIA, III 2.25 Litre 1971 on, 110"				\$		
8. 9.	Adjuster Kit does 4 adjusters (109" requi Drum Screw Fits all Series, ProLine				\$ \$		
э.	Dium Sciew Fits an Series, FIOLITE			r LA310	¢	0.00	



F Brake Master Cylinders

Series II, IIA 88" CB,1959 - 1967, ProLinePLC228	\$ 64.50
Series IIA 88" CV, 1967 - 1968, ProLinePLC752	\$ 66.95
Series II, IIA 109", 1959 - 1967, CB, ProLinePLC429	\$ 69.48
Series IIA 109", 1968 - 1969, CV, ProLinePLC753	\$ 105.00
Series Single System Power, except V8PLH407	\$ 69.95
Series IIA, III 88" Dual Power, GenuineRNC454	\$ 666.99
Series IIA, III 88" Dual Power, ProLinePLC454	\$ 138.00
Series IIA, III, 109" Dual Power, GenuineRNC762	\$ 780.62
Series IIA, III, 109" Dual Power, ProLinePLC762	\$ 129.00
Series II, IIA Reservoir, ReproductionPLI107A	\$ 129.95
CB Master Cylinder Rebuild Kit, Series 88PLF292	\$ 8.95
CB Master Cylinder Rebuild Kit, Series 109PLC625	\$ 9.95
CV Master Cylinder Rebuild Kit, Series 109	\$ 37.50

G Brake Master Cylinder Servo

er Servo

Assembly

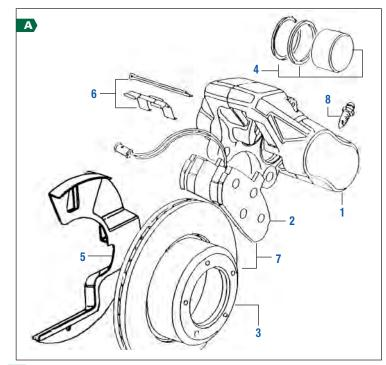
G	Servo Assembly for Brakes	
1.	Defender all Models up to 1991, ProLine	\$ 199.00
	Defender all Models w/out ABS 1991 on, ProLinePLH911	\$ 139.00
	Defender all Models with ABS 1999 on, GenuineRNI170	\$ 459.95
	Series IIA-III, 2.25 Petrol, GenuineRNF314	\$ 549.95
	Series IIA-III, 2.25 Petrol, ProLinePLF314	\$ 158.20
2.	Series IIA-III, Vacuum Hose, GenuineRNI718	\$ 8.95



H Brake Master Cylinders

¢,	
\$	269.95
\$	69.95
\$	329.00
\$	179.00
\$	269.00
\$	339.00
\$	259.95
\$	POA
\$	89.95
\$	89.95
\$	29.95
	- \$ \$ \$ \$ \$ \$ \$ \$ \$ \$ \$ \$

Disc Brakes



Α	NEW ProLine Brake Calipers (no Core Char	ge)		
1.	Defender 90/110 1993-1997			
	Defender 90, Front Caliper, RH, ProLine			139.00
	Defender 90, Front Caliper, LH, ProLine			139.00
	Defender 90, Rear Caliper, RH, ProLine		-	99.80
	Defender 90, Rear Caliper, LH, ProLine			99.80
	Defender 110, Front Caliper, RH, Solid Retainer Pin, ProLine			127.60
	Defender 110, Front Caliper, LH, Solid Retainer Pin, ProLine	PLF201	\$	127.60
	Defender 110, Front Caliper, RH, Split Retainer Pin, ProLine			129.00
	Defender 110, Front Caliper, LH, Split Retainer Pin, ProLine			129.00
	Defender 110, Rear Caliper, RH up to 1A6144, Genuine			249.95
	Defender 110, Rear Caliper, RH, ProLine			88.49
	Defender 110, Rear Caliper, LH, Genuine	RNH347	\$	262.40
	Defender 110, Rear Caliper, LH, ProLine	PLH347A	\$	88.49
	Discovery I 1995-1999			
	Front Caliper, RH, ProLine	PLB192A	\$	129.50
	Front Caliper, LH, ProLine	PLB191A	\$	149.00
	Rear Caliper, NEW, RH, ProLine		\$	99.80
	Rear Caliper, NEW, LH, ProLine	PLB197A	\$	99.80
	Discovery II 1999-2004 & Range Rover P38A 1995-2002			
	Front Caliper, NEW, RH, ProLine	PLD016A	\$	79.99
	Front Caliper, NEW, LH, ProLine	PLD017A	\$	79.99
	Rear Caliper, NEW, RH, ProLine	PLD004	\$	89.95
	Rear Caliper, NEW, LH, ProLine	PLD005	\$	89.95
	Range Rover Classic 1987-1995			
	Front Caliper, NEW, 1987-1989 RH, ProLine	PLB014A	\$	129.00
	Front Caliper, NEW, 1987-1989 LH, ProLine	PLB015A	\$	129.00
	Front Caliper, NEW, 1993-1995 RH, From Vin #PA637568	PLD259	\$	299.95
	Front Caliper, NEW, 1993-1995 LH, From Vin #PA637568	PLD258	\$	299.95
	Front Caliper, NEW, ABS & Hunter, '90-1993, RH, ProLine	PLB011A	\$	149.00
	Front Caliper, NEW, ABS & Hunter, '90-1993, LH, ProLine	PLB017A	\$	149.00
	Rear Caliper, NEW, 1987-1992 RH 10mm, ProLine	PLB018A	\$	109.50
	Rear Caliper, NEW, 1987-1992 LH 10mm, ProLine	PLB010A	\$	109.50
	Rear Caliper, NEW, 1993-1995 RH 12mm, ProLine	PLB198A	\$	99.80
	Rear Caliper, NEW, 1993-1995 LH 12mm, ProLine	PLB197A	\$	99.80
Ge	enuine & ProLine Brake Pads			
2.	Defender 90 1994-2010			
	Front, Brake Pad set, Genuine	RNF302	\$	134.95
	Front, Brake Pad set, ProLine	PLF323	\$	36.50
	Rear, Brake Pad set, Genuine	RNF303	\$	96.85
	Rear, Brake Pad set, ProLine	PLB195	\$	24.95

Defender 110

	Defender 110			
	Front, Brake Pad set, 1983-1993, Genuine	.RNF323	\$	98.44
	Front, Brake Pad set, 1983-1993, ProLine	.PLF323	\$	36.50
	Front, Brake Pad set, Pre '86, Split Pin Type, ProLine	.PLI512	\$	34.95
	Front, Brake Pad set, 1994-on, Genuine	RNF302	\$	134.95
	Rear, Brake Pad set, 1994-2001, Genuine	RNH601	\$	94.50
	Rear, Brake Pad set, 1994-2001, ProLine		\$	39.95
	Rear, Brake Pad set, 2002-on, Genuine		\$	89.60
	Rear, Brake Pad set, 2007-2010, Defender 110, ProLine		\$	39.95
	Discovery I 1994-1999	I EITOZ	Ψ	00.00
	Front, Brake Pad, set, Genuine (w/o sensor)	BNB208	\$	97.95
			э \$	
	Front, Brake Pad, set, ProLine			36.50
	Rear, Brake Pad set, Genuine		\$	96.85
	Rear, Brake Pad set, Genuine (w/o sensor)			102.04
	Rear, Brake Pad set, ProLine (w/o sensor)	PLB195	\$	24.95
	Discovery II 1999-2004			
	Front, Brake Pad set, Genuine	RND036	\$	84.95
	Front, Brake Pad set, ProLine		\$	42.95
	Rear, Brake Pad set, Genuine	RND020	\$	129.95
	Rear, Brake Pad set, ProLine	.PLD242	\$	39.50
	Range Rover Classic 1987-1995			
	Front, Brake Pad set, '87-1989, Genuine	RNB001	\$	83.50
	Front, Brake Pad set, '87-1989, non ABS, ProLine		\$	35.95
	Front, Brake Pad set, '90-1995, Genuine			62.50
	Front, Brake Pad set, '90-1995, ProLine		\$	
	Rear, Brake Pad set, '87-1995, Genuine			119.95
	Rear, Brake Pad set, '87-1995, ProLine	PLD004	\$	49.99
	Range Rover P38A 1995-2002			
	Front, Brake Pad set, ProLine		\$	42.95
	Rear, Brake Pad, set ProLine	.PLD242	\$	39.50
	Range Rover L322, 2003 on			
	Front, Brake Pad set up to 4A159171, Genuine		\$	129.95
	Front, Brake Pad set up to 4A15917, ProLine	PLH715	\$	61.95
	Front, Brake Pad set, 4.2 ltr Supercharged	RNI369	\$	179.95
	Front, Brake Pad set, L322 & RR Sport, ProLine	.PLI369	\$	69.95
	Rear, Brake Pad set up to 6A000001, Genuine	.RNH594	\$	169.95
	Rear, Brake Pad set 2006 on, Genuine		\$	119.95
	LR3, 2004 on		Ŧ	
	Brake Pad set, front, Genuine	RNH721	\$	99.51
	Brake Pad set, front, ProLine		\$	69.95
	Brake Pad set, rear, Genuine			135.95
			\$	
_	Brake Pad set, rear, ProLine	FLH900	Ð	54.50
	enuine & ProLine Brake Rotors			
			·	
3.	Defender 90, 110, 130		•	
3.	Defender 90, 110, 130 Front solid rotor, each, Genuine	.RNB006	\$	89.95
3.			\$ \$	89.95 39.50
3.	Front solid rotor, each, Genuine	PLB006A	\$	
3.	Front solid rotor, each, Genuine Front solid rotor, each, ProLine	.PLB006A .RNB022	÷	39.50
3.	Front solid rotor, each, Genuine Front solid rotor, each, ProLine Front vented rotor, each, Genuine Front vented rotor, each, ProLine	.PLB006A .RNB022 .PLB022A	\$ \$ \$	39.50 99.50 39.50
3.	Front solid rotor, each, Genuine Front solid rotor, each, ProLine Front vented rotor, each, Genuine Front vented rotor, each, ProLine Rear rotor, each, 110, 130, 1994-1998, Genuine	PLB006A RNB022 PLB022A RNN954	\$ \$ \$ \$	39.50 99.50 39.50 86.40
3.	Front solid rotor, each, Genuine Front solid rotor, each, ProLine Front vented rotor, each, Genuine Front vented rotor, each, ProLine Rear rotor, each, 110, 130, 1994-1998, Genuine Rear rotor, each, 110, 130, 1998-2013, Genuine	PLB006A RNB022 PLB022A RNN954 RNI154	\$ \$ \$ \$ \$ \$	39.50 99.50 39.50 86.40 98.95
3.	Front solid rotor, each, Genuine Front solid rotor, each, ProLine Front vented rotor, each, Genuine Front vented rotor, each, ProLine Rear rotor, each, 110, 130, 1994-1998, Genuine Rear rotor, each, 110, 130, 1998-2013, Genuine Rear rotor, each, 110, 130, 1998-2013, ProLine	PLB006A RNB022 PLB022A RNN954 RNI154 PLI154	\$ \$ \$ \$ \$ \$ \$ \$ \$ \$ \$ \$ \$	39.50 99.50 39.50 86.40 98.95 39.95
3.	Front solid rotor, each, Genuine Front solid rotor, each, ProLine Front vented rotor, each, Genuine Front vented rotor, each, ProLine Rear rotor, each, 110, 130, 1994-1998, Genuine Rear rotor, each, 110, 130, 1998-2013, Genuine Rear rotor, each, 110, 130, 1998-2013, Genuine Rear rotor, each, 90 only 1994-2013, Genuine	PLB006A RNB022 PLB022A RNN954 RNI154 PLI154 RNI721	\$ \$ \$ \$ \$ \$ \$ \$	39.50 99.50 39.50 86.40 98.95 39.95 115.16
3.	Front solid rotor, each, Genuine Front solid rotor, each, ProLine Front vented rotor, each, Genuine Front vented rotor, each, ProLine Rear rotor, each, 110, 130, 1994-1998, Genuine Rear rotor, each, 110, 130, 1998-2013, Genuine Rear rotor, each, 110, 130, 1998-2013, Genuine Rear rotor, each, 90 only 1994-2013, Genuine Rear rotor, each, 90 only 1994-2013, ProLine	PLB006A RNB022 PLB022A RNN954 RNI154 PLI154 RNI721	\$ \$ \$ \$ \$ \$ \$ \$ \$ \$ \$ \$ \$	39.50 99.50 39.50 86.40 98.95 39.95
3.	Front solid rotor, each, Genuine Front solid rotor, each, ProLine Front vented rotor, each, Genuine Front vented rotor, each, ProLine Rear rotor, each, 110, 130, 1994-1998, Genuine Rear rotor, each, 110, 130, 1998-2013, Genuine Rear rotor, each, 110, 130, 1998-2013, ProLine Rear rotor, each, 90 only 1994-2013, Genuine Rear rotor, each, 90 only 1994-2013, ProLine Discovery I 1995-1999	PLB006A RNB022 PLB022A RNN954 RNI154 PL1154 RNI721 PLB012A	\$ \$ \$ \$ \$ \$ \$ \$ \$ \$ \$ \$ \$ \$ \$ \$ \$ \$ \$	39.50 99.50 39.50 86.40 98.95 39.95 115.16 39.00
3.	Front solid rotor, each, Genuine Front solid rotor, each, ProLine Front vented rotor, each, ProLine Front vented rotor, each, ProLine Rear rotor, each, 110, 130, 1994-1998, Genuine Rear rotor, each, 110, 130, 1998-2013, Genuine Rear rotor, each, 110, 130, 1998-2013, ProLine Rear rotor, each, 90 only 1994-2013, Genuine Rear rotor, each, 90 only 1994-2013, ProLine Discovery I 1995-1999 Front, rotor, each, Genuine	PLB006A RNB022 PLB022A RNN954 RNI154 PLI154 RNI721 PLB012A RNB006	\$ \$ \$ \$ \$ \$ \$ \$ \$ \$ \$ \$ \$ \$ \$ \$ \$ \$ \$	39.50 99.50 39.50 86.40 98.95 39.95 115.16 39.00 89.95
3.	Front solid rotor, each, Genuine Front solid rotor, each, ProLine Front vented rotor, each, ProLine Front vented rotor, each, ProLine Rear rotor, each, 110, 130, 1994-1998, Genuine Rear rotor, each, 110, 130, 1998-2013, Genuine Rear rotor, each, 110, 130, 1998-2013, ProLine Rear rotor, each, 90 only 1994-2013, Genuine Rear rotor, each, 90 only 1994-2013, ProLine Discovery I 1995-1999 Front, rotor, each, Genuine Front, rotor, each, ProLine	PLB006A RNB022 PLB022A RNN954 RNI154 PLI154 RNI721 PLB012A RNB006 PLB006A	\$ \$ \$ \$ \$ \$ \$ \$ \$ \$ \$ \$ \$ \$ \$ \$ \$	39.50 99.50 39.50 86.40 98.95 39.95 115.16 39.00 89.95 39.50
3.	Front solid rotor, each, Genuine Front solid rotor, each, ProLine Front vented rotor, each, ProLine Front vented rotor, each, ProLine Rear rotor, each, 110, 130, 1994-1998, Genuine Rear rotor, each, 110, 130, 1998-2013, Genuine Rear rotor, each, 110, 130, 1998-2013, ProLine Rear rotor, each, 90 only 1994-2013, Genuine Rear rotor, each, 90 only 1994-2013, ProLine Discovery I 1995-1999 Front, rotor, each, Genuine Front, rotor, each, Genuine Rear, rotor, each, Genuine	PLB006A RNB022 PLB022A RNN954 RNI154 PLI154 RNI721 PLB012A RNB006 PLB006A RNI721	\$ \$ \$ \$ \$ \$ \$ \$ \$ \$ \$ \$ \$ \$ \$ \$	39.50 99.50 39.50 86.40 98.95 39.95 115.16 39.00 89.95 39.50 115.16
3.	Front solid rotor, each, Genuine Front solid rotor, each, ProLine Front vented rotor, each, ProLine Front vented rotor, each, ProLine Rear rotor, each, 110, 130, 1994-1998, Genuine Rear rotor, each, 110, 130, 1998-2013, Genuine Rear rotor, each, 110, 130, 1998-2013, ProLine Rear rotor, each, 90 only 1994-2013, Genuine Rear rotor, each, 90 only 1994-2013, ProLine Discovery I 1995-1999 Front, rotor, each, Genuine Front, rotor, each, ProLine	PLB006A RNB022 PLB022A RNN954 RNI154 PLI154 RNI721 PLB012A RNB006 PLB006A RNI721	\$ \$ \$ \$ \$ \$ \$ \$ \$ \$ \$ \$ \$ \$ \$ \$ \$	39.50 99.50 39.50 86.40 98.95 39.95 115.16 39.00 89.95 39.50
3.	Front solid rotor, each, Genuine	PLB006A RNB022 PLB022A RNN954 RNI154 PL1154 RNI721 PLB012A RNB006 PLB006A RNI721 PLB012A	\$ \$ \$ \$ \$ \$ \$ \$ \$ \$ \$ \$ \$ \$ \$ \$	39.50 99.50 39.50 86.40 98.95 39.95 115.16 39.00 89.95 39.50 115.16
3.	Front solid rotor, each, Genuine Front solid rotor, each, ProLine Front vented rotor, each, ProLine Front vented rotor, each, ProLine Rear rotor, each, 110, 130, 1994-1998, Genuine Rear rotor, each, 110, 130, 1998-2013, Genuine Rear rotor, each, 110, 130, 1998-2013, ProLine Rear rotor, each, 90 only 1994-2013, Genuine Rear rotor, each, 90 only 1994-2013, ProLine Discovery I 1995-1999 Front, rotor, each, Genuine Front, rotor, each, Genuine Rear, rotor, each, Genuine Rear, rotor, each, ProLine Rear, rotor, each, ProLine	PLB006A RNB022 PLB022A RNN954 RNI154 PL1154 RNI721 PLB012A RNB006 PLB006A RNI721 PLB012A	\$ \$ \$ \$ \$ \$ \$ \$ \$ \$ \$ \$ \$ \$ \$ \$	39.50 99.50 39.50 86.40 98.95 39.95 115.16 39.00 89.95 39.50 115.16
3.	Front solid rotor, each, Genuine	PLB006A RNB022 PLB022A RNN954 RNI154 PL1154 RNI721 PLB012A RNB006 PLB006A RNI721 PLB012A RND013	\$ \$ \$ \$ \$ \$ \$ \$ \$ \$ \$ \$ \$ \$ \$ \$ \$ \$ \$	39.50 99.50 39.50 86.40 98.95 39.95 115.16 39.00 89.95 39.50 115.16 39.00
3.	Front solid rotor, each, Genuine Front solid rotor, each, ProLine Front vented rotor, each, ProLine Front vented rotor, each, ProLine Rear rotor, each, 110, 130, 1994-1998, Genuine Rear rotor, each, 110, 130, 1998-2013, Genuine Rear rotor, each, 110, 130, 1998-2013, ProLine Rear rotor, each, 90 only 1994-2013, Genuine Rear rotor, each, 90 only 1994-2013, ProLine Discovery I 1995-1999 Front, rotor, each, Genuine Front, rotor, each, Genuine Rear, rotor, each, Genuine Piscovery II 1999-2004 Front, rotor, each, Genuine	PLB006A RNB022 PLB022A RNN954 RNI154 PL1154 RNI721 PLB012A RNB006 PLB006A RNI721 PLB012A RND013 PLD013A	\$\$\$\$\$\$\$\$\$ \$\$\$\$ \$\$\$ \$\$ \$\$ \$ \$ \$ \$ \$ \$ \$	39.50 99.50 39.50 86.40 98.95 39.95 115.16 39.00 89.95 39.50 115.16 39.00 99.50
3.	Front solid rotor, each, Genuine	PLB006A RNB022 PLB022A RNN954 RNI154 PL1154 RNI721 PLB012A RNB006 PLB006A RNI721 PLB012A RND013 PLD013A PLD013SD	\$\$\$\$\$\$\$\$\$ \$\$\$\$ \$\$\$ \$\$ \$\$ \$ \$ \$ \$ \$ \$ \$	39.50 99.50 39.50 86.40 98.95 39.95 115.16 39.00 89.95 39.50 115.16 39.00 99.50 45.00
3.	Front solid rotor, each, Genuine	PLB006A RNB022 PLB022A RNN954 RNI154 PL1154 RNI721 PLB012A RNB006 PLB006A RNI721 PLB012A RND013 PLD013A PLD013SD RND024	\$\$\$\$\$\$\$\$\$ \$\$\$\$ \$\$\$ \$\$ \$ \$ \$ \$ \$ \$ \$ \$	39.50 99.50 39.50 86.40 98.95 39.95 115.16 39.00 89.95 39.50 115.16 39.00 99.50 45.00 139.00 98.50
3.	Front solid rotor, each, Genuine	PLB006A RNB022 PLB022A RNN954 RNI154 PL1154 RNI721 PLB012A RNB006 PLB006A RNI721 PLB012A RND013 PLD013A PLD013SD RND024 PLD024A	\$\$\$\$\$\$\$\$\$ \$\$\$\$ \$\$\$ \$ \$ \$ \$ \$ \$ \$ \$ \$ \$	39.50 99.50 39.50 86.40 98.95 39.95 115.16 39.00 89.95 39.50 115.16 39.00 99.50 45.00 139.00 98.50 39.95
3.	Front solid rotor, each, Genuine	PLB006A RNB022 PLB022A RNN954 RNI154 PL1154 RNI721 PLB012A RNB006 PLB006A RNI721 PLB012A RND013 PLD013A PLD013SD RND024 PLD024A	\$\$\$\$\$\$\$\$\$ \$\$\$\$ \$\$\$ \$ \$ \$ \$ \$ \$ \$ \$ \$ \$	39.50 99.50 39.50 86.40 98.95 39.95 115.16 39.00 89.95 39.50 115.16 39.00 99.50 45.00 139.00 98.50
3.	Front solid rotor, each, Genuine	PLB006A RNB022 PLB022A RNN954 RNI154 PL1154 RNI721 PLB012A RNB006 PLB006A RNI721 PLB012A RND013 PLD013A PLD013A PLD013SD RND024 PLD024A PLD024SD	\$\$\$\$\$\$\$\$\$\$\$\$\$\$\$\$\$\$	39.50 99.50 39.50 86.40 98.95 39.95 115.16 39.00 89.95 39.50 115.16 39.00 99.50 45.00 139.00 98.50 39.95 129.00
3.	Front solid rotor, each, Genuine	PLB006A RNB022 PLB022A RNN954 RNI154 PL154 RNI721 PLB012A RNB006 PLB006A RNI721 PLB012A RND013 PLD013A PLD013A PLD013SD RND024 PLD024A PLD024SD RNB006	\$\$\$\$\$\$\$\$\$ \$\$\$\$ \$\$\$ \$ \$ \$ \$ \$ \$ \$ \$ \$ \$	39.50 99.50 39.50 86.40 98.95 39.95 115.16 39.00 89.95 39.50 115.16 39.00 99.50 45.00 139.00 98.50 39.95

Disc Brakes

\$ 209.66

...RNK682

		DUDAAA		
	Front rotor '90-1995, each, Genuine		\$	99.50
	Front rotor '90-1995, each, ProLine		\$	39.50
	Rear rotor '87-1995, each, Genuine			115.16
_	Rear rotor '87-1995, each, ProLine	PLB012A	\$	39.00
3.	Range Rover P38A 1995-2002	DUDOOO		440.05
	Front rotor, each, Genuine			119.95
	Front rotor, each, ProLine		\$	44.50
	Rear rotor, each, Genuine		\$	
	Rear rotor, each, ProLine		\$	
	Rear, Disc Set Pair, Slotted & Drilled, ProLine	PLD024SD	\$	129.00
	Range Rover L322 2003 on	DNULOOO		170.00
	Front rotor, up to 3A130140, each, Genuine			179.00
	Front rotor, up to 3A130140, each, ProLine		\$	68.00
	Front rotor, from 4A159171 up to 6A228066, each, Genuine			124.80
	Rear rotor, up to 6A000001, each, Genuine Rear rotor, up to 6A000001, each, ProLine		ֆ Տ	139.95 58.00
	LR3 V8 only, 2004 on	FLN900	φ	00.00
	Front rotor, each, Genuine		\$	99.50
	Front rotor, each, ProLine		э \$	59.50 59.95
	Rear rotor, each, Genuine		э \$	97.50
	Rear rotor, each, ProLine		ۍ \$	48.50
	LR3 V6	1 LIJJU	φ	40.30
	Front rotor, each, Genuine	RNI 493	\$	112.20
	Rear rotor, each, Genuine			115.38
•	liper Rebuild Kits Includes pistons and seals f			
4.			-	er. 29.80
4.	Defender 90 front caliper kit per side, ProLine Defender 90 Rear caliper kit per side, Genuine		\$ \$	29.80 96.65
	Defender 90 rear caliper kit per side, ProLine		\$ \$	29.95
	Discovery I 1994-1999	I LD240	φ	23.33
	Front caliper kit per side, ProLine	PI R176	\$	36.50
	Rear caliper kit per side, ProLine		\$	29.95
5.	Mud Shield	I LD240	φ	23.33
э.	Defender 90 front RH, Genuine	RNR178	\$	29.50
	Defender 90 front LH, Genuine		\$	29.50
	Defender 90 rear RH, Genuine		\$	
	Defender 90 rear LH, Genuine		\$	48.50
	Defender 110 front RH, Genuine			119.00
	Defender 110 front LH, Genuine			119.00
	Defender 110 rear RH, Genuine		\$	48.50
	Defender 110 rear LH, Genuine		\$	48.50
	Discovery I 1994-1999, Range Rover Classic 1987-1995			
	Discovery I Front RH, Genuine	RNB178	\$	29.50
	Discovery I Front LH, Genuine		\$	29.50
	Discovery I Rear RH, Genuine	RNI183	\$	172.90
	Discovery I Rear LH, Genuine	RNI182	\$	172.90
	Discovery II 1999-2004, Range Rover P38A 1996-2002			
	Discovery II Front RH, Genuine	RND964	\$	47.95
	Discovery II Front LH, Genuine		\$	47.95
	Discovery II Rear RH & LH, Genuine	RNE004	\$	84.95
6.	Fixing Kits for Brake Pads			
	Defender 110 NAS, Discovery I, front, solid disc, ProLine	PLB204	\$	3.99
	Range Rover Classic, Defender 90 NAS, front, vented, ProLine		\$	6.95
	Range Rover Classic, front, non-vented, ProLine	PLH320	\$	5.50
	Range Rover Classic, Defender 90, Discovery I,			
	rear, solid disc, ProLine		\$	4.50
7.	Brake Kits Genuine & ProLine kits include 2 pads, 2 rotors & ha	ardware.		
	Range Rover Classic 1987-1995			
	Front Brakes non ABS, Genuine			209.00
	Front Brakes non ABS, ProLine			109.00
	Rear Brakes non ABS LH Sensor, Genuine			299.50
	Rear Brakes non ABS LH Sensor, ProLine	PLK6102		129.00
	Rear Brakes non ABS RH Sensor, Genuine			299.50
	Rear Brakes non ABS RH Sensor, ProLine			129.00
	Front Brakes w/ABS, Genuine			239.00
	Front Brakes w/ABS, ProLine			109.99
	Rear Brakes w/ABS, Genuine			299.00
_	Rear Brakes w/ABS, ProLine	PLK6105	\$	129.00
7.	Range Rover P38A 1995-2002	DNU/0440	~	000.00
	Front Brakes, Genuine	หมงกับ112	\$	389.00

	Front Brakes, ProLine	PLK6112	\$ 124.00
7.	Range Rover P38A 1995-2002 (con't)		
	Rear Brakes, Genuine	RNK6113	\$ 319.00
	Rear Brakes, ProLine	PLK6113	\$ 99.50
	Discovery I 1995-1999		
	Front Brakes, Genuine	RNK6106	\$ 249.99
	Front Brakes, ProLine	PLK6106	\$ 110.00
	Rear Brakes, Genuine	RNK6107	\$ 279.00
	Rear Brakes, ProLine	PLK6107	\$ 94.50
	Discovery II 1999-2004		
	Front Brakes, Genuine	RNK6114	\$ 299.50
	Front Brakes, ProLine	PLK6114	\$ 129.90
	Rear Brakes, Genuine	RNK6115	\$ 299.85
	Rear Brakes, ProLine	PLK6115	\$ 99.99
	Defender 90		
	Front Brakes, Genuine	RNK6110	\$ 299.00
	Front Brakes, ProLine	PLK6110	\$ 112.99
	Rear Brakes, Genuine	RNK6111	\$ 299.50
	Rear Brakes, ProLine	PLK6111	\$ 98.50
	Defender 110		
	Front Brakes, Genuine	RNK6108	\$ 249.00
	Front Brakes, Genuine	PLK6108	\$ 109.99
	Rear Brakes, Drums and Shoes, Defender 110 NAS, Genuine	RNK6109	\$ 628.19
	Rear Brakes, Drums and Shoes, Defender 110 NAS, Proline	PLK6109	\$ 149.50
8.	Bleed Screw		
	Defender, Range Rover Classic, Discovery I, Genuine	RNB023	\$ 6.95
	Range Rover P38A, Discovery II, Genuine	RND966	\$ 5.59
Ca	omplete Series Vehicle Brake Pipe Kits		
	ludes all Genuine metal and rubber flex lines with sealing wa	shers and nuts	
	88" early Series IIA, single system kit		169.90
	109" single system kit		184.50
	5 <i>i</i>		



B Stainless Steel Brake Line Kits - DOT approved

88" Series IIA, dual power system kit.....

These extended flexible stainless steel brake line kits are designed for Land Rovers with lifted suspension. Replaces your rubber flex lines. Equipped with factory fittings. No adapters required. Directions included.

Fytended	Length + 2	″ inch
LXICIIUCU	LUIIUUI + Z	

Extenueu Lengui + 2 mich		
Defender	SBL2003E	\$ 89.50
Discovery I	SBL3004E	\$ 129.00
Discovery II	SBL6004E	\$ 119.00
Range Rover Classic 1986-1989	SBL5005E	\$ 165.00
Range Rover Classic 1990-1991	SBL5007E	\$ 179.99
Range Rover Classic 1992-1995	SBL5006E	\$ 219.00
Extended Length + 4" inch		
Defender	SBL2004E	\$ 99.50
Discovery I	SBL3005E4	\$ 129.00
Discovery II	SBL6005E4	\$ 119.00
Range Rover Classic 1992-1995		\$ 199.99
Series II-III Standard Length		
Series II, IIA, 88″	RNA1076	\$ 79.50
Series III, 88"	RNA1032	\$ 79.50
Series II, IIA, 109"	RNA1091	\$ 139.95
Series III, 109"	RNA1033	\$ 78.50
	उत्सान 📳	
Brake Fluid, Land Rover, Suitable for all		
Brake Fluid, Girling, TRW, 1 litre (33oz)	GBF4100	\$ 13.60
Brake Fluid, Girling, TRW, 500ml (16.9oz)	GBF4500	\$ 7.45

Tent Triumphant







Continued from page 19

Next up, we hit the hot trail to Monument, Oregon. Our drive took us through the John Day Fossil Beds, famous for their paleontology and geology, and the picture-worthy Painted Hills. Swinging north, we passed the fruit tree orchards of Kimberly (my kids think l should run for mayor) into the ranch lands of Monument. We parked the Rover in an empty pole barn, thankful for the shade on the searing hot Fourth of July weekend. By now tent set up proved a cinch and minutes later we basked in the cool of the John Day River. When night arrived, we climbed up into bed watching fireworks blaze trails in the sky. A cool finally settled in as crickets began their chirping.

We slept snug as bugs in a rug, content to give the kids another year or two in the roof top tent before we boot them to the ground annex. They certainly view our Land Rover trips through their own set of lenses; occasionally our priorities clash. Tent take down provides a good example! Sometimes they've bunched up the bedding like a puff ball, making battening down the hatches challenging. Other times the little rovers compete to see who climbs up on the Disco to help Jason strap stuff down. Some days arguing competes with tent takedown, slowing down everything. We're working on our *trail'tudes*.

As the end of summer approached we geared up for our annual trip with the Pacific Coast Rover Club. Meeting up with fellow rovers in Rome, OR, we headed for the Owyhee Canyonlands in a corner of the state where Idaho, Nevada and Oregon meet. The destination is Three Forks Hot Springs which remains pristine and inaccessible for most. Primitive roads descend steep and rocky paths. Help lies many miles away, but we came prepared as a convoy. We caravanned down the canyon and spent two blissful days hot springing and talking shop. We had rovered into an ever-changing light that bounced off canyon walls.

A few days later, we reluctantly turned the compass towards home. I lay awake that night, anxious about getting out of the canyon. The Discovery sits top heavy these days with the tent, fuel, water, and storage bin up on the roof top rack. At one point while driving out, I can't see the road in front of us anymore. We are angled, with only a view of the sky, except for the sheer drop off out the driver's side window. My insides shuddered, but we made it up and out, just as club members had assured me. We took new memories with us, but also hoped we taught our kids how to thoughtfully and carefully explore a world that remains unknown to many. Sure, some days the trail is just plain trying (with our without kids), but most trail days are terrific and there is no place our family would rather be.

Six months after installing the tent, we are happier than ever with our decision. The tent elevated (pardon the pun) our Rover excursions and ultimately enabled some wonderful memories. What do we like most about the tent? Our 40+ year-old backs now rest firmly on 3" of cushy foam mattress. *Achy breaky backs be gone*. Second, our gear no longer bumps and dumps all over dusty roads when we open the rear door. This is nice; really, really nice. Lastly, the tent saves us morning take down time. When traveling with the club, the morning pull out time is usually 8 am, and we routinely run last in the readiness cohort. With four people in the Disco, the morning prep and stow time simply takes longer, no matter how many gears we have engaged. Yet with our roof top tent, we managed to be the first ready more than once this summer. That's progress, people!

Ironically, two extended family members bought Airstream trailers this past summer. Airstreams offer sleek, sophisticated, first class accommodations. It's tempting to be jealous, but our roof tent allows us to visit places far off the beaten path. Airstreams do not go down copper colored canyons. We should have bought the tent and racking years ago, but there's no time to lament that now... we are too busy enjoying it!

[You can follow Kim's writing at http://themountainishigh.blogspot.com -ed.]

Engine Air Filters		
Defender NAS 90,110 V8, Genuine	BNF950	\$ 14.95
	PLF950	\$ 6.95
and the second se	RNL394	\$ 69.22
	RNH382	\$ 39.95
	PLH382	\$ 21.95
300 Tdi Diesel, Genuine	RNH383	\$ 34.95
300 Tdi Diesel, ProLine		\$ 12.95
Td5 Diesel, Genuine	RNF147	\$ 19.95
2.4 TDCi Diesel, Genuine	RNI725	\$ 59.95
2.4 TDCi Diesel, ProLine	PLI725	\$ 25.95
4 Cyl, 2.5 Defender, Genuine	RNL213	\$ 31.26
V8 Discovery I 1994-1999, Genuine	RNF010	\$ 11.95
V8 Discovery II 2000-2004, Genuine	RNF147	\$ 19.95
V8 Range Rover Classic 1974-1995		
1974-1985, (2 req), Genuine	RNF012	\$ 11.95
1986-1994, Genuine	RNF950	\$ 14.95
1986-1994, ProLine	PLF950	\$ 6.95
RRC 1995, Genuine	RNF010	\$ 11.95
V8 Range Rover P38A 1995-2002 1995-1997, Genuine	RNF011	\$ 19.95
V8 RR P38A Bosch '99-02, Gems '97-98 #WA385949 on, Genuin	eRNF147	\$ 19.95
4.4, 4.2 Litre Range Rover L322 2003-2010		
2003-2005, 4.4 Litre, Genuine	RNI335	\$ 63.48
2003-2005, 4.4 Litre, ProLine	PLI335	\$ 37.95
2006-2010, 4.4 NA, 4.2 Litre Supercharged, Genuine	RNI548	\$ 50.67
2006-2010, 4.4 NA, 4.2 Litre Supercharged, ProLine	PLI548	\$ 29.95
V8, V6 LR3 2004-2009, Genuine	RNI346	\$ 34.95
LR3, L322 Air Filter Element, ProLine	PLI346	\$ 17.95
LR2 2008-2010, Genuine	RNI719	\$ 29.95

Genuine Pollen Air Filters	
Range Rover L322 2002-2010, GenuineRNI392	\$ 54.95
Range Rover P38A 1996-2002, GenuineRND208	\$ 34.95
Range Rover Classic, GenuineRNN718	\$ 9.75
LR2, Genuine	\$ 29.95
LR3 2004-2009, GenuineRNI353	\$ 64.95
LR3 & L320, GenuineRNI352	\$ 48.26

Bonnet Release Cables

Donnet Melease Cables	
Range Rover Classic & Discovery, ProLine.	\$ 18.95
Range Rover Classic, 1984-'95, Genuine	\$ 20.59
Discovery I, Late, GenuineRNN958	\$ 35.95
Discovery II, GenuineRNN957	\$ 44.95
Defender 90, 110, 1995-'96, up to TA977536, Genuine	\$ 39.95
Defender 90, 110, 1996 from TA977537-'98, GenuineRNC843	\$ 28.95
Defender 90, 110, 1999-'01, GenuineRNL225	\$ 46.43
Defender 90, 110, 2002-'06, Cable Only, GenuineRNH749	\$ 15.55
Defender 90, 110, ProLinePLH749	\$ 14.95
Cable Bonnet Release, Range Rover 4.0, 4.6, GenuineRNQ616	\$ 42.95
Release Lever, Range Rover 4.0, 4.6, GenuineRNQ615	\$ 34.95
Cable Bonnet Release, Discovery I Mid 1995 to mid 1996, Genuine RNL957	\$ 27.10
Cable Bonnet Release, Discovery IIRNN970	\$ 29.26
Cable Assembly Bonnet Release, L322 LHD, GenuineRNI364	\$ 39.78

Automatic Transmission Service Kits

Includes filter, pan gasket and O-rings	and and	_	/	
Discovery I, II, Range Rover Classic, Range Rover P38A, 1997 De	fender.			J
ZF Trans Filter Kit, 1987-2004, Genuine	RNK312	\$ 1	38.50	
ZF Trans Filter Service Kit, 1987-2004, ProLine	PLK312	\$	27.50	

3 C

Genuine Hub Seal Kits

Includes Genuine hub seal, hub gasket, hub seal race and loc	ker for hub nut.	
Series II, IIA, & III (4 req), Genuine	RNK552 \$	28.50
Defender 90/110 1993-1997 (4 req), Genuine	RNK5623 \$	11.99
Hub Seal Kit Front Spindle, Defender 110	RNK5624 \$	11.99
Hub Seal Kit Rear Spindle, Defender 110	RNK5625 \$	44.99
Discovery I 1994-1999 Hub Seal Kit (4 req), Genuine	RNK5623 \$	11.99
Range Rover Classic 🛛 👝 🔍 🛁		
1987-'89, Hub Seal Kit (4 req), Genuine	. RNK5621 \$	39.99
1990-'92, Hub Seal Kit (4 req), Genuine	SRNK5622 \$	11.99
1993-'95, Hub Seal Kit (4 req), Genuine	RNK5623 \$	11.99

Oil Filters

V8 Range Rover Classic, Range Rover P38A, V8 Discovery I & II, Defender 2.5, 3.9, 4.0 petrol, 2.5 diesel, 200, 300 Tdi,

Genuine	RNF001	\$ 12.99
ProLine		\$ 6.29
V8, Tdi, 4 Cyl, 2.5L Extra Capacity, ProLine	PLI775	\$ 12.95
V8 Range Rover, L322, 2003-2005 w/ BMW engine, Genuine		\$ 14.66
V8 Range Rover, L322, 2003-2005 w/BMW engine, ProLine	PLI367	\$ 12.99
V8 4.3 litre, 4.4 litre LR3, LR4, Range Rover, 2005 on, Genuine	RNH968	\$ 19.50
V8 4.3 litre, 4.4 litre LR3, LR4, Range Rover, 2005 on, ProLine	PLH968	\$ 7.95
V8 5.0 litre, RR, RR Sport, LR4, Genuine	RNN807	\$ 35.95
V8, 101 Forward Control, Genuine	RND503	\$ 30.78
V6 LR3, Genuine		\$ 9.95
V6 LR3 & LR4 with Engine Oil Cooler, Genuine	RNL138	\$ 22.19
V6 LR3 & LR4 with Engine Oil Cooler, ProLine	PLL138	\$ 9.95
6 Cylinder LR2, 2008-2010, Genuine	RNI720	\$ 12.95
6 Cylinder 2.6 litre NADA 109", petrol, Genuine	RNE589	\$ 7.99
6 Cylinder 2.6 litre NADA 109", petrol, ProLine	PLE589	\$ 10.69
6 Cylinder 2.5 litre Freelander, petrol, Genuine	RND504	\$ 9.95
5 Cylinder 2.5 litre Td5 diesel, engine oil, Genuine	RND269	\$ 12.50
5 Cylinder 2.5 litre Td5 diesel, engine oil, ProLine	PLD269	\$ 7.95
5 Cylinder 2.5 litre Td5, Centrifuge element, Genuine	RNH251	\$ 29.95
4 Cylinder 2.3, 2.5 litre Defender 90/110, petrol, Genuine	RNF001	\$ 12.99
4 Cylinder 2.3, 2.5 litre Defender 90/110, petrol, ProLine	PLF001	\$ 6.29
4 Cylinder 2.4 TDCi 2007-2010, Genuine	RNI726	\$ 15.95
4 Cylinder 2.4 TDCi 2007-2010, ProLine	PLI726	\$ 10.95
4 Cylinder 2.5, 2.5 turbo, 200 Tdi, 300 Tdi diesel, Genuine	RNF001	\$ 12.99
4 Cylinder 2.5, 2.5 turbo, 200 Tdi, 300 Tdi diesel, ProLine	PLF001	\$ 6.29
4 Cyl 2.25 litre Ser IIA, III, petrol / diesel, 5.5" canister, Genuine	RNE590	\$ 9.95
4 Cyl 2.25 litre Ser IIA, III, petrol / diesel, 5.5" canister, ProLine	PLE590	\$ 6.95
4 Cyl 2.25 litre Ser IIA, III, petrol / diesel, 7.5" canister, Genuine	RNE591	\$ 8.50
4 Cyl 2.25 litre Ser IIA, III, petrol / diesel, 7.5" canister, ProLine	PLE591	\$ 8.75
4 Cyl 2.0 litre Ser I, petrol, Genuine	RNE589	\$ 7.99

Gaskets & Head Gasket Sets

Includes all gaskets and seals to overhaul your cylinder head(s). V8, 3.5 Steel Head Gasket & Valve Cover Gasket, ProLinePLM015 \$ 6	69.00
	00.00
V8, 3.9, 4.0, 4.2 litre, Latest OEM upgrade kit with composite head gasket	
	98.90
5 1	99.00
	49.99
4 Cylinder 2.25 Diesel, ProLine	29.50
4 Cylinder 300 Tdi, ProLinePLH701 \$	99.50
Head Gasket, 4 Cylinder 2.25L Diesel, GenuineRNC993 \$ 6	69.84
Head Gasket, 4 Cylinder 2.25L Diesel, ProLinePLC993 \$ 2	29.95
Head Gasket, 4 Cylinder 2.25, 2.5L Petrol, GenuineRNC969 \$	44.95
Head Gasket, 4 Cylinder 2.25, 2.5L Petrol, ProLinePLC969 \$ 2	29.95
Head Gasket, V8 3.9, 4.0, 4.6L Fibre Type, GenuineRNM012 \$ 6	69.95
Head Gasket, V8 3.9, 4.0, 4.6L Fibre Type, ProLinePLM012 \$	19.99
Head Gasket, 6 Cylinder 2.6 L, GenuineRNF296 \$ 4	49.24
Head Gasket, 4 Cylinder 300 Tdi, 1 Hole 1.37mm, GenuineRNH704 \$	98.95
Head Gasket, 4 Cylinder 200, 300 Tdi, 1 Hole 1.37mm, ProLinePLH704 \$	36.75
	90.55
	36.75
	78.94
	36.75
	78.96
Head Gasket, 4 Cylinder 200, 300 Tdi 1.69 for Res, ProLinePLH707 \$	36.75
Block Gasket Set Inc. gaskets, sealing washers used in block and front cover.	
All V8 does not include crank shaft oil seals, ProLinePLF311 \$ 2	29.59
4 Cylinder 300 Tdi, does not include crank shaft oil seals, ProLine PLH702 \$	49.50
Full Engine Gasket Sets Includes all gaskets and seals to overhaul your entire en	ngine.
4 Cylinder 2.25 Petrol, ProLine PLF308 \$ 3 4 Cylinder 2.25 Diesel, ProLine PLK0134 PLC239 \$ 2	39.99
4 Cylinder 2.25 Diesel, ProLine	29.80
4 Cylinder 200 Tdi, ProLinePLH703 \$	45.50
Td5 Valve Cover Gasket, GenuineRNL309 \$ 6	69.95
Cylinder Head Bolt Kit, V8 Petrol, Genuine	79.00
Cylinder Head Bolt Kit, V8 Petrol, ProLine	39.00

RNF861	1	
Fuel Filters		
Series II, IIA, III 1959-1976		
Inline filter with Quick Clamp		
Fittings, that can be adapted to		
any 5/16" fuel line, ProLineR	FF111 \$	6.99
Series III 1974 on, 2.25 litre petrol, canister type, GenuineR		
Defender 90/110 1993-1997	NL233 Φ	5.50
V8 inline with threaded fittings, GenuineR	NF861 \$	25.95
V8 inline with threaded fittings, ProLineP		
2.25, 2.5 petrol, inline w/threaded fittings, ProLineP		
2.25, 2.5 petrol, inline, splice in, ProLineR		
2.25, 2.5 NA, 2.5 turbo diesel, GenuineR	•	
200, 300Tdi Fuel Filter-diesel, GenuineR		
200, 300Tdi Fuel Filter-diesel, ProLineP		9.95
Td5, Fuel Filter, GenuineR		69.95
Td5, Fuel Filter, ProLineP	LD270 \$	29.95
2.4 TDCi, 2007-2013, GenuineR	NI724 \$	62.50
2.4 TDCi, 2007-2013, ProLineP	LI724 \$	39.95
Filter Fuel Tank Draw Tube, DefenderR	NQ617 \$	12.70
Discovery I 1994-1999		
V8, threaded both ends, GenuineR	NF861 \$	25.95
V8 inline with threaded fittings, ProLineP	LF861 \$	5.95
Range Rover Classic 1987-1995		
Fuel Filter Update Kit (required for early V8 Range Rover up to		
VIN #LA464553), GenuineR	NF133 \$	98.95
Range Rover Classic V8 1987-1990, fuel filter (up to		
VIN #LA464553 w/out update kit)R		
Range Rover Classic V8 1987-1995 (threaded both ends), GenuineR		
Range Rover Classic V8 1987-1995, ProLineP		
Range Rover L322 2003-2005, GenuineR	NI371 \$	84.95



Discovery I, Defender RNF137

Fuel Caps

Discovery I, Defender, Genuine	RNF137	\$ 39.95
Discovery I, Defender, ProLine	PLF137	\$ 12.99
Discovery I, II, NAS Defender, Genuine	RNF143	\$ 34.90
Defender, Locking Vented, European, Genuine	RNL361	\$ 54.95
Defender, Locking Vented, European, ProLine	PLL361	\$ 21.90
Defender, Non-Locking Vented Fuel Cap, Genuine	RNL222	\$ 39.95
Defender, Locking NAS Fuel Cap, Genuine	RNE247	\$ 39.90
Defender, Locking NAS Fuel Cap, ProLine	PLE247	\$ 16.50
Discovery II, RRP38A V-8, Genuine	RNN294	\$ 44.95
Series II & IIA, Fuel Cap 3 Prong, Early Type, Genuine	RNB651	\$ 79.95
Series II & IIA, ProLine	PLC168	\$ 32.95
Series III, ProLine	PLE406	\$ 8.50
Series Fuel Cap, 2 prong, ProLine	PLC168	\$ 32.95
Series Fuel Cap, ex-MoD & Auxilliary Tank	PLC449	\$ 89.95
LR4, Range Rover Sport L320 Fuel Cap	RNS558	\$ 27.33

'tis the season

Waxoyl I 20-4 Rust Inhibitor

Clear wax also good for general waterproof lubrication. 500 ml aerosol. RNW5004 \$15.99

chassis and floors. 500 ml aerosol. RNW5006 \$15.99

Waxoyl Hardwax Underbody Black undercoat wax for protecting your

Mandana Sana Analang Kasalan Manang Parlament Ranger Manang Kasalan Manang Kasala

Learn about Waxoyl's superior corrosion protection and watch our application videos.

Waxoy



www.waxoyl-usa.com

Professional Starter Kit

Everything you need to perform a professional rust proof application. Kit includes; 5 Liter underbody hardwax, 5 liter interior cavity wax, 2 professional application guns with two flexible wands. WAX2 \$ 498.59

Mechanical Fuel Pumps

Series II, IIA, III gasket included 🛛 👝		
2.25 Litre, Petrol, ProLinePLC349	\$ 39.50	
2.25 Litre, Diesel, ProLinePLF299	\$ 59.98	
Defender		
200 Tdi diesel, ProLinePLI739	\$ 32.68	
300 Tdi diesel, GenuineRNI695	\$ 215.95	
300 Tdi diesel, ProLinePLI695	\$ 48.50	

Fuel Tanks

Series 88" and 109" Regular, Petrol & Diesel, ProLinePLC362	\$ 199.00	
Series III 109", Rear Steel Fuel Tank, ProLinePLH650	\$ 264.00	
Fuel Sender for PLH650, ProLinePLH652	\$ 47.50	
Range Rover Classic 1971-1985 style, ProLinePLH515	\$ 329.00	
Defender 110 NAS, Range Rover Classic 1987-1991, ProLinePLE114	\$ 199.00	
Cradle for PLE114, ProLinePLE116	\$ 79.50	
Locking ring for sender, Series III, Defender 110, RRC, Genuine RNC886	\$ 8.95	
Sealing ring for sender, Series III, Defender 110, RRC, Genuine.RNC887	\$ 5.95	
Defender 110 Diesel up to 1999, Rear Steel Fuel TankPLN180	\$ 239.00	
Defender 90, Side Mount Fuel TankPLI135	\$ 295.00	

Rear Fuel Tank

PLH650

PLC750

PLL768

Fuel Pumps, Sending Units

ruer rumps, senaing Onics	-	
Series IIA & III 2.25 Diesel, Fuel Pump, Genuine	RNF299	\$ 354.35
Series IIA & III 2.25 Diesel, Fuel Pump, ProLine		\$ 59.98
Fuel Sender, Series 109 SW, Positive Ground, ProLine		\$ 129.00
Fuel Sender, Series IIA & III Petrol, NEG Earth, Forward Tank	RNE494	\$ 229.95
Range Rover Classic 1987-1990, Fuel Pump, ProLine	PLF131	\$ 98.20
Range Rover Classic up to LA464553, OEM Fuel Pump, ProLine	PLF131A	\$ 199.00
Range Rover Classic 1991-1995, Fuel Pump, Genuine	RNF132	\$ 369.95
Range Rover Classic 1991-1995, Fuel Pump, ProLine	PLF132	\$ 99.50
Fuel Sender, Range Rover Classic, Genuine	RND035	\$ POA
Fuel Sender, Range Rover Classic Early, ProLine	PLI292	\$ 49.95
Defender 90, 1994-1997, Rear Tank NAS, Genuine	RNE131	\$ 396.95
Defender 90, 1984-1993, Side Tank, ProLine	PLI774	\$ 42.90
Defender V8, Fuel Pump External	RNL678	\$ 243.17
Defender 90/110, Fuel Pump, Side Tank Petrol	PLL819	\$ 249.95
Defender 90 Td5, Fuel Pump Tank Unit, Genuine	RNI296	\$ 704.92
Defender 90 Td5, Fuel Pump tank Unit, ProLine	PLI296	\$ 198.00
Defender 110 NAS V8 fuel pump, ProLine	PLF131	\$ 98.20
Defender 110 NAS OEM Fuel Pump with steel fuel tank, ProLine	PLF131A	\$ 199.00
Defender 110 Rear Tank, Fuel Pump Assy Low Press	PLL768	\$ 59.95
Defender 110, Sending unit up to 1998, Genuine	RNC854	\$ 149.95
Defender 300 Tdi, Fuel Pump, Genuine	RNI695	\$ 215.95
Defender 300 Tdi, Fuel Pump, ProLine	PLI695	\$ 48.50
Defender 110 TD5, Fuel Pump & Sending Unit, Genuine	RNL876	\$ 859.95
Defender 110 TD5, Fuel Pump & Sending Unit, ProLine	PLL876	\$ 189.95
Fuel Sender, Defender 110 Diesel, Genuine	RNL631	\$ 169.95
Fuel Sender, Defender 110 Diesel, ProLine	PLL631	\$ 49.95
Fuel Sender, Defender 110 Diesel 4 CYL to 2007	PLH662	\$ 51.45
Discovery I 1994-1997, Fuel Pump, Genuine	RNF132	\$ 369.95
Discovery I 1994-1997, Fuel Pump, ProLine	PLF132	\$ 99.50
Discovery I 1997-1999, from VA737154, Fuel Pump, Genuine	RNF148	\$ 791.29
Discovery I 1997-1999, from VA737154, Fuel Pump, ProLine	PLF148	\$ 369.00
Discovery II w/black connector, Fuel Pump	RNH295	\$ 499.95
Discovery II w/o black connector, Fuel Pump	RNE009	\$ 449.95
Range Rover P38A 1995-97, FUEL PUMP - PETROL	RNH083	\$ 570.04
Range Rover P38A 1999+ Fuel Pump/Sender	RND264	\$ 717.47
Freelander, Fuel Pump & Gasket, Genuine		\$ 510.96



Zenith 1967-1983 Series IIA-III, 2.25 Rebuild Kit, ProLine	PLC622	\$ 24.95
Zenith Carburetor Rebuild Kit, Genuine	RNC622	\$ 279.95
Zenith Carburetor Gasket Set, Genuine	RNC623	\$ 28.84
Weber 34ICH Rebuild kit, ProLine	WEBERKIT	\$ 29.60
Solex 1959-1966 Series II-IIA Rebuild kit, ProLine	PLC180	\$ 31.49





2.25 & 2.6 L Petrol **Hi-Torque** PLI533 Starter PL1029 NEW Starter Motor AssembliesPLI533 V8 Early \$ 189.00 V8 thru 2004, except Range Rover thru 2002.....PLE867 \$ 219.00 2.25 & 2.6, Litre petrol, Hi-Torque, ProLine......PLI029 \$ 299.50 2.25, Diesel......PLF198 \$ 249.00 200 & 300 Tdi, High speedPLD294 \$ 499.00 Td5, Defender & Discovery, Genuine......RNI728 \$ 566.51 Td5, Defender & Discovery, ProLinePLI728 \$ 359.00

7 Grove Pulley.....PLE870 \$ 299.95

Range Rover P38A from VA346795 to WA410481,120 AMP, 52mm,

<image>

Complete 30K Mile Engine Service Kits

hallye hover classic		
30K Mile Service Kit, Range Rover Classic 1987-'90	RNK9330 \$	389.95
30K Mile Service Kit, Range Rover Classic 1991-'94	RNK9331 \$	389.29
Discovery I		
30K Mile Service Kit, Discovery I 1994-'95 Automatic	RNK9332 \$	339.99

JUK IVIIIE Service Kit, Discovery I 1994-'95 Automatic......RNK9332 \$ 339.99 30K Mile Service Kit, Discovery I Standard Transmission......RNK9333 \$ 205.27

RNK9337		>
Improve State	4	
your mpg!	٢	
Engine Ignition Service Kits		
Ignition Tune-Up Kit, 3.5, 3.9, 4.2 L V8, RRC , DefenderRNK9335	\$	219.00
Ignition Tune-Up Kit, Range Rover Classic, 1995RNK9337	\$	259.89
Ignition Tune-Up Kit, V8, 3.9 L, 1994-'95 Discovery IRNK9336	\$	157.45
Ignition Tune-Up Kit, V8, 4.0 L, 1996-'99 Discovery IRNK9339		
Ignition Tune-Up Kit, V8, 1995-'98, RR P38ARNK9340	\$	139.00
Ignition Tune-Up Kit, V8, 1999 on, RR P38A, Discovery IIRNK9341	\$	289.00

Ignition Coil	
4 Cylinder and 6 CylinderRNE522	\$ 149.55
4 Cylinder and 6 CylinderPLE522	\$ 29.00
3.9 litre and 4.2 litre	
Bosch ignition coil for EFIRNE509	\$ 199.95
Ignition Coil 3.9L Bosch, ProLinePLE509	\$ 99.95
4.0, 4.6 ltr P38A, Discovery II, individual unit onlyRNI110	\$ 89.95
4.0, 4.6 ltr P38A, Discovery II, Coil Pack Assembly completeRND523	\$ 339.96
Coil Pack Assembly, 4.0,4.6 Gems P38A, Discovery IIPLD310	\$ 219.95

Spark Plugs

RRC, Discovery I, Defender, Range Rover P38A, GenuineRNI003	\$ 6.49	
RRC, Discovery I, Defender, Range Rover P38A, NGKPLI003	\$ 2.84	
RRC, Discovery I, Defender, Range Rover P38A, ChampionPLI003C	\$ 3.99	
Platinum - Discovery II, Range Rover P38A, BoschRNI034	\$ 15.95	
2.25 Petrol 8:1	\$ 2.59	
2.25 Petrol 7:1RNE619	\$ 3.99	
	\$ 3.99	
Range Rover L322, '03-'05RNN079	\$ 34.95	
Range Rover L322, '06 onRNI360	\$ 12.95	
Range Rover, Early RoW, point ignition, up to engine suffix "F"RNI305	\$ 7.35	




NEW Complete Distributor Assemblies


V8 EFI Distributor Assembly 3.5, 3.9, 4.2, GenuineRNI019	\$1018.37
V8 EFI Distributor Assembly 3.5, 3.9, 4.2, ProLinePLI019	\$ 199.00
V8 Distributor Rebuild Kit, GenuineRNI012	\$ 89.95
V8 Distributor Rebuild Kit, ProLinePLI012	\$ 44.95
Series II, IIA & III 2.25L 4 Cylinder models, ProLinePLE143	\$ 119.00
V8 Module Amplifier, 3 Pin, ProLinePLI024	\$ 73.45
V8 Vacuum Unit, ProLinePLI009	\$ 79.45

Ignition Condenser		
Early Lucas	RNE613	\$ 6.95
Late Lucas, red or blue point sets	 RNF229	\$ 5.23
Ducellier type	 .PLF228	\$ 2.42
2.6 litre 6 Cylinder, 3.5 litre V8	RNE613	\$ 6.95

Ignition Point Sets 4 Cylinder and 6 Cylinder Early Lucas Points

Condenser and low tension lead ends slide over the round post and are "Sand- wiched" between the points spring and plastic isolator. A single nut tightens these			
		POA	
on the postRNE595	φ	FUA	
4 Cylinder Late Lucas (red)			
Combination low tension / condenser lead clips onto the "Shepard Hook" e	nd c	of the	
points springRNE637	\$	19.95	
4 Cylinder Late Lucas (red), ProLinePLE637	\$	3.99	
4 Cylinder Late Lucas (blue)			
Similar as preceding, but blue. Known as sliding pointsRNF232	\$	19.99	
4 Cylinder Ducellier			
Two-piece points. Low tension lead attached by moving contact. Condense	r ma	ounted	
on outside of distrubutorPLF231	\$	4.95	
24 volt FFR (Fitted for Radio)			
Points set Military 2.25 litre (not pictured)RNF230	\$	58.99	
V8 3.5 Litre			
Sliding point setPLI738	\$	6.99	
Non-Sliding point setPLD074	\$	11.95	





Distributor Caps

30	iu separately		
1.	4 Cylinder Series II, IIA with screw-in wire ends, Genuine	RNC603	\$ 34.95
2.	4 Cylinder Series IIA, III Early Lucas, push-in, ProLine	PLC437	\$ 11.75
3.	4 Cylinder Late Lucas, Genuine	RNE596	\$ 19.99
	4 Cylinder Late Lucas, ProLine	PLE596	\$ 6.90
4.	4 Cylinder Ducellier Type Cap, ProLine	PLF185	\$ 11.50
	4 Cylinder Military 24 volt FFR, Genuine	RNC767	\$ 319.95
	6 Cylinder, ProLine	PLC628	\$ 9.80
	V8, Genuine	RNI001	\$ 59.98
	V8, Lucas, ProLine	PLI001	\$ 18.50




Sold separately

1,2	Early Lucas, ProLinePLE633	\$ 5.95
3.	Late Lucas, ProLinePLE634	\$ 4.75
4.	Ducellier Type Cap, GenuineRNF186	\$ 8.95
	6 Cylinder, GenuineRNF178	\$ 4.79
	V8, GenuineRNI002	\$ 29.95
	V8, ProLinePLI002	\$ 8.50

Oxygen Sensors

Defender	
3.9 V8, OBD1 front, 2 req, ProLinePLE029	\$ 136.45
4.0 V8, OBD2 Heated, 4 required, front and rear, GenuineRND292	\$ 339.34
4.0 V8, OBD2 Heated, 4 required, front and rear, ProLinePLD292	\$ 129.95
Discovery I	
3.9 V8, OBD1, 2 required, ProLinePLE029	\$ 136.45
4.0 V8 w/AEL, OBD2 Heated, 4 required, front and rear, GenuineRND292	\$ 339.34
4.0 V8 w/AEL, OBD2 Heated, 4 required, front and rear, ProLinePLD292	\$ 129.95
4.0 V8 w/o AEL, OBD2, 4 required, front and rear, GenuineRND290	\$ 389.95
4.0 V8 w/o AEL, OBD2, 4 required, front and rear, ProLinePLD290	\$ 129.50
Discovery II	
V8, OBD2, 2 required, front, GenuineRNE910	\$ 269.95
V8, OBD2, 2 required, front, ProLinePLE910	\$ 69.95
V8, OBD2, 2 required, rear, GenuineRNE892	\$ 259.95
V8, OBD2, 2 required, rear, ProLinePLE892	\$ 89.95
Range Rover Classic	
3.5, 3.9, 4.2 litre V8, OBD1 front, 2 required, ProLinePLE029	\$ 136.45
Range Rover P38A	
1995-'97 to VA350101, OBD2, 4 required, ProLinePLD290	\$ 129.50
1997-'98 from VA350101 to WA410481, OBD2 Heated, 4 required,	
front and rear, GenuineRND292	\$ 339.34
1997-'98 from VA350101 to WA410481, OBD2 Heated, 4 required,	
front and rear, ProLinePLD292	\$ 129.95
1999-'02 from XA410482, OBD2, 2 required, rear, GenuineRNE892	\$ 259.95
1999-'02 from XA410482, OBD2, 2 required, rear, ProLinePLE892	\$ 89.95
1999-'02 from XA410482, OBD2, 2 required, front, GenuineRNE893	\$ 269.95
Range Rover L322, rearward, Genuine	\$ 344.76





92 Rovers North - The Source for Classic Land Rover Parts

Drive Shafts

Discovery I Rear Drive Shaft Update Kit replaces Flex Coupler Drive Shaft with Twin U-Joint type. Includes new rear Drive Shaft and 4 bolt Differential Flange kit, ProLine......PLK4100 \$ 269.00

	RND665HD		7
New Drive Shaft Assemblies with U-Join	its		¥
Series II, IIA, III, front, 88 & 109, ProLine		PLF315	\$ 148.00
Series II, IIA, III 88, rear, ProLine		PLE189	\$ 178.45
Series II, IIA 109, rear, ProLine		PLF358	\$ 178.45
Defender 90 V8, rear, ProLine		PLE201	\$ 199.00
Defender 110, front, ProLine		PLF410	\$ 258.00
Defender 110, 4 Cyl up to 1999, rear, ProLin	e	PLE217	\$ 269.00
Discovery II, front, 1999-2004, ProLine			\$ 459.99
Discovery II, front, 2003-2004 4.6 litre, ProL	ne	RND665HD	\$ 459.99
Discovery I & Range Rover Classic 100 in			\$ 199.00

Nil Onis

01110		_	
Thermostats 2.25, 2.6 Petrol and Diesel Series IIA-III	RND5	64	
	DNICOTO	ش	
	RNC276	\$	59.95
Thermostat 74 C / 165 F, ProLine		\$	9.95
Thermostat 82 C / 179 F, Genuine		\$	59.95
Thermostat 82 C / 179 F, ProLine	PLC580	\$	8.95
	RNC421	\$	16.10
V8 Discovery I, Range Rover Classic, Defense			
Thermostat 82 C / 179 F, Genuine	RNH386	\$	14.99
Thermostat 82 C / 179 F, ProLine	PLH386	\$	4.74
Thermostat 88 C / 190 F Genuine	RNC047	\$	12.95
Thermostat 88 C / 190 F, ProLine	PLC047	\$	5.95
2.5 NA Diesel Defender, Thermostat 75°C / 165 F	RNL151	\$	21.80
2.5 NA Diesel Defender, Thermostat 82°C / 179 F, Genuine		\$	14.99
2.5 NA Diesel Defender, Thermostat 82°C / 179 F, ProLine		\$	4.74
300 Tdi Thermostat, ProLine		\$	7.95
Td5 Thermostat assembly, 190 deg, Genuine		\$	
Td5 Thermostat assembly, 190 deg, ProLine		\$	29.85
	I LDJ04	ψ	23.03
Thermostat Assemblies			
V6 Freelander Thermostat assembly	RNL472	\$	108.51
V8 Discovery II 1999-2004			
Thermostat assembly, 190 deg, Genuine	RND564	\$	46.95
Thermostat assembly, ProLine	PLD564	\$	29.85
Thermostat assembly, Td5 (180 deg, fits NAS V8), Genuine	RNQ028	\$	79.50
V8 Range Rover P38A 1995-2002			
Thermostat assembly, Genuine	RND211	\$	139.95
Thermostat assembly, ProLine	PLD211	\$	49.86
V8 Range Rover L322 2003-2010			
4.4ltr. 2003-'05, BMW Engine, thermostat assembly, Genuine	RN.1993	\$	159.95
4.4, 4.2ltr. Supercharged, 2006-'09 thermostat assembly, Genuine		\$	46.95
4.4ltr., O-ring seal, thermostat housing, Genuine		\$	
		Ψ	5.00
Thermostat Gaskets 2.25 Petrol and Diesel Series IIA-			0.00
Top thermostat gasket, ProLine		\$	0.83
Top O-ring seal, Genuine		\$	1.73
Bottom thermostat gasket, ProLine		\$	3.66
Side by-pass gasket, Genuine		\$	2.78
V8 Discovery I, RRC, Defender Thermostat gasket, Genuine		\$	3.59
2.5 NA Diesel Thermostat gasket, Genuine		\$	3.69
200Tdi Defender Thermostat, Genuine	RNL141	\$	20.59
200Tdi Diesel Thermostat gasket, Genuine	RNH387	\$	3.69
300Tdi Defender Thermostat, Genuine	RNL137	\$	19.85
Thermostat Kits			
2.25 Petrol Series IIA-III. Kits include o-ring, upper and lower ga	askets and t	he	rmostat
Thermostat Kit 74 C / 165 F			55.95
Thermostat Kit 74 C / 165 F			12.99
Thermostat Kit 82 C / 179 F			57.50
Thermostat Kit 82 C / 179 F			57.50 14.99
Thermostat Kit V8, RRC '87-'95, Discovery I, Defender		\$	16.54

NEW **Discovery II** PLD495 Radiators 2.25 Litre, Series II-III 4 core style radiator requires top hose RNC510 and bottom hose .RNC513 \$ 675.96 PLE407 when fitting to Series II-IIA, Genuine .. 2.25 Litre, Series II-III 4 core style radiator requires top hose RNC510 and bottom hose PLE407 when fitting to Series II-IIA, ProLinePLC513 \$ 298.00 2.25 Litre, Series II-III 3 core style radiator requires top hose RNC510 and bottom hose PLE407 when fitting to Series II-IIA, ProLinePLC513A \$ 298.00 Discovery I 1994-1999 with automatic transmission, GenuineRNC062 \$ 899.00 Discovery I 3.9 Litre V8, ProLinePLC019A \$ 399.00 Plastic Fill Plug, Radiator, GenuinePLC019A \$ 5.25 Brass Fill Plug, Radiator, ProLinePLC997 \$ 3.79 PLC997 \$ Washer, For Brass or Plastic Fill Plug, GenuineRNC996 \$ 2.92 Range Rover Classic 1987-1988. Radiator, ProLinePLC020 \$ 459.00 Range Rover Classic 1993-1995, Radiator, GenuineRNC062 \$ 899.00 Plastic Fill Plug, Radiator, GenuineRNC997 \$ 5.25 Brass Fill Plug, Radiator, ProLinePLC997 \$ Washer, For Plastic Fill Plug, Genuine......RNC996 \$ Range Rover P38A Radiator Assembly, 1995-'98, Genuine......RND357 \$ 607.89 Defender 1993-1997 NAS 90/110 V8 Radiator Assembly, Genuine....RNE130 \$ 799.95 Defender Td5 w/EGR, GenuineRNH256 \$ 618.76 Defender Td5 w/EGR, ProLinePLH256 \$ 279.95

Defender 300 Tdi Radiator with intercooler, ProLinePLD500 \$ 548.00 Defender 300 Tdi Radiator, ProLinePLH255 \$ 329.00 Defender 200 Tdi Radiator, ProLinePLD496 \$ 269.00 Defender 3.5L V8 twin carb, ProLinePLL885 \$ 249.95 Discovery II 1999-2004 Radiator, ProLinePLD495 \$ 279.00 Range Rover 2002 on L322 4.4 Litre, ProLinePLI516 \$ 369.00 Radiator Assembly, 1999-'02......PLI759 \$ 299.00

Radiator Hose Kits

We recommend only using genuine hoses when it's time to replace yours. Don't settle for lower quality imitations.



3.79

2.92

Includes: Genuine top and bottom radiator hoses, manifold jacket hoses, and all necessary clamps. Range Rover Classic 1989, Radiator Hose Kit......RNK1612 \$ 149.95 Radiator Hose Kit, Range Rover Classic, 3.9L 1990-'94.....RNK1613 \$ 189.00

	÷	
Radiator Hose Kit, Range Rover Classic, 4.2L 1993-'94RNK1614	\$	189.00
Radiator Hose Kit, Range Rover Classic, 4.2L 1995RNK1617	\$	199.00
Range Rover P38A Radiator Hose Kit, up to VIN XA430701RNK1619	\$	399.00
Range Rover P38A, Radiator Hose Kit, from VIN YA430702RNK1619A	\$	529.00
Discovery 1995-'99, Radiator Hose KitRNK1616	\$	199.00
Discovery I 1995-'99, w/EVAP Loss System, Radiator Hose KitRNK1618	\$	219.00

Expansion Tanks Defender 3.9 Litre V8, 1993-95, Genuine
Defender 4.0 Litre V8, 1997, Genuine
RR Classic, 1990 on, Discovery I, Genuine RNC007 \$ 119.95 RR Classic, 1990 on, Discovery I, ProLine PLC007 \$ 38.95 Discovery II, RR P38A, Genuine RNI554 \$ 229.00 Discovery II, RR P38A, ProLine RNI554 \$ 69.95 CAP COOLANT EXPANSION TANK 15 PSI RRC, DEFENDER & DISCOVERY I, Genuine RC, DEFENDER & DISCOVERY I, Genuine RNC017 \$ 17.95
RR Classic, 1990 on, Discovery I, ProLine PLC007 \$ 38.95 Discovery II, RR P38A, Genuine RNI554 \$ 229.00 Discovery II, RR P38A, ProLine PLI554 \$ 69.95 CAP COOLANT EXPANSION TANK 15 PSI RRC, DEFENDER & DISCOVERY I, Genuine RC, DEFENDER & DISCOVERY I, Genuine RNC017 \$ 17.95
Discovery II, RR P38A, GenuineRNI554 \$ 229.00 Discovery II, RR P38A, ProLinePLI554 \$ 69.95 CAP COOLANT EXPANSION TANK 15 PSI RRC, DEFENDER & DISCOVERY I, GenuineRNC017 \$ 17.95
Discovery II, RR P38A, ProLinePLI554 \$ 69.95 CAP COOLANT EXPANSION TANK 15 PSI RRC, DEFENDER & DISCOVERY I, GenuineRNC017 \$ 17.95
CAP COOLANT EXPANSION TANK 15 PSI RRC, DEFENDER & DISCOVERY I, GenuineRNC017 \$ 17.95
CAP COOLANT EXPANSION TANK 15 PSI
CAP COOLANT EXPANSION TANK 15 PSI
PDC DEEENDED & DISCOVEDVI Proline PLC017 DI CO17 & 7 50
nnu, defeinden & dioudvent I, flotilie
CAP COOLANT RESERVOIR, P38A & DISCOVERY II, GenuineRND344 \$ 29.95
CAP COOLANT RESERVOIR, P38A & DISCOVERY II, ProLinePLD344 \$ 14.88
CAP COOLANT EXPANSION TANK DEFENDER & FREELANDERRNL074 \$ 14.95
CAP COOLANT OVERFLOW L322 RNQ647 \$ 40.45
CAP FOR OVERFLOW TANK LR3, L322, L320RNI359 \$ 10.25
CAP FOR RADIATOR OR EXPANSION TANK-15PSI, 3.9L V8RNC022 \$ 7.03
CAP COOLANT OVERFLOW BOTTLE, SERIES IIA & IIIRNC431 \$ 12.75
CAP COOLANT OVERFLOW BOTTLE, SERIES IIA & IIIPLC431 \$ 9.75

Stop Leaks Complete Cooling RNK1609 System Kits

We only recommend genuine hoses. There is a dramatic difference in quality! Includes: Genuine radiator hoses, heater hoses, expansion tank hoses, thermostat, gasket and all necessary clamps.

gusket and an neeessary elamps.	
Range Rover Classic 1987-'88, Cooling System Kit	RNK1601 \$ 209.00
Range Rover Classic 1989, Cooling System Kit	RNK1602 \$ 241.44
Range Rover Classic 1990-'94, Cooling System Kit	RNK1603 \$ 299.00
Range Rover Classic, 4.2L 1993-'94, Cooling System Kit	RNK1604 \$ 319.00
Range Rover Classic 1995, Cooling System Kit	RNK1608 \$ 289.00
Range Rover P38A, Cooling System Kit, up to VIN XA30701	RNK1610 \$ 579.00
Range Rover P38A, Cooling System Kit, from VIN YA30702	RNK1610A \$ 589.00
Discovery I, Cooling System Kit, w/A.E.L.	RNK1607 \$ 339.50
Discovery I, Cooling System Kit, w/o A.E.L.	RNK1606 \$ 389.00
Discovery II, Cooling System Kit (shown above)	RNK1609 \$ 529.00

NEW Water Pumps with Gasket

Series IIA, III 1961-1984, 2.25 litre petrol, diesel, Genuine 2.25 litre petrol, diesel, ProLine Rebuild kit for 2.25 water pumps Series IIA, III 2.25 L Petrol, ex-MoD, ProLine with gasket Defender 90/110 1993 - 2006	PLF334	\$ \$	POA 49.50
Rebuild kit for 2.25 water pumps Series IIA, III 2.25 L Petrol, ex-MoD, ProLine with gasket		\$	49 50
Series IIA, III 2.25 L Petrol, ex-MoD, ProLine with gasket	DI EE07		10.00
		\$	34.95
Defender 00/110 1002 2006	PLC348	\$	96.29
Detetluet 30/110 1333 - 2000			
1993-1995 NAS, Water Pump, Genuine	.RNC011	\$	269.95
1993-1995 NAS, Water Pump, ProLine	PLC011	\$	89.00
	RNC052	\$	359.95
1997 D90 NAS, Water Pump, ProLine	PLC052	\$	79.95
200 Tdi diesel, Water Pump, Genuine . PLC052	RNH257	\$	349.95
200 Tdi diesel, Water Pump, ProLine	PLH257	\$	89.00
300 Tdi diesel, Water Pump, Genuine	RNH258	\$	119.95
300 Tdi diesel, Water Pump, ProLine	PLH258	\$	39.95
4 Cylinder, Defender 90/110, Genuine	RNI847	\$	316.35
4 Cylinder, Defender 90/110, ProLine	PLI847	\$	149.50
4 Cylinder, Defender 2.25L w/o AC, Genuine	RNF361	\$	443.27
4 Cylinder, Defender 2.5L Non Viscous, Genuine	RNI781	\$	265.13
4 Cylinder, Defender 2.5L w/o AC, ProLine	PLI781	\$	89.32
Td5 diesel, Water Pump, Genuine	RNH360	\$	184.95
Td5 diesel, Water Pump, ProLine	PLH360	\$	69.95
Discovery I 1994-1999, Water Pump, Genuine	RNC052	\$	359.95
Discovery I 1994-1999, Water Pump, ProLine	PLC052	\$	79.95
Discovery I 200 Tdi, Water Pump	RNN036	\$	197.50
Discovery II 2000-2002, Water Pump, Genuine	RNC052	\$	359.95
Discovery II 2000-2002, Water Pump, ProLine	PLC052	\$	79.95
Range Rover Classic '87-1994, Water Pump, Genuine	RNC011	\$	269.95
Range Rover Classic '87-1994, Water Pump, ProLine		\$	89.00
Range Rover Classic '95, Water Pump, Genuine	RNC052	\$	359.95
Range Rover Classic '95, Water Pump, ProLine	PLC052	\$	79.95
Range Rover Classic V-8	PLN716	\$	123.95
Range Rover Classic 200 Tdi, Water Pump	RNN036	\$	197.50
Range Rover P38A '95-2002, Water Pump, Genuine	RNC052	\$	359.95
Range Rover P38A, '95-2002, Water Pump, ProLine	PLC052	\$	79.95
LR3, L322 from '06 on, L320, Water Pump w/Gasket, 4.4L AJ V8, Genuine	.RNI973	\$	248.95
LR3, L322 from '06 on, L320, Water Pump w/Gasket, 4.4L AJ V8, ProLine		\$	99.50
L322, Water Pump Assembly, 4.4L V8 DOHC	PLI755	\$	169.95
Water Pump V-8 Viscous, Genuine		\$	340.48
Water Pump V-8 Viscous, ProLine	PLL755	\$	159.95
Water Pump V-8 w/Salomn A.C., Genuine	RNL645	\$	242.00
Water Pump V-8 Non Visco, Genuine	RNL677	\$	242.77
Hylomar Gasket Sealer Official sealer			
used by Land Rover during assembly.			
and the second se	RNA681	\$	10.95
Supplied in 3.5 oz. tubes		*	



We took a break from shoveling snow off the roof to put together the Sightings for this issue. The number of entries demonstrate that many enthusiasts hunker down while searching out Land Rovers in advertisements, commercials, movies and online sites.

It's always helpful for veteran and novice Sighters alike to review the rules that govern when we award a Coveted Mug:

Rule #1 - All Sightings receive recognition and our appreciation, but not necessarily a mug. We reward only those Sightings that capture the unique qualities of Land Rovers and their owners, and display them in a distinctive way.

Rule #2 - If your Sighting doesn't really surprise you, it won't surprise us, either—thus, we can't award you a mug. We're delighted, but not surprised, that Land Rovers appear in British television programmes, British publications, films with British themes and shows about African safaris. You shouldn't be surprised, either, and should consider looking for other ways to get a coffee mug.

Rule #3 - At an ever-changing date before publication, we close off the Sightings; for this issue it was October 31, 2014. If we've mentioned the Sighting in an earlier issue, we might not mention it again. If you're new to the family of Land Rover enthusiasts, you may not have seen your Sighting in an earlier issue.

Rule #4 - We're not outfitting your kitchen. If you qualify, one mug per Sighting per issue.

Rule #5 - Sightings that are Land Rover references in books go to our Literary Land Rover Editor for mention, but only when space permits.

Rule #6 - Psst... Email submissions—remember, we can't send a mug by email. Send us your real name and shipping address, too. *Psst... if we can't read* your name and address because of atrocious penmanship, we can't recognize your Sighting, or send you a mug.

Rule #7 - Grudgingly, very grudgingly, the Editor admits he might have made an error. Let us know if you think you've been jobbed, but all decisions of the Editor are final.

Advertisers always love to have Land Rovers fluff up their product. **Richard Poole**, Madison, MS, found his Series 109" Dormobile used in a Buffalo Herd ad that appeared in a regional magazine. J.D. **Gamling**, Mobile, AL, spotted a clever "Prep My Ride" t-shirt for sale in the Lauren James catalogue, complete with a pink Defender 90. Lawrence Bart, Aspen, CO, **Camille Morrison**, Savannah, GA, Megan Link, Norfolk, CT, John Geier, Broomfield, CO and John Trotter, Sudbury, MA, noted that the lat-



est Sundance catalogue features a Series I, to draw attention to a lovely model. Sperry Topsiders features a Defender in their online advertising, reported **Greg Akin**, Abilene, TX. Pendleton Shirts included a red Series Rover in their recent catalogue, reported Ken **Gummerson**, Baltimore, MD. **Kevin Humphrey**, Jonesboro, AR, spotted a Defender 90 pulling a stuck Land Cruiser through the mud in the latest Ex-Officio catalogue. **Jeff Bang**, Staunton, VA, **Joshua Lombardo**, Cumming, GA, Andy Der**ousseau**, Rogers, AR, Bill Hardaway, Woodland, GA [*see Rule #6*] and John Porter, Sebastian, FL, spotted a Series Land Rover and four

toffs wearing Dubarry coats in their *Garden* and *Gun* magazine ad.

Television programs sometimes need the boost of Land Rovers to make them more appealing to viewers. Keith Shepherd, New York, NY, enjoyed seeing a Defender 110 in episodes of *Tyrant*; Gary Hatch, Lancaster, IH, spotted one in The Mysteries of Laura. Abel Villesca, Albuquerque, NM, spotted a 110 in an episode of Madam Secretary that did not take place in the UK. Kris Heikkila, Mason, NH, stated he's tried for 20 years to find a winning Sighting and succeeded with the



blue Series III in an episode of *Scorpion*. **Ryan Ziffer**, Lafayette, CO, noted that the *Fast and Loud* guys spent time rescuing a 60s Corvette, but ignored the 109" SW behind it; at least it would have been loud. **Jonathan Speed**

March, Roanoke, VA, watched a *Top Gear* episode that matched a Discovery 4 against its 4x4 competitors. He also enjoyed watching a Range Rover Evoque get some screen time on a *CarsTV* episode. Derek Leith, Frontenac, MO and Jay Geaney, Cabot, AR, noted a gun-toting soldier leaping out of a II-A in Africa in a Black Hat episode. Speaking of TV, Josh Lombardo *[see Rules #2 and #6]* and Harvey Allard, Dudley, MA, spotted a Defender on

safari on an Expedia commercial. Bradley Phipps, Medway, MA, noted an ad for Outside-Television.com that featured a Series 11-A serving as a camera platform.



Steve Andrews, Easton, MD, spotted a Series Rover at work in an article in *Modern Farmer.* Jonathan Speed March, Roanoke, VA, found Range Rovers and Defenders in an anime series called *Tokyo ESP*. Nelson Rochester, San Antonio, TX, sent in a terrific photo from 1968, of the royal couple with their Series Land Rover *[see Rule #2].* "Surf's up," noted Mark Sterrett, Watsonville, CA, as a Defender brought boards to a surfing locale in *Surfer Magazine*. Eric Wolff, Newport News, VA, spotted a Series 109" at EuroDisney, outside



of Paris. Adrian Haskaj, Fayetteville, NC, purchased a copy of African Critters at a children's book fair and enioved seeing the military Land Rovers on its pages. Charles Bell, Mobile, AL, enjoyed finding the Series III in his kid's book, Thea Stilton and the Journey to the Lions Den. Kenis Sweet, Queens-

bury, NY and Marc Waiter, Osage, IA, found Defenders on safari in an article in AAA magazine.

Tom Slaughter, Maywood, NJ, started a thread on the Defender Source forum on Rovers North Sightings mugs. Ryan Cope, Orem, UT, noted that Emily Spivak's photo book, The Wanderer, came up on Ebay's home page; the photo chosen was a Defender 130 camper conversion. Mac Surber, Westborough, MA, spotted a Defender 90 in a special offered on

SAVINGS FOR HIM SAVINGS FOR HER CONNECT WITH ORVIS

ORVIS

BOD3N -UP TO \$45 OFF + FREE SHIPPING & RETURNS

the SteepAndCheap app/website. We usually don't receive political satire Sightings, but Patrick McGrew, Albuquerque, NM, enjoyed a Palestinian spoof of ISIS; how nice to see a

Land Rover in a newspaper cartoon. Alden Strealy, Lake Oswego, OR, noted one in "Gazelles" in an issue of The Oregonian. The Vermontbased band Phish used a Series Land Rover in their promotional posters for a Labor Day festival in Colorado, reported Bill Schimikowski, Westboro, MA.

These companies have used Land Rovers in sequential catalogues and/or online, but we want to give credit to Sighters for reporting them to us. Boden USA returns



Gus Davion, Short Hills, NJ and Bob Rubery, North Tustin, CA, spotted a late Series II-A in the Field Outfitters catalogue. Gus Davino,

Short Hills, NJ, spotted a 109" in the Bloomingdale's catalogue. Eddie Bauer continues its use of Land Rovers in a recent catalogue, noted Dave Morrison, Rockaway, NJ. Warwick Hansell, Salt Lake City, UT, and Spencer Norcross, Arlington, VA, reminded us of the Land Rovers in the Orvis catalogue. Woolrich continues its use of Land Rover imagery on their website, reported Jim Ksionzyk [See Rule #6]. Frank Twarog, Hinesburg, VT, spotted the Rover again in the Rohan catalogue.

For sightings rules & submissions, visit www.roversnorth.com/sightings

ORVIS

SAVE ON OUR BEST-SELLING DOWN VEST

SHOP NOW

with

a Series III in their

noted John Kwas-

Fall catalogue,



We've mentioned these in previous issues, but we want to give a shout out to Paul Kennington, La Grande, OR, for spotting the Defender 110 in the Hewlett Packard tablet ad. Ken Gummerson, Baltimore, MD, reminded us of the Land Rover appearances in the Sundance catalogue. Ron Dade, Washington, DC and, Savannah, GA, reminded us of the Land Rover in the Kevins catalogue.

Thea Stilton JOURNE

Geronimo Stilton

Winners:

Bradley Phipps Medway, MA

Andrew Derousseau Rogers, AR

Abel Villesca Albuquerque, NM

Gary Hatch Lancaster, OH

John Geier Broomfield, CO

Joshua Lombardo Cumming, GA

Mac Surber Westborough, MA

Kris Heikkila Mason, NH

John Porter Sebastian, FL

Ken Gummerson Baltimore, MD

Dr. Jeff Bang Staunton, VA

Bill Schimikowski Westhoro, MA

Kevin Humphrey Jonesboro, AR

Mark Sterrett Watsonville, CA

COVETED MUG

ROVERS

Meg Link Norfolk, CT

Camille Morrison Savannah, GA

John Trotter Sudbury, MA

Greg Akin Abilene, TX

Keith Shepherd New York, NY

Lawrence Bart Aspen, CO

Steve Andrews Easton, MD

James Gramling Mobile, AL

Richard Poole Madison, MS













Raised Air Intakes

Series IIA, III, Defender 90/110 NA, Round Metal Tubed......RNA2002 \$ 369.00 Defender NAS Round Metal TubedRNA1002 \$ 489.00 Defender 200Tdi, Round Metal TubedRNA1102 \$ 379.00 Defender 300 Tdi, Td5, Round ABS Tubed......RNA2002TDI \$ 369.00 Defender 300 Tdi, Td5, Flexlit ABS AngularRNA2013 309.00 \$ Discovery I, Round Metal TubedRNA1003 \$ 399.00 Discovery II, Round Metal TubedRNA1013 \$ 498.00 Range Rover Classic, Round Metal Tubed......RNA1115 \$ 398.95 LR3, Flexlit ABS AngularRNI473 \$ 799.95



RALLYE TEAM RNA1002

Hi-liff

Jack Adapter

For use with Hi-Lift Jacks only. Fits into receptacles located on Defender chassis, rock sliders & winch bumpers offered by Rovers North. PLA908HL \$ 68.50

Kinetic Recovery Rope Significantly amplifies the recovery power of

KRR001 \$ 109.90

your Land Rover. Far superior to recovery

straps wthout the associated shock. Requires securely

fastened recovery hitches for safe use. Kinetic Rope 24mm diameter x 8m, 12,030kg (26,500lb) military rating.

Hi-Lift Jack Cover Black Neoprene. NJC \$ 24.00


Synthetic Fiber Winch Line

Superior to 3/8" steel winch cable, this 12strand synthetic Dynaline winch line by Marlow is 70% stronger and 8 times lighter than steel. Fitted with drum fixing point and spliced tubular thimble. 9mm x 125', Graphite color. **RNR2021 \$ 329.00**

> Lift-Mate Lift directly from the wheel LM100 \$ 37.95







Hi-Lift Off-Road Kit The perfect for off-road enthusiasts.

Includes:



1319 VT Route 128 Westford, Vermont 05494-9601, USA Sales and Tech Support: 802.879.0032 **roversnorth.com**

LAND ROVER GENUINE PARTS.

TRUE QUALITY COMES FROM WITHIN.





ROVERS NORTH INC. 1319 VT Route 128, Westford, Vermont 05494 USA Phone 1 802 879-0032 www.roversnorth.com Fax 1 802 879-9152 Family owned by enthusiasts since 1979.